

800.861.6400 <u>www.myunion.edu</u>

School Performance Fact Sheet

CALENDAR YEARS 2021 and 2020

Credential/Program Level:	Alcohol & Drug Abuse Counseling Certificate
Degree:	Certificate
Major:	Alcohol & Drug Abuse Counseling
CIP Code:	51.1501
Credits Required:	18
Program Length:	48 Weeks

1. On-Time Completion Rates (Graduation Rates): Includes data for the two calendar years prior to reporting.

Calendar Year	Number of Students Who Began Program	Students Available for Graduation	Number of On-Time Graduates	On-Time Completion Rate
2021	0	0	0	0%
2020	0	0	0	0%

(Student Initial/Date)_____/__

Initial only after you have had sufficient time

to read and understand the information.

2. Job Placement Rates (Includes data for the two calendar years prior to reporting)

Calendar Year	Number of Students Who Began Program	Number of Graduates	Graduates Available for Employment	Graduates Employed in the Field	Placement Rate % Employed in the Field
2021	0	0	0	0	0
2020	0	0	0	0	0

You may obtain from the institution a list of the employment positions determined to be in the field for which a Student received education and training. Please ask your enrollment representative for this information.

(Student Initial/Date)

Initial only after you have had sufficient time to read and understand the information.

3. <u>Gainfully Employed Categories (Includes data for the two calendar years prior to reporting)</u> Part-Time vs. Full-Time Employment

Calendar Year	Graduates Employed in the Field 20-29 Hours Per Week	Graduates Employed in the Field at Least 30 Hours Per Week	Total Graduates Employed in the Field
2021	0	0	0
2020	0	0	0

(Student Initial/Date)____

Initial only after you have had sufficient time to read and understand the information.



4. Single Position vs. Concurrent Aggregated Position

Calendar Year	Graduates Employed in the Field in a Single Position	Graduates Employed in the Field in Concurrent Aggregated Positions	Total Graduates Employed in the Field
2021	0	0	0
2020	0	0	0

(Student Initial/Date)_____/____

Initial only after you have had sufficient time to read and understand the information.

5. Self-Employed/Freelance Positions

Calendar Year	Graduates Employed who are Self- Employed or Working Freelance	Total Graduates Employed in the Field
2021	0	0
2020	0	0

(Student Initial/Date)_____/____

Initial only after you have had sufficient time to read and understand the information.

6. Institutional Employment

Calendar Year	Graduates Employed in the field who are Employed by the Institution, an Employer Owned by the Institution, or an Employer who Shares Ownership with the Institution.	Total Graduates Employed in the Field
2021	0	0
2020	0	0

(Student Initial/Date)_____/____

Initial only after you have had sufficient time to read and understand the information.

7. License Examination Passage Rates (includes data for the two calendar years prior to reporting)



800.861.6400 <u>www.myunion.edu</u>

School Performance Fact Sheet

CALENDAR YEARS 2021 and 2020

** Not applicable. UI&U does not offer any programs that prepare for state registration or licensing exams. **

First Available Exam Date	Date Exam Results Announced	Total Graduates Employed in the Field	Number of Graduates in Calendar Year	Number of Graduates Taking Exam	Number Who Passed Exam	Number Who Failed Exam	Passage Rate
NA	NA	NA	NA	NA	NA	NA	NA

(Student Initial/Date) / Initial only after you have had sufficient time to read and understand the information.

8. <u>Salary and Wage Information (Includes data for the two calendar years prior to reporting)</u> Annual Salary and Wages Reported for Graduates Employed in the Field

Calendar Year	Graduates Available for Employment	Graduates Employed in the Field	\$15,000.0 0 - \$20,000.0 0	0 -	\$25,0001.0 0 - \$30,000.00	0 -	No Salary Information Reported
2021	0	0	0	0	0	0	0
2020	0	0	0	0	0	0	0

A list of sources used to substantiate salary disclosures is available from the School. Please ask your enrollment representative for this information.

(Student Initial/Date)/_	
Initial only after you have had suffic	cient time
to read and understand the info	ormation.

9. <u>Cost of Educational Program</u>: Estimated Total charges for the program for students completing ontime in **2021 and 2020 = \$10,344.00**. Additional charges may be incurred if the program is not completed on-time.

> (Student Initial/Date)____/___ Initial only after you have had sufficient time to read and understand the information.

10. Federal Student Loan Debt



800.861.6400 <u>www.myunion.edu</u>

School Performance Fact Sheet CALENDAR YEARS 2021 and 2020

Calendar Year	Most recent three year cohort default rate, as reported by the United States Department of Education. ⁽¹⁾	The percentage of enrolled students in Fall 2021 & Fall 2020 receiving federal student loans to pay for this program. ⁽²⁾	The average amount of federal student loan debt of 2021 & 2020 graduates who took out federal student loans at this institution. ⁽²⁾	The percentage of graduates in 2021 & 2020 who took out federal student loans to pay for this program. (2)
2021	1.4% (FY2019)	0%	\$11,745 (2021) All Undergraduate	0%
2020	1.4% (FY2019)	0%	\$10,332 (2020) All Undergraduate	0%

- (1) The percentage of students who defaulted on their federal student loans is called the Cohort Default Rate (CDR). It shows the percentage of this school's students who were more than 270 days (9 months) behind on their federal student loans within three years of when the first payment was due. This is the most recent CDR reported by the U.S. Department of Education.
- (2) Calculation and data are derived from NCES-IPEDS as reported in the Student Financial Aid Component in the Fall 2020 and Fall 2021 collections, Group 1 (All Undergraduates).

(Student Initial/Date)____/____ Initial only after you have had sufficient time

to read and understand the information.

This fact sheet is filed with the Bureau for Private Postsecondary Education. Regardless of any information you may have relating to completion rates, placement rates, starting salaries, or license exam passage rates, this fact sheet contains the information as calculated pursuant to state law.

Any questions a student may have regarding this fact sheet that have not been satisfactorily answered by the institution may be directed to the Bureau for Private Postsecondary Education at 1747 N. Market Blvd, Suite 225, Sacramento, CA 95834, <u>www.bppe.ca.gov</u>., toll-free telephone number 888-370-7589 or by fax (916) 263-1897.

STUDENT NAME - PRINT

STUDENT e-SIGNATURE

DATE

SCHOOL OFFICIAL e-SIGNATURE

DATE



Definitions

- "Number of Students Who Began the Program" means the number of students who began a program who were scheduled to complete the program within 100% of the published program length within the reporting calendar year and excludes all students who cancelled during the cancellation period.
- "Students Available for Graduation" is the number of students who began the program minus the number of students who have died, been incarcerated, or been called to active military duty.
- "Number of On-time Graduates" is the number of students who completed the program within 100% of the published program length within the reporting calendar year.
- "On-time Completion Rate" is the number of on-time graduates divided by the number of students available for graduation.
- "150% Graduates" is the number of students who completed the program within 150% of the program length (includes on-time graduates).
- "150% Completion Rate" is the number of students who completed the program in the reported calendar year within 150% of the published program length, including on-time graduates, divided by the number of students available for graduation.
- "Graduates Available for Employment" means the number of graduates minus the number of graduates unavailable for employment.
- "Graduates Unavailable for Employment" means the graduates who, after graduation, die, become incarcerated, are called to active military duty, are international students that leave the United States or do not have a visa allowing employment in the United States, or are continuing their education in an accredited or bureau-approved postsecondary institution.
- "Graduates Employed in the Field" means graduates who beginning within six months after a student completes the applicable educational program are gainfully employed, whose employment has been reported, and for whom the institution has documented verification of employment. For occupations for which the state requires passing an examination, the six months period begins after the



announcement of the examination results for the first examination available after a student completes an applicable educational program.

- "Placement Rate Employed in the Field" is calculated by dividing the number of graduates gainfully employed in the field by the number of graduates available for employment.
- "Number of Graduates Taking Exam" is the number of graduates who took the first available exam in the reported calendar year.
- "First Available Exam Date" is the date for the first available exam after a student completed a program.
- "Passage Rate" is calculated by dividing the number of graduates who passed the exam by the number of graduates who took the reported licensing exam.
- "Number Who Passed First Available Exam" is the number of graduates who took and passed the first available licensing exam after completing the program.
- "Salary" is as reported by graduate or graduate's employer.
- "No Salary Information Reported" is the number of graduates for whom, after making reasonable attempts, the school was not able to obtain salary information.



SEPARATE STATEMENT: STUDENT'S RIGHT TO WITHDRAW/CANCEL

Withdrawal and Tuition Refund Policy - A withdrawal is considered to be a complete withdrawal from the university. The date of withdrawal is the earlier of:

- The date the student notifies the university; or
- The ending date of the previous term if the student fails to register for a new term/session; or
- The date the student specifies as the date of withdrawal if this date is after the date of notification.

The withdrawal can be written or verbal and sent directly to either the student's program office or communicated directly to the Registrar's Office. When a student withdraws from the university prior to the end of a term/session all incomplete courses for which the student is currently registered at the time of withdrawal will be recorded as W (withdrawn) on the student's transcript. If the withdrawal is effective at the end of the term/session, the grade as supplied by the evaluating faculty for each course will be posted to the student's transcript. A student who fails to notify Union Institute & University of withdrawal from the program is financially responsible for all tuition and fees charged for the complete term/session. Tuition is not prorated for coursework with earned academic credit. Refunds are determined by the effective date of a withdrawal. Tuition is adjusted when students withdraw completely from the program. The amount of the refund, if applicable, will be determined by the effective date of the withdrawal per the Schedule of Refunds. To view the appropriate refund and registration policies see this web page: https://myunion.edu/current-students/financial-resources/



800.861.6400 <u>www.myunion.edu</u>

School Performance Fact Sheet

CALENDAR YEARS 2021 and 2020

Credential/Program Level:	Bachelor of Science with a major in Business Management
Degree:	Bachelor of Science
Major:	Business Management
CIP Code:	52.0201
Credits Required:	120
Program Length:	160 Weeks

1. On-Time Completion Rates (Graduation Rates): Includes data for the two calendar years prior to reporting.

Calendar Year	Number of Students Who Began Program	Students Available for Graduation	Number of On-Time Graduates	On-Time Completion Rate
2021	1	1	0	0%
2020	0	0	0	0%

(Student Initial/Date)_____/__

Initial only after you have had sufficient time

to read and understand the information.

2. Job Placement Rates (Includes data for the two calendar years prior to reporting)

Calendar Year	Number of Students Who Began Program	Number of Graduates	Graduates Available for Employment	Graduates Employed in the Field	Placement Rate % Employed in the Field
2021	1	0	0	0	0
2020	0	0	0	0	0

You may obtain from the institution a list of the employment positions determined to be in the field for which a Student received education and training. Please ask your enrollment representative for this information.

(Student Initial/Date)

Initial only after you have had sufficient time to read and understand the information.

3. <u>Gainfully Employed Categories (Includes data for the two calendar years prior to reporting)</u> Part-Time vs. Full-Time Employment

Calendar Year	Graduates Employed in the Field 20-29 Hours Per Week	Graduates Employed in the Field at Least 30 Hours Per Week	Total Graduates Employed in the Field
2021	0	0	0
2020	0	0	0

(Student Initial/Date)____

Initial only after you have had sufficient time to read and understand the information.



4. Single Position vs. Concurrent Aggregated Position

Calendar Year	Graduates Employed in the Field in a Single Position	Graduates Employed in the Field in Concurrent Aggregated Positions	Total Graduates Employed in the Field
2021	0	0	0
2020	0	0	0

(Student Initial/Date)_____/____

Initial only after you have had sufficient time to read and understand the information.

5. Self-Employed/Freelance Positions

Calendar Year	Graduates Employed who are Self- Employed or Working Freelance	Total Graduates Employed in the Field
2021	0	0
2020	0	0

(Student Initial/Date)_____/____

Initial only after you have had sufficient time to read and understand the information.

6. Institutional Employment

Calendar Year	Graduates Employed in the field who are Employed by the Institution, an Employer Owned by the Institution, or an Employer who Shares Ownership with the Institution.	Total Graduates Employed in the Field
2021	0	0
2020	0	0

(Student Initial/Date)_____/____

Initial only after you have had sufficient time to read and understand the information.

7. License Examination Passage Rates (includes data for the two calendar years prior to reporting)



800.861.6400 <u>www.myunion.edu</u>

School Performance Fact Sheet

CALENDAR YEARS 2021 and 2020

** Not applicable. UI&U does not offer any programs that prepare for state registration or licensing exams. **

First Available Exam Date	Date Exam Results Announced	Total Graduates Employed in the Field	Number of Graduates in Calendar Year	Number of Graduates Taking Exam	Number Who Passed Exam	Number Who Failed Exam	Passage Rate
NA	NA	NA	NA	NA	NA	NA	NA

(Student Initial/Date) / Initial only after you have had sufficient time to read and understand the information.

8. <u>Salary and Wage Information (Includes data for the two calendar years prior to reporting)</u> Annual Salary and Wages Reported for Graduates Employed in the Field

Calendar Year	Graduates Available for Employment	Graduates Employed in the Field	\$15,000.0 0 - \$20,000.0 0	\$20,0001.0 0 - \$25,000.00	\$25,0001.0 0 - \$30,000.00	\$30,0001.0 0 - \$35,000.00	No Salary Information Reported
2021	0	0	0	0	0	0	0
2020	0	0	0	0	0	0	0

A list of sources used to substantiate salary disclosures is available from the School. Please ask your enrollment representative for this information.

(Student Initial/Date)/_	
Initial only after you have had suffic	cient time
to read and understand the info	ormation.

9. <u>Cost of Educational Program</u>: Estimated Total charges for the program for students completing ontime in **2021 and 2020 = \$72,200.00.** Additional charges may be incurred if the program is not completed on-time.

> (Student Initial/Date)____/___ Initial only after you have had sufficient time to read and understand the information.

10. Federal Student Loan Debt



800.861.6400 <u>www.myunion.edu</u>

School Performance Fact Sheet

CALENDAR	YEARS 2021	and 2020

Calendar Year	Most recent three year cohort default rate, as reported by the United States Department of Education. ⁽¹⁾	The percentage of enrolled students in Fall 2021 & Fall 2020 receiving federal student loans to pay for this program. ⁽²⁾	The average amount of federal student loan debt of 2021 & 2020 graduates who took out federal student loans at this institution. ⁽²⁾	The percentage of graduates in 2021 & 2020 who took out federal student loans to pay for this program. (2)
2021	1.4% (FY2019)	100%	\$11,745 (2021) All Undergraduate	0%
2020	1.4% (FY2019)	0%	\$10,332 (2020) All Undergraduate	0%

- (1) The percentage of students who defaulted on their federal student loans is called the Cohort Default Rate (CDR). It shows the percentage of this school's students who were more than 270 days (9 months) behind on their federal student loans within three years of when the first payment was due. This is the most recent CDR reported by the U.S. Department of Education.
- (2) Calculation and data are derived from NCES-IPEDS as reported in the Student Financial Aid Component in the Fall 2020 and Fall 2021 collections, Group 1 (All Undergraduates).

(Student Initial/Date)____/___ Initial only after you have had sufficient time

to read and understand the information.

This fact sheet is filed with the Bureau for Private Postsecondary Education. Regardless of any information you may have relating to completion rates, placement rates, starting salaries, or license exam passage rates, this fact sheet contains the information as calculated pursuant to state law.

Any questions a student may have regarding this fact sheet that have not been satisfactorily answered by the institution may be directed to the Bureau for Private Postsecondary Education at 1747 N. Market Blvd, Suite 225, Sacramento, CA 95834, <u>www.bppe.ca.gov</u>., toll-free telephone number 888-370-7589 or by fax (916) 263-1897.

STUDENT NAME - PRINT

STUDENT e-SIGNATURE

DATE

SCHOOL OFFICIAL e-SIGNATURE

DATE



Definitions

- "Number of Students Who Began the Program" means the number of students who began a program who were scheduled to complete the program within 100% of the published program length within the reporting calendar year and excludes all students who cancelled during the cancellation period.
- "Students Available for Graduation" is the number of students who began the program minus the number of students who have died, been incarcerated, or been called to active military duty.
- "Number of On-time Graduates" is the number of students who completed the program within 100% of the published program length within the reporting calendar year.
- "On-time Completion Rate" is the number of on-time graduates divided by the number of students available for graduation.
- "150% Graduates" is the number of students who completed the program within 150% of the program length (includes on-time graduates).
- "150% Completion Rate" is the number of students who completed the program in the reported calendar year within 150% of the published program length, including on-time graduates, divided by the number of students available for graduation.
- "Graduates Available for Employment" means the number of graduates minus the number of graduates unavailable for employment.
- "Graduates Unavailable for Employment" means the graduates who, after graduation, die, become incarcerated, are called to active military duty, are international students that leave the United States or do not have a visa allowing employment in the United States, or are continuing their education in an accredited or bureau-approved postsecondary institution.
- "Graduates Employed in the Field" means graduates who beginning within six months after a student completes the applicable educational program are gainfully employed, whose employment has been reported, and for whom the institution has documented verification of employment. For occupations for which the state requires passing an examination, the six months period begins after the



announcement of the examination results for the first examination available after a student completes an applicable educational program.

- "Placement Rate Employed in the Field" is calculated by dividing the number of graduates gainfully employed in the field by the number of graduates available for employment.
- "Number of Graduates Taking Exam" is the number of graduates who took the first available exam in the reported calendar year.
- "First Available Exam Date" is the date for the first available exam after a student completed a program.
- "Passage Rate" is calculated by dividing the number of graduates who passed the exam by the number of graduates who took the reported licensing exam.
- "Number Who Passed First Available Exam" is the number of graduates who took and passed the first available licensing exam after completing the program.
- "Salary" is as reported by graduate or graduate's employer.
- "No Salary Information Reported" is the number of graduates for whom, after making reasonable attempts, the school was not able to obtain salary information.



SEPARATE STATEMENT: STUDENT'S RIGHT TO WITHDRAW/CANCEL

Withdrawal and Tuition Refund Policy - A withdrawal is considered to be a complete withdrawal from the university. The date of withdrawal is the earlier of:

- The date the student notifies the university; or
- The ending date of the previous term if the student fails to register for a new term/session; or
- The date the student specifies as the date of withdrawal if this date is after the date of notification.

The withdrawal can be written or verbal and sent directly to either the student's program office or communicated directly to the Registrar's Office. When a student withdraws from the university prior to the end of a term/session all incomplete courses for which the student is currently registered at the time of withdrawal will be recorded as W (withdrawn) on the student's transcript. If the withdrawal is effective at the end of the term/session, the grade as supplied by the evaluating faculty for each course will be posted to the student's transcript. A student who fails to notify Union Institute & University of withdrawal from the program is financially responsible for all tuition and fees charged for the complete term/session. Tuition is not prorated for coursework with earned academic credit. Refunds are determined by the effective date of a withdrawal. Tuition is adjusted when students withdraw completely from the program. The amount of the refund, if applicable, will be determined by the effective date of the withdrawal per the Schedule of Refunds. To view the appropriate refund and registration policies see this web page: https://myunion.edu/current-students/financial-resources/



800.861.6400 www.myunion.edu

School Performance Fact Sheet CALENDAR YEARS 2020 and 2021

Credential/Program Level:	Graduate Certificate in Cannabis Studies
Degree:	Certificate
Major:	Cannabis Studies
CIP Code:	01.0103
Credits Required:	12
Program Length:	32 Weeks

NEW PROGRAM: This program is new. Therefore, the number of students who graduate, the number of students who are placed, or the starting salary you can earn after finishing the educational program are unknown at this time. Information regarding general salary and placement statistics may be available from government sources or from the institution, but is not equivalent to actual performance data. CEC 94910(e), 5 CCR 74112(b)

The date the program began:	The estimated date of availability for two full years of data:
8/31/2020	4/12/2023

Student's Initial's: _____ Date: _____

Initial only after you have had sufficient time to read and understand the information

1. On-Time Completion Rates (Graduation Rates): Includes data for the two calendar years prior to reporting.

Calendar Year	Number of Students Who Began Program	Students Available for Graduation	Number of On-Time Graduates	On-Time Completion Rate
2021	0	0	0	0%
2020	0	0	0	0%

(Student Initial/Date)_____/

Initial only after you have had sufficient time

to read and understand the information.

2. Job Placement Rates (Includes data for the two calendar years prior to reporting)

Calendar Year	Number of Students Who Began Program	Number of Graduates	Graduates Available for Employment	Graduates Employed in the Field	Placement Rate % Employed in the Field
2021	0	0	0	0	0
2020	0	0	0	0	0

You may obtain from the institution a list of the employment positions determined to be in the field for which a Student received education and training. Please ask your enrollment representative for this information.

(Student Initial/Date)_____/_____

Initial only after you have had sufficient time

to read and understand the information.

3. <u>Gainfully Employed Categories (Includes data for the two calendar years prior to reporting)</u> Part-Time vs. Full-Time Employment

Calendar Year	Graduates Employed in the Field 20-29 Hours Per Week	Graduates Employed in the Field at Least 30 Hours Per Week	Total Graduates Employed in the Field
2021	0	0	0
2020	0	0	0

(Student Initial/Date)_____/_

Initial only after you have had sufficient time to read and understand the information.

Revision Date: May 1, 2019 Certificate - CANS

4. Single Position vs. Concurrent Aggregated Position

Calendar Year	Graduates Employed in the Field in a Single Position	Graduates Employed in the Field in Concurrent Aggregated Positions	Total Graduates Employed in the Field
2021	0	0	0
2020	0	0	0

(Student Initial/Date)____/

Initial only after you have had sufficient time to read and understand the information.

5. Self-Employed/Freelance Positions

Calendar Year	Calendar Year Graduates Employed who are Self- Employed or Working Freelance Total Graduates	
2021	0	0
2020	0	0

(Student Initial/Date)_____/____

Initial only after you have had sufficient time to read and understand the information.

6. Institutional Employment

Calendar Year	Graduates Employed in the field who are Employed by the Institution, an Employer Owned by the Institution, or an Employer who Shares Ownership with the Institution.	Total Graduates Employed in the Field
2021	0	0
2020	0	0

(Student Initial/Date)____/___ Initial only after you have had sufficient time

to read and understand the information.

7. License Examination Passage Rates (includes data for the two calendar years prior to reporting)

** Not applicable. UI&U does not offer any programs that prepare for state registration or licensing exams. **

First Available Exam Date	Date Exam Results Announced	Total Graduates Employed in the Field	Number of Graduates in Calendar Year	Number of Graduates Taking Exam	Number Who Passed Exam	Number Who Failed Exam	Passage Rate
NA	NA	NA	NA	NA	NA	NA	NA

Revision Date: May 1, 2019 *Certificate - CANS*

8. <u>Salary and Wage Information (Includes data for the two calendar years prior to reporting)</u> Annual Salary and Wages Reported for Graduates Employed in the Field

Calendar Year	Graduates Available for Employment	Graduates Employed in the Field	\$15,000.00 - \$20,000.00	\$20,0001.0 0 - \$25,000.00	\$25,0001.0 0 - \$30,000.00	\$30,0001.0 0 - \$35,000.00	No Salary Information Reported
2021	0	0	0	0	0	0	0
2020	0	0	0	0	0	0	0

A list of sources used to substantiate salary disclosures is available from the School. Please ask your enrollment representative for this information.

(Student Initial/Date) / / Initial only after you have had sufficient time to read and understand the information.

9. <u>Cost of Educational Program</u>: Estimated Total charges for the program for students completing ontime in **2021 and 2020 = .** Additional charges may be incurred if the program is not completed on-time.

> (Student Initial/Date)____/____ Initial only after you have had sufficient time to read and understand the information.

10. Federal Student Loan Debt

Calendar Year	Most recent three year cohort default rate, as reported by the United States Department of Education. ⁽¹⁾	The percentage of enrolled students in Fall 2021 & Fall 2020 receiving federal student loans to pay for this program. ⁽²⁾	The average amount of federal student loan debt of 2021 & 2020 graduates who took out federal student loans at this institution. ⁽²⁾	The percentage of graduates in 2021 & 2020 who took out federal student loans to pay for this program. (2)
2021	1.4% (FY2019)	0% Undergraduate		0%
2020	1.4% (FY2019)	0%	\$10,332 (2020) All Undergraduate	0%

- (1) The percentage of students who defaulted on their federal student loans is called the Cohort Default Rate (CDR). It shows the percentage of this school's students who were more than 270 days (9 months) behind on their federal student loans within three years of when the first payment was due. This is the most recent CDR reported by the U.S. Department of Education.
- (2) Calculation and data are derived from NCES-IPEDS as reported in the Student Financial Aid Component in the Fall 2020 and Fall 2021 collections, Group 1 (All Undergraduates).

to read and understand the information

This fact sheet is filed with the Bureau for Private Postsecondary Education. Regardless of any information you may have relating to completion rates, placement rates, starting salaries, or license exam passage rates, this fact sheet contains the information as calculated pursuant to state law.

Revision Date: May 1, 2019 Certificate - CANS Any questions a student may have regarding this fact sheet that have not been satisfactorily answered by the institution may be directed to the Bureau for Private Postsecondary Education at 1747 N. Market Blvd, Suite 225, Sacramento, CA 95834, <u>www.bppe.ca.gov</u>., toll-free telephone number 888-370-7589 or by fax (916) 263-1897.

STUDENT NAME - PRINT

STUDENT e-SIGNATURE

DATE

SCHOOL OFFICIAL e-SIGNATURE

DATE

Definitions

- "Number of Students Who Began the Program" means the number of students who began a program who were scheduled to complete the program within 100% of the published program length within the reporting calendar year and excludes all students who cancelled during the cancellation period.
- "Students Available for Graduation" is the number of students who began the program minus the number of students who have died, been incarcerated, or been called to active military duty.
- "Number of On-time Graduates" is the number of students who completed the program within 100% of the published program length within the reporting calendar year.
- "On-time Completion Rate" is the number of on-time graduates divided by the number of students available for graduation.
- "150% Graduates" is the number of students who completed the program within 150% of the program length (includes on-time graduates).
- "150% Completion Rate" is the number of students who completed the program in the reported calendar year within 150% of the published program length, including on-time graduates, divided by the number of students available for graduation.
- "Graduates Available for Employment" means the number of graduates minus the number of graduates unavailable for employment.
- "Graduates Unavailable for Employment" means the graduates who, after graduation, die, become incarcerated, are called to active military duty, are international students that leave the United States or do not have a visa allowing employment in the United States, or are continuing their education in an accredited or bureau-approved postsecondary institution.
- "Graduates Employed in the Field" means graduates who beginning within six months after a student completes the applicable educational program are gainfully employed, whose employment has been reported, and for whom the institution has documented verification of employment. For occupations for which the state requires passing an examination, the six months period begins after the announcement of the examination results for the first examination available after a student completes an applicable educational program.
- "Placement Rate Employed in the Field" is calculated by dividing the number of graduates gainfully employed in the field by the number of graduates available for employment.

- "Number of Graduates Taking Exam" is the number of graduates who took the first available exam in the reported calendar year.
- "First Available Exam Date" is the date for the first available exam after a student completed a program.
- "Passage Rate" is calculated by dividing the number of graduates who passed the exam by the number of graduates who took the reported licensing exam.
- "Number Who Passed First Available Exam" is the number of graduates who took and passed the first available licensing exam after completing the program.
- "Salary" is as reported by graduate or graduate's employer.
- "No Salary Information Reported" is the number of graduates for whom, after making reasonable attempts, the school was not able to obtain salary information.

SEPARATE STATEMENT: STUDENT'S RIGHT TO WITHDRAW/CANCEL

Withdrawal and Tuition Refund Policy - A withdrawal is considered to be a complete withdrawal from the university. The date of withdrawal is the earlier of:

- The date the student notifies the university; or
- The ending date of the previous term if the student fails to register for a new term/session; or

• The date the student specifies as the date of withdrawal if this date is after the date of notification. The withdrawal can be written or verbal and sent directly to either the student's program office or communicated directly to the Registrar's Office. When a student withdraws from the university prior to the end of a term/session all incomplete courses for which the student is currently registered at the time of withdrawal will be recorded as W (withdrawn) on the student's transcript. If the withdrawal is effective at the end of the term/session, the grade as supplied by the evaluating faculty for each course will be posted to the student's transcript. A student who fails to notify Union Institute & University of withdrawal from the program is financially responsible for all tuition and fees charged for the complete term/session. Tuition is not prorated for coursework with earned academic credit. Refunds are determined by the effective date of a withdrawal. Tuition is adjusted when students withdraw completely from the program. The amount of the refund, if applicable, will be determined by the effective date of the withdrawal per the Schedule of Refunds. To view the appropriate refund and registration policies see this web page: <u>https://myunion.edu/current-</u> students/financial-resources/

Student Signature

Employee Signature:



800.861.6400 www.myunion.edu

School Performance Fact Sheet CALENDAR YEARS 2020 and 2021

Credential/Program Level:	Graduate Certificate in Creativity Studies
Degree:	Certificate
Major:	Creativity Studies
CIP Code:	05.0209
Credits Required:	18
Program Length:	32 Weeks

NEW PROGRAM: This program is new. Therefore, the number of students who graduate, the number of students who are placed, or the starting salary you can earn after finishing the educational program are unknown at this time. Information regarding general salary and placement statistics may be available from government sources or from the institution, but is not equivalent to actual performance data. CEC 94910(e), 5 CCR 74112(b)

The date the program began:	The estimated date of availability for two full years of data:
9/3/2019	4/14/2022

Student's Initial's: _____ Date: _____

Initial only after you have had sufficient time to read and understand the information

1. On-Time Completion Rates (Graduation Rates): Includes data for the two calendar years prior to reporting.

Calendar Year	Number of Students Who Began Program	Students Available for Graduation	Number of On-Time Graduates	On-Time Completion Rate
2021	0	0	0	0%
2020	0	0	0	0%

(Student Initial/Date)_____/____

Initial only after you have had sufficient time

to read and understand the information.

2. Job Placement Rates (Includes data for the two calendar years prior to reporting)

Calendar Year	Number of Students Who Began Program	Number of Graduates	Graduates Available for Employment	Graduates Employed in the Field	Placement Rate % Employed in the Field
2021	0	0	0	0	0
2020	0	0	0	0	0

You may obtain from the institution a list of the employment positions determined to be in the field for which a Student received education and training. Please ask your enrollment representative for this information.

(Student Initial/Date)_____/____

Initial only after you have had sufficient time

to read and understand the information.

3. <u>Gainfully Employed Categories (Includes data for the two calendar years prior to reporting)</u> Part-Time vs. Full-Time Employment

Calendar Year	Graduates Employed in the Field 20-29 Hours Per Week	Graduates Employed in the Field at Least 30 Hours Per Week	Total Graduates Employed in the Field
2021	0	0	0
2020	0	0	0

(Student Initial/Date)_____/_

Initial only after you have had sufficient time

to read and understand the information.

4. Single Position vs. Concurrent Aggregated Position

Calendar Year	Graduates Employed in the Field in a Single Position	Graduates Employed in the Field in Concurrent Aggregated Positions	Total Graduates Employed in the Field
2021	0	0	0
2020	0	0	0

(Student Initial/Date)____/___

Initial only after you have had sufficient time to read and understand the information.

5. Self-Employed/Freelance Positions

Calendar Year	Graduates Employed who are Self- Employed or Working Freelance	Total Graduates Employed in the Field
2021	0	0
2020	0	0

(Student Initial/Date)_____/____

Initial only after you have had sufficient time to read and understand the information.

6. Institutional Employment

Calendar Year	Graduates Employed in the field who are Employed by the Institution, an Employer Owned by the Institution, or an Employer who Shares Ownership with the Institution.	Total Graduates Employed in the Field
2021	0	0
2020	0	0

(Student Initial/Date)____/___ Initial only after you have had sufficient time

to read and understand the information.

7. License Examination Passage Rates (includes data for the two calendar years prior to reporting)

** Not applicable. UI&U does not offer any programs that prepare for state registration or licensing exams. **

First Available Exam Date	Date Exam Results Announced	Total Graduates Employed in the Field	Number of Graduates in Calendar Year	Number of Graduates Taking Exam	Number Who Passed Exam	Number Who Failed Exam	Passage Rate
NA	NA	NA	NA	NA	NA	NA	NA

(Student Initial/Date)____/___ Initial only after you have had sufficient time

to read and understand the information.

Revision Date: May 1, 2019 Certificate - CCS

8. <u>Salary and Wage Information (Includes data for the two calendar years prior to reporting)</u> Annual Salary and Wages Reported for Graduates Employed in the Field

Calendar Year	Graduates Available for Employment	Graduates Employed in the Field	\$15,000.00 - \$20,000.00	\$20,0001.0 0 - \$25,000.00	\$25,0001.0 0 - \$30,000.00	\$30,0001.0 0 - \$35,000.00	No Salary Information Reported
2021	0	0	0	0	0	0	0
2020	0	0	0	0	0	0	0

A list of sources used to substantiate salary disclosures is available from the School. Please ask your enrollment representative for this information.

(Student Initial/Date) / / / / Initial only after you have had sufficient time to read and understand the information.

9. <u>Cost of Educational Program</u>: Estimated Total charges for the program for students completing ontime in **2021 and 2020 = .** Additional charges may be incurred if the program is not completed on-time.

> (Student Initial/Date)____/____ Initial only after you have had sufficient time to read and understand the information.

10. Federal Student Loan Debt

Calendar Year	Most recent three year cohort default rate, as reported by the United States Department of Education. ⁽¹⁾	The percentage of enrolled students in Fall 2021 & Fall 2020 receiving federal student loans to pay for this program. ⁽²⁾	The average amount of federal student loan debt of 2021 & 2020 graduates who took out federal student loans at this institution. ⁽²⁾	The percentage of graduates in 2021 & 2020 who took out federal student loans to pay for this program. (2)
2021	1.4% (FY2019)	0%	\$11,745 (2021) All Undergraduate	0%
2020	1.4% (FY2019)	0%	\$10,332 (2020) All Undergraduate	0%

- (1) The percentage of students who defaulted on their federal student loans is called the Cohort Default Rate (CDR). It shows the percentage of this school's students who were more than 270 days (9 months) behind on their federal student loans within three years of when the first payment was due. This is the most recent CDR reported by the U.S. Department of Education.
- (2) Calculation and data are derived from NCES-IPEDS as reported in the Student Financial Aid Component in the Fall 2020 and Fall 2021 collections, Group 1 (All Undergraduates).

This fact sheet is filed with the Bureau for Private Postsecondary Education. Regardless of any information you may have relating to completion rates, placement rates, starting salaries, or license exam passage rates, this fact sheet contains the information as calculated pursuant to state law.

Revision Date: May 1, 2019 *Certificate - CCS* Any questions a student may have regarding this fact sheet that have not been satisfactorily answered by the institution may be directed to the Bureau for Private Postsecondary Education at 1747 N. Market Blvd, Suite 225, Sacramento, CA 95834, <u>www.bppe.ca.gov</u>., toll-free telephone number 888-370-7589 or by fax (916) 263-1897.

STUDENT NAME - PRINT

STUDENT e-SIGNATURE

DATE

SCHOOL OFFICIAL e-SIGNATURE

DATE

Definitions

- "Number of Students Who Began the Program" means the number of students who began a program who were scheduled to complete the program within 100% of the published program length within the reporting calendar year and excludes all students who cancelled during the cancellation period.
- "Students Available for Graduation" is the number of students who began the program minus the number of students who have died, been incarcerated, or been called to active military duty.
- "Number of On-time Graduates" is the number of students who completed the program within 100% of the published program length within the reporting calendar year.
- "On-time Completion Rate" is the number of on-time graduates divided by the number of students available for graduation.
- "150% Graduates" is the number of students who completed the program within 150% of the program length (includes on-time graduates).
- "150% Completion Rate" is the number of students who completed the program in the reported calendar year within 150% of the published program length, including on-time graduates, divided by the number of students available for graduation.
- "Graduates Available for Employment" means the number of graduates minus the number of graduates unavailable for employment.
- "Graduates Unavailable for Employment" means the graduates who, after graduation, die, become incarcerated, are called to active military duty, are international students that leave the United States or do not have a visa allowing employment in the United States, or are continuing their education in an accredited or bureau-approved postsecondary institution.
- "Graduates Employed in the Field" means graduates who beginning within six months after a student completes the applicable educational program are gainfully employed, whose employment has been reported, and for whom the institution has documented verification of employment. For occupations for which the state requires passing an examination, the six months period begins after the announcement of the examination results for the first examination available after a student completes an applicable educational program.
- "Placement Rate Employed in the Field" is calculated by dividing the number of graduates gainfully employed in the field by the number of graduates available for employment.

- "Number of Graduates Taking Exam" is the number of graduates who took the first available exam in the reported calendar year.
- "First Available Exam Date" is the date for the first available exam after a student completed a program.
- "Passage Rate" is calculated by dividing the number of graduates who passed the exam by the number of graduates who took the reported licensing exam.
- "Number Who Passed First Available Exam" is the number of graduates who took and passed the first available licensing exam after completing the program.
- "Salary" is as reported by graduate or graduate's employer.
- "No Salary Information Reported" is the number of graduates for whom, after making reasonable attempts, the school was not able to obtain salary information.

SEPARATE STATEMENT: STUDENT'S RIGHT TO WITHDRAW/CANCEL

Withdrawal and Tuition Refund Policy - A withdrawal is considered to be a complete withdrawal from the university. The date of withdrawal is the earlier of:

- The date the student notifies the university; or
- The ending date of the previous term if the student fails to register for a new term/session; or

• The date the student specifies as the date of withdrawal if this date is after the date of notification. The withdrawal can be written or verbal and sent directly to either the student's program office or communicated directly to the Registrar's Office. When a student withdraws from the university prior to the end of a term/session all incomplete courses for which the student is currently registered at the time of withdrawal will be recorded as W (withdrawn) on the student's transcript. If the withdrawal is effective at the end of the term/session, the grade as supplied by the evaluating faculty for each course will be posted to the student's transcript. A student who fails to notify Union Institute & University of withdrawal from the program is financially responsible for all tuition and fees charged for the complete term/session. Tuition is not prorated for coursework with earned academic credit. Refunds are determined by the effective date of a withdrawal. Tuition is adjusted when students withdraw completely from the program. The amount of the refund, if applicable, will be determined by the effective date of the withdrawal per the Schedule of Refunds. To view the appropriate refund and registration policies see this web page: <u>https://myunion.edu/current-</u> students/financial-resources/

Student Signature

Employee Signature:

Date

Date



800.861.6400 <u>www.myunion.edu</u>

School Performance Fact Sheet

CALENDAR YEARS 2021 and 2020

Credential/Program Level:	Bachelor of Science with a major in Child & Adolescent
Credential/Program Level.	Development
Degree:	Bachelor of Science
Major:	Child & Adolescent Development
CIP Code:	19.0708
Credits Required:	120
Program Length:	160 Weeks

1. On-Time Completion Rates (Graduation Rates): Includes data for the two calendar years prior to reporting.

Calendar Year	Number of Students Who Began Program	Students Available for Graduation	Number of On-Time Graduates	On-Time Completion Rate
2021	101	101	82	81%
2020	127	127	111	87%

(Student Initial/Date)_____/_

Initial only after you have had sufficient time

to read and understand the information.

2. Job Placement Rates (Includes data for the two calendar years prior to reporting)

Calendar Year	Number of Students Who Began Program	Number of Graduates	Graduates Available for Employment	Graduates Employed in the Field	Placement Rate % Employed in the Field
2021	101	82	82	0	0
2020	127	111	111	0	0

You may obtain from the institution a list of the employment positions determined to be in the field for which a Student received education and training. Please ask your enrollment representative for this information.

(Student Initial/Date)____

Initial only after you have had sufficient time

to read and understand the information.

3. <u>Gainfully Employed Categories (Includes data for the two calendar years prior to reporting)</u> <u>Part-Time vs. Full-Time Employment</u>

Calendar Year	Graduates Employed in the Field 20-29 Hours Per Week	Graduates Employed in the Field at Least 30 Hours Per Week	Total Graduates Employed in the Field	
2021	0	0	0	
2020	0	0	0	

(Student Initial/Date) /

Initial only after you have had sufficient time



to read and understand the information.

4. Single Position vs. Concurrent Aggregated Position

Calendar Year	Graduates Employed in the Field in a Single Position	Graduates Employed in the Field in Concurrent Aggregated Positions	Total Graduates Employed in the Field	
2021	0	0	0	
2020	0	0	0	

(Student Initial/Date)

Initial only after you have had sufficient time

to read and understand the information.

5. Self-Employed/Freelance Positions

Calendar Year	Graduates Employed who are Self- Employed or Working Freelance	Total Graduates Employed in the Field		
2021	0	0		
2020	0	0		

(Student Initial/Date)_____

Initial only after you have had sufficient time to read and understand the information.

6. Institutional Employment

Calendar Year	Graduates Employed in the field who are Employed by the Institution, an Employer Owned by the Institution, or an Employer who Shares Ownership with the Institution.	Total Graduates Employed in the Field
2021	0	0
2020	0	0

(Student Initial/Date)____/___ Initial only after you have had sufficient time to read and understand the information.



800.861.6400 www.myunion.edu

School Performance Fact Sheet

CALENDAR YEARS 2021 and 2020

7. License Examination Passage Rates (includes data for the two calendar years prior to reporting)

** Not applicable. UI&U does not offer any programs that prepare for state registration or licensing exams. **

First Available Exam Date	Date Exam Results Announced	Total Graduates Employed in the Field	Number of Graduates in Calendar Year	Number of Graduates Taking Exam	Number Who Passed Exam	Number Who Failed Exam	Passage Rate
NA	NA	NA	NA	NA	NA	NA	NA

(Student Initial/Date) / / Initial only after you have had sufficient time

to read and understand the information.

8. <u>Salary and Wage Information (Includes data for the two calendar years prior to reporting)</u> Annual Salary and Wages Reported for Graduates Employed in the Field

Calendar Year	Graduates Available for Employment	Graduates Employed in the Field	\$15,000.0 0 - \$20,000.0 0	\$20,0001.0 0 - \$25,000.00	\$25,0001.0 0 - \$30,000.00	0 -	No Salary Information Reported
2021	82	0	0	0	0	0	0
2020	111	0	0	0	0	0	0

A list of sources used to substantiate salary disclosures is available from the School. Please ask your enrollment representative for this information.

(Student Initial/Date)___/___/ Initial only after you have had sufficient time to read and understand the information.

9. <u>Cost of Educational Program</u>: Estimated Total charges for the program for students completing ontime in **2021 and 2020 = \$72,200.00.** Additional charges may be incurred if the program is not completed on-time.

> (Student Initial/Date)____/ Initial only after you have had sufficient time to read and understand the information.



School Performance Fact Sheet CALENDAR YEARS 2021 and 2020

10. Federal Student Loan Debt

Calendar Year	Most recent three year cohort default rate, as reported by the United States Department of Education. ⁽¹⁾	The percentage of enrolled students in Fall 2021 & Fall 2020 receiving federal student loans to pay for this program. ⁽²⁾	The average amount of federal student loan debt of 2021 & 2020 graduates who took out federal student loans at this institution. ⁽²⁾	The percentage of graduates in 2021 & 2020 who took out federal student loans to pay for this program. (2)
2021	1.4% (FY2019)	87%	\$11,745 (2021) All Undergraduate	96%
2020	1.4% (FY2019)	88%	\$10,332 (2020) All Undergraduate	93%

- (1) The percentage of students who defaulted on their federal student loans is called the Cohort Default Rate (CDR). It shows the percentage of this school's students who were more than 270 days (9 months) behind on their federal student loans within three years of when the first payment was due. This is the most recent CDR reported by the U.S. Department of Education.
- (2) Calculation and data are derived from NCES-IPEDS as reported in the Student Financial Aid Component in the Fall 2020 and Fall 2021 collections, Group 1 (All Undergraduates).

(Student Initial/Date)____/___ Initial only after you have had sufficient time to read and understand the information.

This fact sheet is filed with the Bureau for Private Postsecondary Education. Regardless of any information you may have relating to completion rates, placement rates, starting salaries, or license exam passage rates, this fact sheet contains the information as calculated pursuant to state law.

Any questions a student may have regarding this fact sheet that have not been satisfactorily answered by the institution may be directed to the Bureau for Private Postsecondary Education at 1747 N. Market Blvd, Suite 225, Sacramento, CA 95834, <u>www.bppe.ca.gov</u>., toll-free telephone number 888-370-7589 or by fax (916) 263-1897.

STUDENT NAME - PRINT

STUDENT e-SIGNATURE

DATE

DATE

SCHOOL OFFICIAL e-SIGNATURE

Revision Date: Nov. 17, 2022 BS-CHAD



Definitions

- "Number of Students Who Began the Program" means the number of students who began a program who were scheduled to complete the program within 100% of the published program length within the reporting calendar year and excludes all students who cancelled during the cancellation period.
- "Students Available for Graduation" is the number of students who began the program minus the number of students who have died, been incarcerated, or been called to active military duty.
- "Number of On-time Graduates" is the number of students who completed the program within 100% of the published program length within the reporting calendar year.
- "On-time Completion Rate" is the number of on-time graduates divided by the number of students available for graduation.
- "150% Graduates" is the number of students who completed the program within 150% of the program length (includes on-time graduates).
- "150% Completion Rate" is the number of students who completed the program in the reported calendar year within 150% of the published program length, including on-time graduates, divided by the number of students available for graduation.
- "Graduates Available for Employment" means the number of graduates minus the number of graduates unavailable for employment.
- "Graduates Unavailable for Employment" means the graduates who, after graduation, die, become incarcerated, are called to active military duty, are international students that leave the United States or do not have a visa allowing employment in the United States, or are continuing their education in an accredited or bureau-approved postsecondary institution.
- "Graduates Employed in the Field" means graduates who beginning within six months after a student completes the applicable educational program are gainfully employed, whose employment has been reported, and for whom the institution has documented verification of employment. For occupations for which the state requires passing an examination, the six months period begins after the



announcement of the examination results for the first examination available after a student completes an applicable educational program.

- "Placement Rate Employed in the Field" is calculated by dividing the number of graduates gainfully employed in the field by the number of graduates available for employment.
- "Number of Graduates Taking Exam" is the number of graduates who took the first available exam in the reported calendar year.
- "First Available Exam Date" is the date for the first available exam after a student completed a program.
- "Passage Rate" is calculated by dividing the number of graduates who passed the exam by the number of graduates who took the reported licensing exam.
- "Number Who Passed First Available Exam" is the number of graduates who took and passed the first available licensing exam after completing the program.
- "Salary" is as reported by graduate or graduate's employer.
- "No Salary Information Reported" is the number of graduates for whom, after making reasonable attempts, the school was not able to obtain salary information.



SEPARATE STATEMENT: STUDENT'S RIGHT TO WITHDRAW/CANCEL

Withdrawal and Tuition Refund Policy - A withdrawal is considered to be a complete withdrawal from the university. The date of withdrawal is the earlier of:

- The date the student notifies the university; or
- The ending date of the previous term if the student fails to register for a new term/session; or
- The date the student specifies as the date of withdrawal if this date is after the date of notification.

The withdrawal can be written or verbal and sent directly to either the student's program office or communicated directly to the Registrar's Office. When a student withdraws from the university prior to the end of a term/session all incomplete courses for which the student is currently registered at the time of withdrawal will be recorded as W (withdrawn) on the student's transcript. If the withdrawal is effective at the end of the term/session, the grade as supplied by the evaluating faculty for each course will be posted to the student's transcript. A student who fails to notify Union Institute & University of withdrawal from the program is financially responsible for all tuition and fees charged for the complete term/session. Tuition is not prorated for coursework with earned academic credit. Refunds are determined by the effective date of a withdrawal. Tuition is adjusted when students withdraw completely from the program. The amount of the refund, if applicable, will be determined by the effective date of the withdrawal per the Schedule of Refunds. To view the appropriate refund and registration policies see this web page: https://myunion.edu/current-students/financial-resources/



800.861.6400 www.myunion.edu

School Performance Fact Sheet CALENDAR YEARS 2020 and 2021

Credential/Program Level:	Graduate Certificate in History and Culture
Degree:	Certificate
Major:	History and Culture
CIP Code:	30.2601
Credits Required:	18
Program Length:	32 Weeks

NEW PROGRAM: This program is new. Therefore, the number of students who graduate, the number of students who are placed, or the starting salary you can earn after finishing the educational program are unknown at this time. Information regarding general salary and placement statistics may be available from government sources or from the institution, but is not equivalent to actual performance data. CEC 94910(e), 5 CCR 74112(b)

The date the program began:	The estimated date of availability for two full years of data:
9/3/2019	4/14/2022

Student's Initial's: _____ Date: _____

Initial only after you have had sufficient time to read and understand the information

1. On-Time Completion Rates (Graduation Rates): Includes data for the two calendar years prior to reporting.

Calendar Year	Number of Students Who Began Program	Students Available for Graduation	Number of On-Time Graduates	On-Time Completion Rate
2021	0	0	0	0%
2020	0	0	0	0%

(Student Initial/Date)_____/____

Initial only after you have had sufficient time

to read and understand the information.

2. Job Placement Rates (Includes data for the two calendar years prior to reporting)

Calendar Year	Number of Students Who Began Program	Number of Graduates	Graduates Available for Employment	Graduates Employed in the Field	Placement Rate % Employed in the Field
2021	0	0	0	0	0
2020	0	0	0	0	0

You may obtain from the institution a list of the employment positions determined to be in the field for which a Student received education and training. Please ask your enrollment representative for this information.

(Student Initial/Date)_____/____

Initial only after you have had sufficient time

to read and understand the information.

3. <u>Gainfully Employed Categories (Includes data for the two calendar years prior to reporting)</u> Part-Time vs. Full-Time Employment

Calendar Year	Graduates Employed in the Field 20-29 Hours Per Week	Graduates Employed in the Field at Least 30 Hours Per Week	Total Graduates Employed in the Field
2021	0	0	0
2020	0	0	0

(Student Initial/Date)_____/_

Initial only after you have had sufficient time

to read and understand the information.

4. Single Position vs. Concurrent Aggregated Position

Calendar Year	Graduates Employed in the Field in a Single Position	Graduates Employed in the Field in Concurrent Aggregated Positions	Total Graduates Employed in the Field
2021	0	0	0
2020	0	0	0

(Student Initial/Date)____/

Initial only after you have had sufficient time to read and understand the information.

5. Self-Employed/Freelance Positions

Calendar Year	Graduates Employed who are Self- Employed or Working Freelance	Total Graduates Employed in the Field
2021	0	0
2020	0	0

(Student Initial/Date)_____/____

Initial only after you have had sufficient time to read and understand the information.

6. Institutional Employment

Calendar Year	Graduates Employed in the field who are Employed by the Institution, an Employer Owned by the Institution, or an Employer who Shares Ownership with the Institution.	Total Graduates Employed in the Field
2021	0	0
2020	0	0

(Student Initial/Date)____/___ Initial only after you have had sufficient time

to read and understand the information.

7. License Examination Passage Rates (includes data for the two calendar years prior to reporting)

** Not applicable. UI&U does not offer any programs that prepare for state registration or licensing exams. **

First Available Exam Date	Date Exam Results Announced	Total Graduates Employed in the Field	Number of Graduates in Calendar Year	Number of Graduates Taking Exam	Number Who Passed Exam	Number Who Failed Exam	Passage Rate
NA	NA	NA	NA	NA	NA	NA	NA

(Student Initial/Date)____/___ Initial only after you have had sufficier

Initial only after you have had sufficient time to read and understand the information.

8. <u>Salary and Wage Information (Includes data for the two calendar years prior to reporting)</u> Annual Salary and Wages Reported for Graduates Employed in the Field

Calendar Year	Graduates Available for Employment	Graduates Employed in the Field	\$15,000.00 - \$20,000.00	\$20,0001.0 0 - \$25,000.00	\$25,0001.0 0 - \$30,000.00	\$30,0001.0 0 - \$35,000.00	No Salary Information Reported
2021	0	0	0	0	0	0	0
2020	0	0	0	0	0	0	0

A list of sources used to substantiate salary disclosures is available from the School. Please ask your enrollment representative for this information.

(Student Initial/Date)____/____ Initial only after you have had sufficient time to read and understand the information.

9. <u>Cost of Educational Program</u>: Estimated Total charges for the program for students completing ontime in **2021 and 2020 = .** Additional charges may be incurred if the program is not completed on-time.

10. Federal Student Loan Debt

Calendar Year	Most recent three year cohort default rate, as reported by the United States Department of Education. ⁽¹⁾	The percentage of enrolled students in Fall 2021 & Fall 2020 receiving federal student loans to pay for this program. ⁽²⁾	The average amount of federal student loan debt of 2021 & 2020 graduates who took out federal student loans at this institution. ⁽²⁾	The percentage of graduates in 2021 & 2020 who took out federal student loans to pay for this program. (2)
2021	1.4% (FY2019)	0%	\$11,745 (2021) All Undergraduate	0%
2020	1.4% (FY2019)	0%	\$10,332 (2020) All Undergraduate	0%

- (1) The percentage of students who defaulted on their federal student loans is called the Cohort Default Rate (CDR). It shows the percentage of this school's students who were more than 270 days (9 months) behind on their federal student loans within three years of when the first payment was due. This is the most recent CDR reported by the U.S. Department of Education.
- (2) Calculation and data are derived from NCES-IPEDS as reported in the Student Financial Aid Component in the Fall 2020 and Fall 2021 collections, Group 1 (All Undergraduates).

This fact sheet is filed with the Bureau for Private Postsecondary Education. Regardless of any information you may have relating to completion rates, placement rates, starting salaries, or license exam passage rates, this fact sheet contains the information as calculated pursuant to state law.

Revision Date: May 1, 2019 *Certificate - CHC* Any questions a student may have regarding this fact sheet that have not been satisfactorily answered by the institution may be directed to the Bureau for Private Postsecondary Education at 1747 N. Market Blvd, Suite 225, Sacramento, CA 95834, <u>www.bppe.ca.gov</u>., toll-free telephone number 888-370-7589 or by fax (916) 263-1897.

STUDENT NAME - PRINT

STUDENT e-SIGNATURE

DATE

SCHOOL OFFICIAL e-SIGNATURE

DATE

Definitions

- "Number of Students Who Began the Program" means the number of students who began a program who were scheduled to complete the program within 100% of the published program length within the reporting calendar year and excludes all students who cancelled during the cancellation period.
- "Students Available for Graduation" is the number of students who began the program minus the number of students who have died, been incarcerated, or been called to active military duty.
- "Number of On-time Graduates" is the number of students who completed the program within 100% of the published program length within the reporting calendar year.
- "On-time Completion Rate" is the number of on-time graduates divided by the number of students available for graduation.
- "150% Graduates" is the number of students who completed the program within 150% of the program length (includes on-time graduates).
- "150% Completion Rate" is the number of students who completed the program in the reported calendar year within 150% of the published program length, including on-time graduates, divided by the number of students available for graduation.
- "Graduates Available for Employment" means the number of graduates minus the number of graduates unavailable for employment.
- "Graduates Unavailable for Employment" means the graduates who, after graduation, die, become incarcerated, are called to active military duty, are international students that leave the United States or do not have a visa allowing employment in the United States, or are continuing their education in an accredited or bureau-approved postsecondary institution.
- "Graduates Employed in the Field" means graduates who beginning within six months after a student completes the applicable educational program are gainfully employed, whose employment has been reported, and for whom the institution has documented verification of employment. For occupations for which the state requires passing an examination, the six months period begins after the announcement of the examination results for the first examination available after a student completes an applicable educational program.
- "Placement Rate Employed in the Field" is calculated by dividing the number of graduates gainfully employed in the field by the number of graduates available for employment.

- "Number of Graduates Taking Exam" is the number of graduates who took the first available exam in the reported calendar year.
- "First Available Exam Date" is the date for the first available exam after a student completed a program.
- "Passage Rate" is calculated by dividing the number of graduates who passed the exam by the number of graduates who took the reported licensing exam.
- "Number Who Passed First Available Exam" is the number of graduates who took and passed the first available licensing exam after completing the program.
- "Salary" is as reported by graduate or graduate's employer.
- "No Salary Information Reported" is the number of graduates for whom, after making reasonable attempts, the school was not able to obtain salary information.

SEPARATE STATEMENT: STUDENT'S RIGHT TO WITHDRAW/CANCEL

Withdrawal and Tuition Refund Policy - A withdrawal is considered to be a complete withdrawal from the university. The date of withdrawal is the earlier of:

- The date the student notifies the university; or
- The ending date of the previous term if the student fails to register for a new term/session; or

• The date the student specifies as the date of withdrawal if this date is after the date of notification. The withdrawal can be written or verbal and sent directly to either the student's program office or communicated directly to the Registrar's Office. When a student withdraws from the university prior to the end of a term/session all incomplete courses for which the student is currently registered at the time of withdrawal will be recorded as W (withdrawn) on the student's transcript. If the withdrawal is effective at the end of the term/session, the grade as supplied by the evaluating faculty for each course will be posted to the student's transcript. A student who fails to notify Union Institute & University of withdrawal from the program is financially responsible for all tuition and fees charged for the complete term/session. Tuition is not prorated for coursework with earned academic credit. Refunds are determined by the effective date of a withdrawal. Tuition is adjusted when students withdraw completely from the program. The amount of the refund, if applicable, will be determined by the effective date of the withdrawal per the Schedule of Refunds. To view the appropriate refund and registration policies see this web page: <u>https://myunion.edu/current-</u> students/financial-resources/

Student Signature

Employee Signature:

Date

Date



Los Angeles, CA 90045

800.861.6400 <u>www.myunion.edu</u>

School Performance Fact Sheet

CALENDAR YEARS 2021 and 2020

Credential/Program Level:	Bachelor of Science with a major in Criminal Justice
	Management
Degree:	Bachelor of Science
Major:	Criminal Justice Management
CIP Code:	43.0103
Credits Required:	120
Program Length:	160 Weeks

1. On-Time Completion Rates (Graduation Rates): Includes data for the two calendar years prior to reporting.

Calendar Year	Number of Students Who Began Program	Students Available for Graduation	Number of On-Time Graduates	On-Time Completion Rate
2021	75	75	55	73%
2020	103	103	81	79%

(Student Initial/Date)_____/

Initial only after you have had sufficient time

to read and understand the information.

2. Job Placement Rates (Includes data for the two calendar years prior to reporting)

Calendar Year	Number of Students Who Began Program	Number of Graduates	Graduates Available for Employment	Graduates Employed in the Field	Placement Rate % Employed in the Field
2021	75	55	55	0	0
2020	103	81	81	0	0

You may obtain from the institution a list of the employment positions determined to be in the field for which a Student received education and training. Please ask your enrollment representative for this information.

(Student Initial/Date)____

Initial only after you have had sufficient time

to read and understand the information.

3. <u>Gainfully Employed Categories (Includes data for the two calendar years prior to reporting)</u> <u>Part-Time vs. Full-Time Employment</u>

Calendar Year	Graduates Employed in the Field 20-29 Hours Per Week	Graduates Employed in the Field at Least 30 Hours Per Week	Total Graduates Employed in the Field
2021	0	0	0
2020	0	0	0

(Student Initial/Date) /

Initial only after you have had sufficient time



to read and understand the information.

4. Single Position vs. Concurrent Aggregated Position

Calendar Year	Graduates Employed in the Field in a Single Position	Graduates Employed in the Field in Concurrent Aggregated Positions	Total Graduates Employed in the Field
2021	0	0	0
2020	0	0	0

(Student Initial/Date)

Initial only after you have had sufficient time

to read and understand the information.

5. Self-Employed/Freelance Positions

Calendar Year	Graduates Employed who are Self- Employed or Working Freelance	Total Graduates Employed in the Field
2021	0	0
2020	0	0

(Student Initial/Date)_____

Initial only after you have had sufficient time to read and understand the information.

6. Institutional Employment

Calendar Year	Graduates Employed in the field who are Employed by the Institution, an Employer Owned by the Institution, or an Employer who Shares Ownership with the Institution.	Total Graduates Employed in the Field
2021	0	0
2020	0	0

(Student Initial/Date)____/___ Initial only after you have had sufficient time to read and understand the information.



800.861.6400 www.myunion.edu

School Performance Fact Sheet

CALENDAR YEARS 2021 and 2020

7. License Examination Passage Rates (includes data for the two calendar years prior to reporting)

** Not applicable. UI&U does not offer any programs that prepare for state registration or licensing exams. **

First Available Exam Date	Date Exam Results Announced	Total Graduates Employed in the Field	Number of Graduates in Calendar Year	Number of Graduates Taking Exam	Number Who Passed Exam	Number Who Failed Exam	Passage Rate
NA	NA	NA	NA	NA	NA	NA	NA

(Student Initial/Date) / / Initial only after you have had sufficient time

to read and understand the information.

8. <u>Salary and Wage Information (Includes data for the two calendar years prior to reporting)</u> Annual Salary and Wages Reported for Graduates Employed in the Field

Calendar Year	Graduates Available for Employment	Graduates Employed in the Field	\$15,000.0 0 - \$20,000.0 0	0 -	\$25,0001.0 0 - \$30,000.00	0 -	No Salary Information Reported
2021	55	0	0	0	0	0	0
2020	81	0	0	0	0	0	0

A list of sources used to substantiate salary disclosures is available from the School. Please ask your enrollment representative for this information.

(Student Initial/Date)___/____/ Initial only after you have had sufficient time to read and understand the information.

9. <u>Cost of Educational Program</u>: Estimated Total charges for the program for students completing ontime in **2021 and 2020 = \$72,200.00.** Additional charges may be incurred if the program is not completed on-time.

> (Student Initial/Date)____/___ Initial only after you have had sufficient time to read and understand the information.



School Performance Fact Sheet CALENDAR YEARS 2021 and 2020

10. Federal Student Loan Debt

Calendar Year	Most recent three year cohort default rate, as reported by the United States Department of Education. ⁽¹⁾	The percentage of enrolled students in Fall 2021 & Fall 2020 receiving federal student loans to pay for this program. ⁽²⁾	The average amount of federal student loan debt of 2021 & 2020 graduates who took out federal student loans at this institution. ⁽²⁾	The percentage of graduates in 2021 & 2020 who took out federal student loans to pay for this program. (2)
2021	1.4% (FY2019)	52%	\$11,745 (2021) All Undergraduate	57%
2020	1.4% (FY2019)	59%	\$10,332 (2020) All Undergraduate	64%

- (1) The percentage of students who defaulted on their federal student loans is called the Cohort Default Rate (CDR). It shows the percentage of this school's students who were more than 270 days (9 months) behind on their federal student loans within three years of when the first payment was due. This is the most recent CDR reported by the U.S. Department of Education.
- (2) Calculation and data are derived from NCES-IPEDS as reported in the Student Financial Aid Component in the Fall 2020 and Fall 2021 collections, Group 1 (All Undergraduates).

(Student Initial/Date)____/___ Initial only after you have had sufficient time to read and understand the information.

This fact sheet is filed with the Bureau for Private Postsecondary Education. Regardless of any information you may have relating to completion rates, placement rates, starting salaries, or license exam passage rates, this fact sheet contains the information as calculated pursuant to state law.

Any questions a student may have regarding this fact sheet that have not been satisfactorily answered by the institution may be directed to the Bureau for Private Postsecondary Education at 1747 N. Market Blvd, Suite 225, Sacramento, CA 95834, <u>www.bppe.ca.gov</u>., toll-free telephone number 888-370-7589 or by fax (916) 263-1897.

STUDENT NAME - PRINT

STUDENT e-SIGNATURE

BS-CJM

DATE

DATE

SCHOOL OFFICIAL e-SIGNATURE

Revision Date: Nov. 17, 2022



Definitions

- "Number of Students Who Began the Program" means the number of students who began a program who were scheduled to complete the program within 100% of the published program length within the reporting calendar year and excludes all students who cancelled during the cancellation period.
- "Students Available for Graduation" is the number of students who began the program minus the number of students who have died, been incarcerated, or been called to active military duty.
- "Number of On-time Graduates" is the number of students who completed the program within 100% of the published program length within the reporting calendar year.
- "On-time Completion Rate" is the number of on-time graduates divided by the number of students available for graduation.
- "150% Graduates" is the number of students who completed the program within 150% of the program length (includes on-time graduates).
- "150% Completion Rate" is the number of students who completed the program in the reported calendar year within 150% of the published program length, including on-time graduates, divided by the number of students available for graduation.
- "Graduates Available for Employment" means the number of graduates minus the number of graduates unavailable for employment.
- "Graduates Unavailable for Employment" means the graduates who, after graduation, die, become incarcerated, are called to active military duty, are international students that leave the United States or do not have a visa allowing employment in the United States, or are continuing their education in an accredited or bureau-approved postsecondary institution.
- "Graduates Employed in the Field" means graduates who beginning within six months after a student completes the applicable educational program are gainfully employed, whose employment has been reported, and for whom the institution has documented verification of employment. For occupations for which the state requires passing an examination, the six months period begins after the



announcement of the examination results for the first examination available after a student completes an applicable educational program.

- "Placement Rate Employed in the Field" is calculated by dividing the number of graduates gainfully employed in the field by the number of graduates available for employment.
- "Number of Graduates Taking Exam" is the number of graduates who took the first available exam in the reported calendar year.
- "First Available Exam Date" is the date for the first available exam after a student completed a program.
- "Passage Rate" is calculated by dividing the number of graduates who passed the exam by the number of graduates who took the reported licensing exam.
- "Number Who Passed First Available Exam" is the number of graduates who took and passed the first available licensing exam after completing the program.
- "Salary" is as reported by graduate or graduate's employer.
- "No Salary Information Reported" is the number of graduates for whom, after making reasonable attempts, the school was not able to obtain salary information.



SEPARATE STATEMENT: STUDENT'S RIGHT TO WITHDRAW/CANCEL

Withdrawal and Tuition Refund Policy - A withdrawal is considered to be a complete withdrawal from the university. The date of withdrawal is the earlier of:

- The date the student notifies the university; or
- The ending date of the previous term if the student fails to register for a new term/session; or
- The date the student specifies as the date of withdrawal if this date is after the date of notification.

The withdrawal can be written or verbal and sent directly to either the student's program office or communicated directly to the Registrar's Office. When a student withdraws from the university prior to the end of a term/session all incomplete courses for which the student is currently registered at the time of withdrawal will be recorded as W (withdrawn) on the student's transcript. If the withdrawal is effective at the end of the term/session, the grade as supplied by the evaluating faculty for each course will be posted to the student's transcript. A student who fails to notify Union Institute & University of withdrawal from the program is financially responsible for all tuition and fees charged for the complete term/session. Tuition is not prorated for coursework with earned academic credit. Refunds are determined by the effective date of a withdrawal. Tuition is adjusted when students withdraw completely from the program. The amount of the refund, if applicable, will be determined by the effective date of the withdrawal per the Schedule of Refunds. To view the appropriate refund and registration policies see this web page: https://myunion.edu/current-students/financial-resources/



800.861.6400 www.myunion.edu

School Performance Fact Sheet CALENDAR YEARS 2020 and 2021

Credential/Program Level:	Graduate Certificate in Social Justice
Degree:	Certificate
Major:	Social Justice
CIP Code:	30.0000
Credits Required:	18
Program Length:	32 Weeks

NEW PROGRAM: This program is new. Therefore, the number of students who graduate, the number of students who are placed, or the starting salary you can earn after finishing the educational program are unknown at this time. Information regarding general salary and placement statistics may be available from government sources or from the institution, but is not equivalent to actual performance data. CEC 94910(e), 5 CCR 74112(b)

The date the program began:	The estimated date of availability for
The date the program began.	two full years of data:
9/3/2019	4/14/2022

Student's Initial's: _____ Date: _____ Initial only after you have had sufficient time to read and understand the information

1. On-Time Completion Rates (Graduation Rates): Includes data for the two calendar years prior to reporting.

Calendar Year	Number of Students Who Began Program	Students Available for Graduation	Number of On-Time Graduates	On-Time Completion Rate
2021	0	0	0	0%
2020	0	0	0	0%

(Student Initial/Date)_____/____

Initial only after you have had sufficient time

to read and understand the information.

2. Job Placement Rates (Includes data for the two calendar years prior to reporting)

Calendar Year	Number of Students Who Began Program	Number of Graduates	Graduates Available for Employment	Graduates Employed in the Field	Placement Rate % Employed in the Field
2021	0	0	0	0	0
2020	0	0	0	0	0

You may obtain from the institution a list of the employment positions determined to be in the field for which a Student received education and training. Please ask your enrollment representative for this information.

(Student Initial/Date)_____/____

Initial only after you have had sufficient time

to read and understand the information.

3. <u>Gainfully Employed Categories (Includes data for the two calendar years prior to reporting)</u> Part-Time vs. Full-Time Employment

Calendar Year	Graduates Employed in the Field 20-29 Hours Per Week	Graduates Employed in the Field at Least 30 Hours Per Week	Total Graduates Employed in the Field
2021	0	0	0
2020	0	0	0

(Student Initial/Date)_____/_

Initial only after you have had sufficient time

to read and understand the information.

4. Single Position vs. Concurrent Aggregated Position

Calendar Year	Graduates Employed in the Field in a Single Position	Graduates Employed in the Field in Concurrent Aggregated Positions	Total Graduates Employed in the Field
2021	0	0	0
2020	0	0	0

(Student Initial/Date)____/

Initial only after you have had sufficient time to read and understand the information.

5. Self-Employed/Freelance Positions

Calendar Year	Graduates Employed who are Self- Employed or Working Freelance	Total Graduates Employed in the Field
2021	0	0
2020	0	0

(Student Initial/Date)_____/____

Initial only after you have had sufficient time to read and understand the information.

6. Institutional Employment

Calendar Year	Graduates Employed in the field who are Employed by the Institution, an Employer Owned by the Institution, or an Employer who Shares Ownership with the Institution.	Total Graduates Employed in the Field
2021	0	0
2020	0	0

(Student Initial/Date)____/___ Initial only after you have had sufficient time

to read and understand the information.

7. License Examination Passage Rates (includes data for the two calendar years prior to reporting)

** Not applicable. UI&U does not offer any programs that prepare for state registration or licensing exams. **

First Available Exam Date	Date Exam Results Announced	Total Graduates Employed in the Field	Number of Graduates in Calendar Year	Number of Graduates Taking Exam	Number Who Passed Exam	Number Who Failed Exam	Passage Rate
NA	NA	NA	NA	NA	NA	NA	NA

(Student Initial/Date)____/___ Initial only after you have had sufficient time

to read and understand the information.

Revision Date: May 1, 2019 *Certificate - CSJ*

8. <u>Salary and Wage Information (Includes data for the two calendar years prior to reporting)</u> Annual Salary and Wages Reported for Graduates Employed in the Field

Calendar Year	Graduates Available for Employment	Graduates Employed in the Field	\$15,000.00 - \$20,000.00	\$20,0001.0 0 - \$25,000.00	\$25,0001.0 0 - \$30,000.00	\$30,0001.0 0 - \$35,000.00	No Salary Information Reported
2021	0	0	0	0	0	0	0
2020	0	0	0	0	0	0	0

A list of sources used to substantiate salary disclosures is available from the School. Please ask your enrollment representative for this information.

(Student Initial/Date) / / / / Initial only after you have had sufficient time to read and understand the information.

9. <u>Cost of Educational Program</u>: Estimated Total charges for the program for students completing ontime in **2021 and 2020 = .** Additional charges may be incurred if the program is not completed on-time.

10. Federal Student Loan Debt

Calendar Year	Most recent three year cohort default rate, as reported by the United States Department of Education. ⁽¹⁾	The percentage of enrolled students in Fall 2021 & Fall 2020 receiving federal student loans to pay for this program. ⁽²⁾	The average amount of federal student loan debt of 2021 & 2020 graduates who took out federal student loans at this institution. ⁽²⁾	The percentage of graduates in 2021 & 2020 who took out federal student loans to pay for this program. (2)
2021	1.4% (FY2019)	0%	\$11,745 (2021) All Undergraduate	0%
2020	1.4% (FY2019)	0%	\$10,332 (2020) All Undergraduate	0%

- (1) The percentage of students who defaulted on their federal student loans is called the Cohort Default Rate (CDR). It shows the percentage of this school's students who were more than 270 days (9 months) behind on their federal student loans within three years of when the first payment was due. This is the most recent CDR reported by the U.S. Department of Education.
- (2) Calculation and data are derived from NCES-IPEDS as reported in the Student Financial Aid Component in the Fall 2020 and Fall 2021 collections, Group 1 (All Undergraduates).

This fact sheet is filed with the Bureau for Private Postsecondary Education. Regardless of any information you may have relating to completion rates, placement rates, starting salaries, or license exam passage rates, this fact sheet contains the information as calculated pursuant to state law.

Revision Date: May 1, 2019 *Certificate - CSJ* Any questions a student may have regarding this fact sheet that have not been satisfactorily answered by the institution may be directed to the Bureau for Private Postsecondary Education at 1747 N. Market Blvd, Suite 225, Sacramento, CA 95834, <u>www.bppe.ca.gov</u>., toll-free telephone number 888-370-7589 or by fax (916) 263-1897.

STUDENT NAME - PRINT

STUDENT e-SIGNATURE

DATE

SCHOOL OFFICIAL e-SIGNATURE

DATE

Definitions

- "Number of Students Who Began the Program" means the number of students who began a program who were scheduled to complete the program within 100% of the published program length within the reporting calendar year and excludes all students who cancelled during the cancellation period.
- "Students Available for Graduation" is the number of students who began the program minus the number of students who have died, been incarcerated, or been called to active military duty.
- "Number of On-time Graduates" is the number of students who completed the program within 100% of the published program length within the reporting calendar year.
- "On-time Completion Rate" is the number of on-time graduates divided by the number of students available for graduation.
- "150% Graduates" is the number of students who completed the program within 150% of the program length (includes on-time graduates).
- "150% Completion Rate" is the number of students who completed the program in the reported calendar year within 150% of the published program length, including on-time graduates, divided by the number of students available for graduation.
- "Graduates Available for Employment" means the number of graduates minus the number of graduates unavailable for employment.
- "Graduates Unavailable for Employment" means the graduates who, after graduation, die, become incarcerated, are called to active military duty, are international students that leave the United States or do not have a visa allowing employment in the United States, or are continuing their education in an accredited or bureau-approved postsecondary institution.
- "Graduates Employed in the Field" means graduates who beginning within six months after a student completes the applicable educational program are gainfully employed, whose employment has been reported, and for whom the institution has documented verification of employment. For occupations for which the state requires passing an examination, the six months period begins after the announcement of the examination results for the first examination available after a student completes an applicable educational program.
- "Placement Rate Employed in the Field" is calculated by dividing the number of graduates gainfully employed in the field by the number of graduates available for employment.

- "Number of Graduates Taking Exam" is the number of graduates who took the first available exam in the reported calendar year.
- "First Available Exam Date" is the date for the first available exam after a student completed a program.
- "Passage Rate" is calculated by dividing the number of graduates who passed the exam by the number of graduates who took the reported licensing exam.
- "Number Who Passed First Available Exam" is the number of graduates who took and passed the first available licensing exam after completing the program.
- "Salary" is as reported by graduate or graduate's employer.
- "No Salary Information Reported" is the number of graduates for whom, after making reasonable attempts, the school was not able to obtain salary information.

SEPARATE STATEMENT: STUDENT'S RIGHT TO WITHDRAW/CANCEL

Withdrawal and Tuition Refund Policy - A withdrawal is considered to be a complete withdrawal from the university. The date of withdrawal is the earlier of:

- The date the student notifies the university; or
- The ending date of the previous term if the student fails to register for a new term/session; or

• The date the student specifies as the date of withdrawal if this date is after the date of notification. The withdrawal can be written or verbal and sent directly to either the student's program office or communicated directly to the Registrar's Office. When a student withdraws from the university prior to the end of a term/session all incomplete courses for which the student is currently registered at the time of withdrawal will be recorded as W (withdrawn) on the student's transcript. If the withdrawal is effective at the end of the term/session, the grade as supplied by the evaluating faculty for each course will be posted to the student's transcript. A student who fails to notify Union Institute & University of withdrawal from the program is financially responsible for all tuition and fees charged for the complete term/session. Tuition is not prorated for coursework with earned academic credit. Refunds are determined by the effective date of a withdrawal. Tuition is adjusted when students withdraw completely from the program. The amount of the refund, if applicable, will be determined by the effective date of the withdrawal per the Schedule of Refunds. To view the appropriate refund and registration policies see this web page: <u>https://myunion.edu/current-</u> students/financial-resources/

Student Signature

Employee Signature:

Date

Date



Los Angeles, CA 90045

800.861.6400 <u>www.myunion.edu</u>

School Performance Fact Sheet

CALENDAR YEARS 2021 and 2020

Credential/Program Level:	Certificate in Leadership in Public Service	
Degree:	Certificate	
Major:	Leadership in Public Service	
CIP Code:	52.0213	
Credits Required:	18	
Program Length:	32 Weeks	

1. On-Time Completion Rates (Graduation Rates): Includes data for the two calendar years prior to reporting.

Calendar Year	Number of Students Who Began Program	Students Available for Graduation	Number of On-Time Graduates	On-Time Completion Rate
2021	0	0	0	0%
2020	0	0	0	0%

(Student Initial/Date)_____/__

Initial only after you have had sufficient time

to read and understand the information.

2. Job Placement Rates (Includes data for the two calendar years prior to reporting)

Calendar Year	Number of Students Who Began Program	Number of Graduates	Graduates Available for Employment	Graduates Employed in the Field	Placement Rate % Employed in the Field
2021	0	0	0	0	0
2020	0	0	0	0	0

You may obtain from the institution a list of the employment positions determined to be in the field for which a Student received education and training. Please ask your enrollment representative for this information.

(Student Initial/Date)

Initial only after you have had sufficient time to read and understand the information.

3. <u>Gainfully Employed Categories (Includes data for the two calendar years prior to reporting)</u> Part-Time vs. Full-Time Employment

Calendar Year	Graduates Employed in the Field 20-29 Hours Per Week	Graduates Employed in the Field at Least 30 Hours Per Week	Total Graduates Employed in the Field
2021	0	0	0
2020	0	0	0

(Student Initial/Date)_____

Initial only after you have had sufficient time to read and understand the information.



4. Single Position vs. Concurrent Aggregated Position

Calendar Year	Graduates Employed in the Field in a Single Position	Graduates Employed in the Field in Concurrent Aggregated Positions	Total Graduates Employed in the Field
2021	0	0	0
2020	0	0	0

(Student Initial/Date)_____/____

Initial only after you have had sufficient time to read and understand the information.

5. Self-Employed/Freelance Positions

Calendar Year	Graduates Employed who are Self- Employed or Working Freelance	Total Graduates Employed in the Field	
2021	0	0	
2020	0	0	

(Student Initial/Date)_____/____

Initial only after you have had sufficient time to read and understand the information.

6. Institutional Employment

Calendar Year	Graduates Employed in the field who are Employed by the Institution, an Employer Owned by the Institution, or an Employer who Shares Ownership with the Institution.	Total Graduates Employed in the Field
2021	0	0
2020	0	0

(Student Initial/Date)_____/_____

Initial only after you have had sufficient time to read and understand the information.

7. License Examination Passage Rates (includes data for the two calendar years prior to reporting)



Los Angeles, CA 90045

800.861.6400 <u>www.myunion.edu</u>

School Performance Fact Sheet

CALENDAR YEARS 2021 and 2020

** Not applicable. UI&U does not offer any programs that prepare for state registration or licensing exams. **

First Available Exam Date	Date Exam Results Announced	Total Graduates Employed in the Field	Number of Graduates in Calendar Year	Number of Graduates Taking Exam	Number Who Passed Exam	Number Who Failed Exam	Passage Rate
NA	NA	NA	NA	NA	NA	NA	NA

(Student Initial/Date) / Initial only after you have had sufficient time to read and understand the information.

8. <u>Salary and Wage Information (Includes data for the two calendar years prior to reporting)</u> Annual Salary and Wages Reported for Graduates Employed in the Field

Calendar Year	Graduates Available for Employment	Graduates Employed in the Field	\$15,000.0 0 - \$20,000.0 0	0 -	\$25,0001.0 0 - \$30,000.00	0 -	No Salary Information Reported
2021	0	0	0	0	0	0	0
2020	0	0	0	0	0	0	0

A list of sources used to substantiate salary disclosures is available from the School. Please ask your enrollment representative for this information.

(Student Initial/Date)//	
Initial only after you have had sufficient time	
to read and understand the information.	

9. <u>Cost of Educational Program</u>: Estimated Total charges for the program for students completing ontime in **2021 and 2020 = \$9,680.00**. Additional charges may be incurred if the program is not completed on-time.

> (Student Initial/Date)____/___ Initial only after you have had sufficient time to read and understand the information.

10. Federal Student Loan Debt



Los Angeles, CA 90045

800.861.6400 <u>www.myunion.edu</u>

School Performance Fact Sheet

CALENDAR	YEARS 2021	and 2020

Calendar Year	Most recent three year cohort default rate, as reported by the United States Department of Education. ⁽¹⁾	The percentage of enrolled students in Fall 2021 & Fall 2020 receiving federal student loans to pay for this program. ⁽²⁾	The average amount of federal student loan debt of 2021 & 2020 graduates who took out federal student loans at this institution. ⁽²⁾	The percentage of graduates in 2021 & 2020 who took out federal student loans to pay for this program. (2)
2021	1.4% (FY2019)	0%	\$11,745 (2021) All Undergraduate	0%
2020	1.4% (FY2019)	0%	\$10,332 (2020) All Undergraduate	0%

- (1) The percentage of students who defaulted on their federal student loans is called the Cohort Default Rate (CDR). It shows the percentage of this school's students who were more than 270 days (9 months) behind on their federal student loans within three years of when the first payment was due. This is the most recent CDR reported by the U.S. Department of Education.
- (2) Calculation and data are derived from NCES-IPEDS as reported in the Student Financial Aid Component in the Fall 2020 and Fall 2021 collections, Group 1 (All Undergraduates).

(Student Initial/Date)____/___ Initial only after you have had sufficient time

to read and understand the information.

This fact sheet is filed with the Bureau for Private Postsecondary Education. Regardless of any information you may have relating to completion rates, placement rates, starting salaries, or license exam passage rates, this fact sheet contains the information as calculated pursuant to state law.

Any questions a student may have regarding this fact sheet that have not been satisfactorily answered by the institution may be directed to the Bureau for Private Postsecondary Education at 1747 N. Market Blvd, Suite 225, Sacramento, CA 95834, <u>www.bppe.ca.gov</u>., toll-free telephone number 888-370-7589 or by fax (916) 263-1897.

STUDENT NAME - PRINT

STUDENT e-SIGNATURE

DATE

SCHOOL OFFICIAL e-SIGNATURE

DATE



Definitions

- "Number of Students Who Began the Program" means the number of students who began a program who were scheduled to complete the program within 100% of the published program length within the reporting calendar year and excludes all students who cancelled during the cancellation period.
- "Students Available for Graduation" is the number of students who began the program minus the number of students who have died, been incarcerated, or been called to active military duty.
- "Number of On-time Graduates" is the number of students who completed the program within 100% of the published program length within the reporting calendar year.
- "On-time Completion Rate" is the number of on-time graduates divided by the number of students available for graduation.
- "150% Graduates" is the number of students who completed the program within 150% of the program length (includes on-time graduates).
- "150% Completion Rate" is the number of students who completed the program in the reported calendar year within 150% of the published program length, including on-time graduates, divided by the number of students available for graduation.
- "Graduates Available for Employment" means the number of graduates minus the number of graduates unavailable for employment.
- "Graduates Unavailable for Employment" means the graduates who, after graduation, die, become incarcerated, are called to active military duty, are international students that leave the United States or do not have a visa allowing employment in the United States, or are continuing their education in an accredited or bureau-approved postsecondary institution.
- "Graduates Employed in the Field" means graduates who beginning within six months after a student completes the applicable educational program are gainfully employed, whose employment has been reported, and for whom the institution has documented verification of employment. For occupations for which the state requires passing an examination, the six months period begins after the



announcement of the examination results for the first examination available after a student completes an applicable educational program.

- "Placement Rate Employed in the Field" is calculated by dividing the number of graduates gainfully employed in the field by the number of graduates available for employment.
- "Number of Graduates Taking Exam" is the number of graduates who took the first available exam in the reported calendar year.
- "First Available Exam Date" is the date for the first available exam after a student completed a program.
- "Passage Rate" is calculated by dividing the number of graduates who passed the exam by the number of graduates who took the reported licensing exam.
- "Number Who Passed First Available Exam" is the number of graduates who took and passed the first available licensing exam after completing the program.
- "Salary" is as reported by graduate or graduate's employer.
- "No Salary Information Reported" is the number of graduates for whom, after making reasonable attempts, the school was not able to obtain salary information.



SEPARATE STATEMENT: STUDENT'S RIGHT TO WITHDRAW/CANCEL

Withdrawal and Tuition Refund Policy - A withdrawal is considered to be a complete withdrawal from the university. The date of withdrawal is the earlier of:

- The date the student notifies the university; or
- The ending date of the previous term if the student fails to register for a new term/session; or
- The date the student specifies as the date of withdrawal if this date is after the date of notification.

The withdrawal can be written or verbal and sent directly to either the student's program office or communicated directly to the Registrar's Office. When a student withdraws from the university prior to the end of a term/session all incomplete courses for which the student is currently registered at the time of withdrawal will be recorded as W (withdrawn) on the student's transcript. If the withdrawal is effective at the end of the term/session, the grade as supplied by the evaluating faculty for each course will be posted to the student's transcript. A student who fails to notify Union Institute & University of withdrawal from the program is financially responsible for all tuition and fees charged for the complete term/session. Tuition is not prorated for coursework with earned academic credit. Refunds are determined by the effective date of a withdrawal. Tuition is adjusted when students withdraw completely from the program. The amount of the refund, if applicable, will be determined by the effective date of the withdrawal per the Schedule of Refunds. To view the appropriate refund and registration policies see this web page: https://myunion.edu/current-students/financial-resources/



800.861.6400 www.myunion.edu

School Performance Fact Sheet CALENDAR YEARS 2020 and 2021

Credential/Program Level:	Graduate Certificate in Literature and Writing
Degree:	Certificate
Major:	Literature and Writing
CIP Code:	23.1401
Credits Required:	18
Program Length:	32 Weeks

NEW PROGRAM: This program is new. Therefore, the number of students who graduate, the number of students who are placed, or the starting salary you can earn after finishing the educational program are unknown at this time. Information regarding general salary and placement statistics may be available from government sources or from the institution, but is not equivalent to actual performance data. CEC 94910(e), 5 CCR 74112(b)

The date the program began:	The estimated date of availability for two full years of data:
9/3/2019	4/14/2022

Student's Initial's: _____ Date: _____

Initial only after you have had sufficient time to read and understand the information

1. On-Time Completion Rates (Graduation Rates): Includes data for the two calendar years prior to reporting.

Calendar Year	Number of Students Who Began Program	Students Available for Graduation	Number of On-Time Graduates	On-Time Completion Rate
2021	0	0	0	0%
2020	0	0	0	0%

(Student Initial/Date)_____/____

Initial only after you have had sufficient time

to read and understand the information.

2. Job Placement Rates (Includes data for the two calendar years prior to reporting)

Calendar Year	Number of Students Who Began Program	Number of Graduates	Graduates Available for Employment	Graduates Employed in the Field	Placement Rate % Employed in the Field
2021	0	0	0	0	0
2020	0	0	0	0	0

You may obtain from the institution a list of the employment positions determined to be in the field for which a Student received education and training. Please ask your enrollment representative for this information.

(Student Initial/Date)_____/_____

Initial only after you have had sufficient time

to read and understand the information.

3. <u>Gainfully Employed Categories (Includes data for the two calendar years prior to reporting)</u> Part-Time vs. Full-Time Employment

Calendar Year	Graduates Employed in the Field 20-29 Hours Per Week	Graduates Employed in the Field at Least 30 Hours Per Week	Total Graduates Employed in the Field	
2021	0	0	0	
2020	0	0	0	

(Student Initial/Date)_____/_

Initial only after you have had sufficient time to read and understand the information.

Revision Date: May 1, 2019 Certificate - CLW

4. Single Position vs. Concurrent Aggregated Position

Calendar Year	Graduates Employed in the Field in a Single Position	Graduates Employed in the Field in Concurrent Aggregated Positions	Total Graduates Employed in the Field	
2021	0	0	0	
2020	0	0	0	

(Student Initial/Date)

Initial only after you have had sufficient time to read and understand the information.

5. Self-Employed/Freelance Positions

Calendar Year	Graduates Employed who are Self- Employed or Working Freelance	Total Graduates Employed in the Field	
2021	0	0	
2020	0	0	

(Student Initial/Date)_____/____

Initial only after you have had sufficient time to read and understand the information.

6. Institutional Employment

Calendar Year	Graduates Employed in the field who are Employed by the Institution, an Employer Owned by the Institution, or an Employer who Shares Ownership with the Institution.	Total Graduates Employed in the Field	
2021	0	0	
2020	0	0	

(Student Initial/Date)_____ / Initial only after you have had sufficient time

to read and understand the information.

7. License Examination Passage Rates (includes data for the two calendar years prior to reporting)

** Not applicable. UI&U does not offer any programs that prepare for state registration or licensing exams. **

First Available Exam Date	Date Exam Results Announced	Total Graduates Employed in the Field	Number of Graduates in Calendar Year	Number of Graduates Taking Exam	Number Who Passed Exam	Number Who Failed Exam	Passage Rate
NA	NA	NA	NA	NA	NA	NA	NA

(Student Initial/Date)_____/__

Initial only after you have had sufficient time to read and understand the information.

8. <u>Salary and Wage Information (Includes data for the two calendar years prior to reporting)</u> Annual Salary and Wages Reported for Graduates Employed in the Field

Calendar Year	Graduates Available for Employment	Graduates Employed in the Field	\$15,000.00 - \$20,000.00	\$20,0001.0 0 - \$25,000.00	\$25,0001.0 0 - \$30,000.00	\$30,0001.0 0 - \$35,000.00	No Salary Information Reported
2021	0	0	0	0	0	0	0
2020	0	0	0	0	0	0	0

A list of sources used to substantiate salary disclosures is available from the School. Please ask your enrollment representative for this information.

(Student Initial/Date) / / / / Initial only after you have had sufficient time to read and understand the information.

9. <u>Cost of Educational Program</u>: Estimated Total charges for the program for students completing ontime in **2021 and 2020 = .** Additional charges may be incurred if the program is not completed on-time.

10. Federal Student Loan Debt

Calendar Year	Most recent three year cohort default rate, as reported by the United States Department of Education. ⁽¹⁾	The percentage of enrolled students in Fall 2021 & Fall 2020 receiving federal student loans to pay for this program. ⁽²⁾	The average amount of federal student loan debt of 2021 & 2020 graduates who took out federal student loans at this institution. ⁽²⁾	The percentage of graduates in 2021 & 2020 who took out federal student loans to pay for this program. (2)
2021	1.4% (FY2019)	0%	\$11,745 (2021) All Undergraduate	0%
2020	1.4% (FY2019)	0%	\$10,332 (2020) All Undergraduate	0%

- (1) The percentage of students who defaulted on their federal student loans is called the Cohort Default Rate (CDR). It shows the percentage of this school's students who were more than 270 days (9 months) behind on their federal student loans within three years of when the first payment was due. This is the most recent CDR reported by the U.S. Department of Education.
- (2) Calculation and data are derived from NCES-IPEDS as reported in the Student Financial Aid Component in the Fall 2020 and Fall 2021 collections, Group 1 (All Undergraduates).

This fact sheet is filed with the Bureau for Private Postsecondary Education. Regardless of any information you may have relating to completion rates, placement rates, starting salaries, or license exam passage rates, this fact sheet contains the information as calculated pursuant to state law.

Revision Date: May 1, 2019 *Certificate - CLW* Any questions a student may have regarding this fact sheet that have not been satisfactorily answered by the institution may be directed to the Bureau for Private Postsecondary Education at 1747 N. Market Blvd, Suite 225, Sacramento, CA 95834, <u>www.bppe.ca.gov</u>., toll-free telephone number 888-370-7589 or by fax (916) 263-1897.

STUDENT NAME - PRINT

STUDENT e-SIGNATURE

DATE

SCHOOL OFFICIAL e-SIGNATURE

DATE

Definitions

- "Number of Students Who Began the Program" means the number of students who began a program who were scheduled to complete the program within 100% of the published program length within the reporting calendar year and excludes all students who cancelled during the cancellation period.
- "Students Available for Graduation" is the number of students who began the program minus the number of students who have died, been incarcerated, or been called to active military duty.
- "Number of On-time Graduates" is the number of students who completed the program within 100% of the published program length within the reporting calendar year.
- "On-time Completion Rate" is the number of on-time graduates divided by the number of students available for graduation.
- "150% Graduates" is the number of students who completed the program within 150% of the program length (includes on-time graduates).
- "150% Completion Rate" is the number of students who completed the program in the reported calendar year within 150% of the published program length, including on-time graduates, divided by the number of students available for graduation.
- "Graduates Available for Employment" means the number of graduates minus the number of graduates unavailable for employment.
- "Graduates Unavailable for Employment" means the graduates who, after graduation, die, become incarcerated, are called to active military duty, are international students that leave the United States or do not have a visa allowing employment in the United States, or are continuing their education in an accredited or bureau-approved postsecondary institution.
- "Graduates Employed in the Field" means graduates who beginning within six months after a student completes the applicable educational program are gainfully employed, whose employment has been reported, and for whom the institution has documented verification of employment. For occupations for which the state requires passing an examination, the six months period begins after the announcement of the examination results for the first examination available after a student completes an applicable educational program.
- "Placement Rate Employed in the Field" is calculated by dividing the number of graduates gainfully employed in the field by the number of graduates available for employment.

- "Number of Graduates Taking Exam" is the number of graduates who took the first available exam in the reported calendar year.
- "First Available Exam Date" is the date for the first available exam after a student completed a program.
- "Passage Rate" is calculated by dividing the number of graduates who passed the exam by the number of graduates who took the reported licensing exam.
- "Number Who Passed First Available Exam" is the number of graduates who took and passed the first available licensing exam after completing the program.
- "Salary" is as reported by graduate or graduate's employer.
- "No Salary Information Reported" is the number of graduates for whom, after making reasonable attempts, the school was not able to obtain salary information.

SEPARATE STATEMENT: STUDENT'S RIGHT TO WITHDRAW/CANCEL

Withdrawal and Tuition Refund Policy - A withdrawal is considered to be a complete withdrawal from the university. The date of withdrawal is the earlier of:

- The date the student notifies the university; or
- The ending date of the previous term if the student fails to register for a new term/session; or

• The date the student specifies as the date of withdrawal if this date is after the date of notification. The withdrawal can be written or verbal and sent directly to either the student's program office or communicated directly to the Registrar's Office. When a student withdraws from the university prior to the end of a term/session all incomplete courses for which the student is currently registered at the time of withdrawal will be recorded as W (withdrawn) on the student's transcript. If the withdrawal is effective at the end of the term/session, the grade as supplied by the evaluating faculty for each course will be posted to the student's transcript. A student who fails to notify Union Institute & University of withdrawal from the program is financially responsible for all tuition and fees charged for the complete term/session. Tuition is not prorated for coursework with earned academic credit. Refunds are determined by the effective date of a withdrawal. Tuition is adjusted when students withdraw completely from the program. The amount of the refund, if applicable, will be determined by the effective date of the withdrawal per the Schedule of Refunds. To view the appropriate refund and registration policies see this web page: <u>https://myunion.edu/current-</u> students/financial-resources/

Student Signature

Employee Signature:

Date



Los Angeles, CA 90045

800.861.6400 <u>www.myunion.edu</u>

School Performance Fact Sheet

CALENDAR YEARS 2021 and 2020

Credential/Program Level: Master of Arts in Clinical Mental Health Counseling	
Degree:	Master of Arts
Major:	Clinical Mental Health Counseling
CIP Code:	51.1508
Credits Required:	60
Program Length:	107 Weeks

1. On-Time Completion Rates (Graduation Rates): Includes data for the two calendar years prior to reporting.

Calendar Year	Number of Students Who Began Program	Students Available for Graduation	Number of On-Time Graduates	On-Time Completion Rate
2021	1	1	0	0%
2020	3	3	1	33%

(Student Initial/Date)_____/___

Initial only after you have had sufficient time

to read and understand the information.

2. Job Placement Rates (Includes data for the two calendar years prior to reporting)

Calendar Year	Number of Students Who Began Program	Number of Graduates	Graduates Available for Employment	Graduates Employed in the Field	Placement Rate % Employed in the Field
2021	1	0	0	0	0
2020	3	1	1	0	0

You may obtain from the institution a list of the employment positions determined to be in the field for which a Student received education and training. Please ask your enrollment representative for this information.

(Student Initial/Date)

Initial only after you have had sufficient time to read and understand the information.

3. <u>Gainfully Employed Categories (Includes data for the two calendar years prior to reporting)</u> Part-Time vs. Full-Time Employment

Calendar Year	Graduates Employed in the Field 20-29 Hours Per Week	Graduates Employed in the Field at Least 30 Hours Per Week	Total Graduates Employed in the Field
2021	0	0	0
2020	0	0	0

(Student Initial/Date)____

Initial only after you have had sufficient time to read and understand the information.



4. Single Position vs. Concurrent Aggregated Position

Calendar Year	Graduates Employed in the Field in a Single Position	Graduates Employed in the Field in Concurrent Aggregated Positions	Total Graduates Employed in the Field
2021	0	0	0
2020	0	0	0

(Student Initial/Date)_____/____

Initial only after you have had sufficient time to read and understand the information.

5. Self-Employed/Freelance Positions

Calendar Year	Graduates Employed who are Self- Employed or Working Freelance	Total Graduates Employed in the Field
2021	0	0
2020	0	0

(Student Initial/Date)_____/____

Initial only after you have had sufficient time to read and understand the information.

6. Institutional Employment

Calendar Year	Graduates Employed in the field who are Employed by the Institution, an Employer Owned by the Institution, or an Employer who Shares Ownership with the Institution.	Total Graduates Employed in the Field
2021	0	0
2020	0	0

(Student Initial/Date)_____/_____

Initial only after you have had sufficient time to read and understand the information.

7. License Examination Passage Rates (includes data for the two calendar years prior to reporting)



Los Angeles, CA 90045

800.861.6400 <u>www.myunion.edu</u>

School Performance Fact Sheet

CALENDAR YEARS 2021 and 2020

** Not applicable. UI&U does not offer any programs that prepare for state registration or licensing exams. **

First Available Exam Date	Date Exam Results Announced	Total Graduates Employed in the Field	Number of Graduates in Calendar Year	Number of Graduates Taking Exam	Number Who Passed Exam	Number Who Failed Exam	Passage Rate
NA	NA	NA	NA	NA	NA	NA	NA

(Student Initial/Date) / Initial only after you have had sufficient time to read and understand the information.

8. <u>Salary and Wage Information (Includes data for the two calendar years prior to reporting)</u> Annual Salary and Wages Reported for Graduates Employed in the Field

Calendar Year	Graduates Available for Employment	Graduates Employed in the Field	\$15,000.0 0 - \$20,000.0 0	\$20,0001.0 0 - \$25,000.00	\$25,0001.0 0 - \$30,000.00	\$30,0001.0 0 - \$35,000.00	No Salary Information Reported
2021	0	0	0	0	0	0	0
2020	1	0	0	0	0	0	0

A list of sources used to substantiate salary disclosures is available from the School. Please ask your enrollment representative for this information.

(Student Initial/Date)/_	
Initial only after you have had suffic	cient time
to read and understand the info	ormation.

9. <u>Cost of Educational Program</u>: Estimated Total charges for the program for students completing ontime in **2021 and 2020 = \$53,920.00.** Additional charges may be incurred if the program is not completed on-time.

> (Student Initial/Date)____/___ Initial only after you have had sufficient time to read and understand the information.

10. Federal Student Loan Debt



Los Angeles, CA 90045

800.861.6400 <u>www.myunion.edu</u>

School Performance Fact Sheet CALENDAR YEARS 2021 and 2020

Calendar Year	Most recent three year cohort default rate, as reported by the United States Department of Education. ⁽¹⁾	The percentage of enrolled students in Fall 2021 & Fall 2020 receiving federal student loans to pay for this program. ⁽²⁾	The average amount of federal student loan debt of 2021 & 2020 graduates who took out federal student loans at this institution. ⁽²⁾	The percentage of graduates in 2021 & 2020 who took out federal student loans to pay for this program. (2)
2021	1.4% (FY2019)	100%	\$11,745 (2021) All Undergraduate	0%
2020	1.4% (FY2019)	100%	\$10,332 (2020) All Undergraduate	100%

- (1) The percentage of students who defaulted on their federal student loans is called the Cohort Default Rate (CDR). It shows the percentage of this school's students who were more than 270 days (9 months) behind on their federal student loans within three years of when the first payment was due. This is the most recent CDR reported by the U.S. Department of Education.
- (2) Calculation and data are derived from NCES-IPEDS as reported in the Student Financial Aid Component in the Fall 2020 and Fall 2021 collections, Group 1 (All Undergraduates).

(Student Initial/Date)____/____ Initial only after you have had sufficient time

to read and understand the information.

This fact sheet is filed with the Bureau for Private Postsecondary Education. Regardless of any information you may have relating to completion rates, placement rates, starting salaries, or license exam passage rates, this fact sheet contains the information as calculated pursuant to state law.

Any questions a student may have regarding this fact sheet that have not been satisfactorily answered by the institution may be directed to the Bureau for Private Postsecondary Education at 1747 N. Market Blvd, Suite 225, Sacramento, CA 95834, <u>www.bppe.ca.gov</u>., toll-free telephone number 888-370-7589 or by fax (916) 263-1897.

STUDENT NAME - PRINT

STUDENT e-SIGNATURE

DATE

SCHOOL OFFICIAL e-SIGNATURE

DATE



Definitions

- "Number of Students Who Began the Program" means the number of students who began a program who were scheduled to complete the program within 100% of the published program length within the reporting calendar year and excludes all students who cancelled during the cancellation period.
- "Students Available for Graduation" is the number of students who began the program minus the number of students who have died, been incarcerated, or been called to active military duty.
- "Number of On-time Graduates" is the number of students who completed the program within 100% of the published program length within the reporting calendar year.
- "On-time Completion Rate" is the number of on-time graduates divided by the number of students available for graduation.
- "150% Graduates" is the number of students who completed the program within 150% of the program length (includes on-time graduates).
- "150% Completion Rate" is the number of students who completed the program in the reported calendar year within 150% of the published program length, including on-time graduates, divided by the number of students available for graduation.
- "Graduates Available for Employment" means the number of graduates minus the number of graduates unavailable for employment.
- "Graduates Unavailable for Employment" means the graduates who, after graduation, die, become incarcerated, are called to active military duty, are international students that leave the United States or do not have a visa allowing employment in the United States, or are continuing their education in an accredited or bureau-approved postsecondary institution.
- "Graduates Employed in the Field" means graduates who beginning within six months after a student completes the applicable educational program are gainfully employed, whose employment has been reported, and for whom the institution has documented verification of employment. For occupations for which the state requires passing an examination, the six months period begins after the



announcement of the examination results for the first examination available after a student completes an applicable educational program.

- "Placement Rate Employed in the Field" is calculated by dividing the number of graduates gainfully employed in the field by the number of graduates available for employment.
- "Number of Graduates Taking Exam" is the number of graduates who took the first available exam in the reported calendar year.
- "First Available Exam Date" is the date for the first available exam after a student completed a program.
- "Passage Rate" is calculated by dividing the number of graduates who passed the exam by the number of graduates who took the reported licensing exam.
- "Number Who Passed First Available Exam" is the number of graduates who took and passed the first available licensing exam after completing the program.
- "Salary" is as reported by graduate or graduate's employer.
- "No Salary Information Reported" is the number of graduates for whom, after making reasonable attempts, the school was not able to obtain salary information.



SEPARATE STATEMENT: STUDENT'S RIGHT TO WITHDRAW/CANCEL

Withdrawal and Tuition Refund Policy - A withdrawal is considered to be a complete withdrawal from the university. The date of withdrawal is the earlier of:

- The date the student notifies the university; or
- The ending date of the previous term if the student fails to register for a new term/session; or
- The date the student specifies as the date of withdrawal if this date is after the date of notification.

The withdrawal can be written or verbal and sent directly to either the student's program office or communicated directly to the Registrar's Office. When a student withdraws from the university prior to the end of a term/session all incomplete courses for which the student is currently registered at the time of withdrawal will be recorded as W (withdrawn) on the student's transcript. If the withdrawal is effective at the end of the term/session, the grade as supplied by the evaluating faculty for each course will be posted to the student's transcript. A student who fails to notify Union Institute & University of withdrawal from the program is financially responsible for all tuition and fees charged for the complete term/session. Tuition is not prorated for coursework with earned academic credit. Refunds are determined by the effective date of a withdrawal. Tuition is adjusted when students withdraw completely from the program. The amount of the refund, if applicable, will be determined by the effective date of the withdrawal per the Schedule of Refunds. To view the appropriate refund and registration policies see this web page: https://myunion.edu/current-students/financial-resources/



800.861.6400 www.myunion.edu

School Performance Fact Sheet CALENDAR YEARS 2020 and 2021

Credential/Program Level:	California Teacher Permit Certificate
Degree:	Certificate
Major:	California Teacher Permit
CIP Code:	19.0709
Credits Required:	28
Program Length:	40 Weeks

NEW PROGRAM: This program is new. Therefore, the number of students who graduate, the number of students who are placed, or the starting salary you can earn after finishing the educational program are unknown at this time. Information regarding general salary and placement statistics may be available from government sources or from the institution, but is not equivalent to actual performance data. CEC 94910(e), 5 CCR 74112(b)

The date the program began:	The estimated date of availability for
The date the program began.	two full years of data:
3/2/2020	12/7/2022

Student's Initial's: _____ Date: _____

Initial only after you have had sufficient time to read and understand the information

1. On-Time Completion Rates (Graduation Rates): Includes data for the two calendar years prior to reporting.

Calendar Year	Number of Students Who Began Program	Students Available for Graduation	Number of On-Time Graduates	On-Time Completion Rate
2021	0	0	0	0%
2020	1	0	0	0%

(Student Initial/Date)_____/____

Initial only after you have had sufficient time

to read and understand the information.

2. Job Placement Rates (Includes data for the two calendar years prior to reporting)

Calendar Year	Number of Students Who Began Program	Number of Graduates	Graduates Available for Employment	Graduates Employed in the Field	Placement Rate % Employed in the Field
2021	0	0	0	0	0
2020	1	0	0	0	0

You may obtain from the institution a list of the employment positions determined to be in the field for which a Student received education and training. Please ask your enrollment representative for this information.

(Student Initial/Date)_____/____

Initial only after you have had sufficient time

to read and understand the information.

3. <u>Gainfully Employed Categories (Includes data for the two calendar years prior to reporting)</u> Part-Time vs. Full-Time Employment

Calendar Year	Graduates Employed in the Field 20-29 Hours Per Week	Graduates Employed in the Field at Least 30 Hours Per Week	Total Graduates Employed in the Field	
2021	0	0	0	
2020	0	0	0	

(Student Initial/Date)_____/_

Initial only after you have had sufficient time to read and understand the information.

Revision Date: May 1, 2019 Certificate - CTP

4. Single Position vs. Concurrent Aggregated Position

Calendar Year	Graduates Employed in the Field in a Single Position	Graduates Employed in the Field in Concurrent Aggregated Positions	Total Graduates Employed in the Field
2021	0	0	0
2020	0	0	0

(Student Initial/Date)____/___

Initial only after you have had sufficient time to read and understand the information.

5. Self-Employed/Freelance Positions

Calendar Year	endar Year Graduates Employed who are Self- Employed or Working Freelance Total Gradu	
2021	0	0
2020	0	0

(Student Initial/Date)_____/____

Initial only after you have had sufficient time to read and understand the information.

6. Institutional Employment

Calendar Year	Graduates Employed in the field who are Employed by the Institution, an Employer Owned by the Institution, or an Employer who Shares Ownership with the Institution.	Total Graduates Employed in the Field
2021	0	0
2020	0	0

(Student Initial/Date)____/___ Initial only after you have had sufficient time

to read and understand the information.

7. License Examination Passage Rates (includes data for the two calendar years prior to reporting)

** Not applicable. UI&U does not offer any programs that prepare for state registration or licensing exams. **

First Available Exam Date	Date Exam Results Announced	Total Graduates Employed in the Field	Number of Graduates in Calendar Year	Number of Graduates Taking Exam	Number Who Passed Exam	Number Who Failed Exam	Passage Rate
NA	NA	NA	NA	NA	NA	NA	NA

(Student Initial/Date)____/___/ Initial only after you have had sufficient

Initial only after you have had sufficient time to read and understand the information.

8. <u>Salary and Wage Information (Includes data for the two calendar years prior to reporting)</u> Annual Salary and Wages Reported for Graduates Employed in the Field

Calendar Year	Graduates Available for Employment	Graduates Employed in the Field	\$15,000.00 - \$20,000.00	\$20,0001.0 0 - \$25,000.00	\$25,0001.0 0 - \$30,000.00	\$30,0001.0 0 - \$35,000.00	No Salary Information Reported
2021	0	0	0	0	0	0	0
2020	0	0	0	0	0	0	0

A list of sources used to substantiate salary disclosures is available from the School. Please ask your enrollment representative for this information.

(Student Initial/Date)____/___ Initial only after you have had sufficient time to read and understand the information.

9. <u>Cost of Educational Program</u>: Estimated Total charges for the program for students completing ontime in **2021 and 2020 = .** Additional charges may be incurred if the program is not completed on-time.

> (Student Initial/Date)____/____ Initial only after you have had sufficient time to read and understand the information.

10. Federal Student Loan Debt

Calendar Year	Most recent three year cohort default rate, as reported by the United States Department of Education. ⁽¹⁾	The percentage of enrolled students in Fall 2021 & Fall 2020 receiving federal student loans to pay for this program. ⁽²⁾	The average amount of federal student loan debt of 2021 & 2020 graduates who took out federal student loans at this institution. ⁽²⁾	The percentage of graduates in 2021 & 2020 who took out federal student loans to pay for this program. (2)
2021	1.4% (FY2019)	0%	\$11,745 (2021) All Undergraduate	0%
2020	1.4% (FY2019)	0%	\$10,332 (2020) All Undergraduate	0%

- (1) The percentage of students who defaulted on their federal student loans is called the Cohort Default Rate (CDR). It shows the percentage of this school's students who were more than 270 days (9 months) behind on their federal student loans within three years of when the first payment was due. This is the most recent CDR reported by the U.S. Department of Education.
- (2) Calculation and data are derived from NCES-IPEDS as reported in the Student Financial Aid Component in the Fall 2020 and Fall 2021 collections, Group 1 (All Undergraduates).

This fact sheet is filed with the Bureau for Private Postsecondary Education. Regardless of any information you may have relating to completion rates, placement rates, starting salaries, or license exam passage rates, this fact sheet contains the information as calculated pursuant to state law.

Revision Date: May 1, 2019 *Certificate - CTP* Any questions a student may have regarding this fact sheet that have not been satisfactorily answered by the institution may be directed to the Bureau for Private Postsecondary Education at 1747 N. Market Blvd, Suite 225, Sacramento, CA 95834, <u>www.bppe.ca.gov</u>., toll-free telephone number 888-370-7589 or by fax (916) 263-1897.

STUDENT NAME - PRINT

STUDENT e-SIGNATURE

DATE

SCHOOL OFFICIAL e-SIGNATURE

DATE

Definitions

- "Number of Students Who Began the Program" means the number of students who began a program who were scheduled to complete the program within 100% of the published program length within the reporting calendar year and excludes all students who cancelled during the cancellation period.
- "Students Available for Graduation" is the number of students who began the program minus the number of students who have died, been incarcerated, or been called to active military duty.
- "Number of On-time Graduates" is the number of students who completed the program within 100% of the published program length within the reporting calendar year.
- "On-time Completion Rate" is the number of on-time graduates divided by the number of students available for graduation.
- "150% Graduates" is the number of students who completed the program within 150% of the program length (includes on-time graduates).
- "150% Completion Rate" is the number of students who completed the program in the reported calendar year within 150% of the published program length, including on-time graduates, divided by the number of students available for graduation.
- "Graduates Available for Employment" means the number of graduates minus the number of graduates unavailable for employment.
- "Graduates Unavailable for Employment" means the graduates who, after graduation, die, become incarcerated, are called to active military duty, are international students that leave the United States or do not have a visa allowing employment in the United States, or are continuing their education in an accredited or bureau-approved postsecondary institution.
- "Graduates Employed in the Field" means graduates who beginning within six months after a student completes the applicable educational program are gainfully employed, whose employment has been reported, and for whom the institution has documented verification of employment. For occupations for which the state requires passing an examination, the six months period begins after the announcement of the examination results for the first examination available after a student completes an applicable educational program.
- "Placement Rate Employed in the Field" is calculated by dividing the number of graduates gainfully employed in the field by the number of graduates available for employment.

- "Number of Graduates Taking Exam" is the number of graduates who took the first available exam in the reported calendar year.
- "First Available Exam Date" is the date for the first available exam after a student completed a program.
- "Passage Rate" is calculated by dividing the number of graduates who passed the exam by the number of graduates who took the reported licensing exam.
- "Number Who Passed First Available Exam" is the number of graduates who took and passed the first available licensing exam after completing the program.
- "Salary" is as reported by graduate or graduate's employer.
- "No Salary Information Reported" is the number of graduates for whom, after making reasonable attempts, the school was not able to obtain salary information.

SEPARATE STATEMENT: STUDENT'S RIGHT TO WITHDRAW/CANCEL

Withdrawal and Tuition Refund Policy - A withdrawal is considered to be a complete withdrawal from the university. The date of withdrawal is the earlier of:

- The date the student notifies the university; or
- The ending date of the previous term if the student fails to register for a new term/session; or

• The date the student specifies as the date of withdrawal if this date is after the date of notification. The withdrawal can be written or verbal and sent directly to either the student's program office or communicated directly to the Registrar's Office. When a student withdraws from the university prior to the end of a term/session all incomplete courses for which the student is currently registered at the time of withdrawal will be recorded as W (withdrawn) on the student's transcript. If the withdrawal is effective at the end of the term/session, the grade as supplied by the evaluating faculty for each course will be posted to the student's transcript. A student who fails to notify Union Institute & University of withdrawal from the program is financially responsible for all tuition and fees charged for the complete term/session. Tuition is not prorated for coursework with earned academic credit. Refunds are determined by the effective date of a withdrawal. Tuition is adjusted when students withdraw completely from the program. The amount of the refund, if applicable, will be determined by the effective date of the withdrawal per the Schedule of Refunds. To view the appropriate refund and registration policies see this web page: <u>https://myunion.edu/current-</u> students/financial-resources/

Student Signature

Certificate - CTP

Employee Signature:

Date

Date



800.861.6400 www.myunion.edu

School Performance Fact Sheet CALENDAR YEARS 2020 and 2021

Credential/Program Level:	Certificate in Early Childhood Studies/ Special Education
Degree:	Certificate
Major:	Early Childhood Studies Special Education
CIP Code:	19.0709
Credits Required:	24
Program Length:	48 Weeks

NEW PROGRAM: This program is new. Therefore, the number of students who graduate, the number of students who are placed, or the starting salary you can earn after finishing the educational program are unknown at this time. Information regarding general salary and placement statistics may be available from government sources or from the institution, but is not equivalent to actual performance data. CEC 94910(e), 5 CCR 74112(b)

The date the program began:	The estimated date of availability for
8/31/2020	two full years of data: 8/2/2023

Student's Initial's: _____ Date: _____

Initial only after you have had sufficient time to read and understand the information

1. On-Time Completion Rates (Graduation Rates): Includes data for the two calendar years prior to reporting.

Calendar Year	Number of Students Who Began Program	Students Available for Graduation	Number of On-Time Graduates	On-Time Completion Rate
2021	0	0	0	0%
2020	0	0	0	0%

(Student Initial/Date)_____/____

Initial only after you have had sufficient time

to read and understand the information.

2. Job Placement Rates (Includes data for the two calendar years prior to reporting)

Calendar Year	Number of Students Who Began Program	Number of Graduates	Graduates Available for Employment	Graduates Employed in the Field	Placement Rate % Employed in the Field
2021	0	0	0	0	0
2020	0	0	0	0	0

You may obtain from the institution a list of the employment positions determined to be in the field for which a Student received education and training. Please ask your enrollment representative for this information.

(Student Initial/Date)_____/____

Initial only after you have had sufficient time

to read and understand the information.

3. <u>Gainfully Employed Categories (Includes data for the two calendar years prior to reporting)</u> Part-Time vs. Full-Time Employment

Calendar Year	Graduates Employed in the Field 20-29 Hours Per Week	Graduates Employed in the Field at Least 30 Hours Per Week	Total Graduates Employed in the Field
2021	0	0	0
2020	0	0	0

(Student Initial/Date)_____/_

Initial only after you have had sufficient time

to read and understand the information.

4. Single Position vs. Concurrent Aggregated Position

Calendar Year	Graduates Employed in the Field in a Single Position	Graduates Employed in the Field in Concurrent Aggregated Positions	Total Graduates Employed in the Field
2021	0	0	0
2020	0	0	0

(Student Initial/Date)____/

Initial only after you have had sufficient time to read and understand the information.

5. Self-Employed/Freelance Positions

Calendar Year	Graduates Employed who are Self- Employed or Working Freelance	Total Graduates Employed in the Field
2021	0	0
2020	0	0

(Student Initial/Date)_____/____

Initial only after you have had sufficient time to read and understand the information.

6. Institutional Employment

Calendar Year	Graduates Employed in the field who are Employed by the Institution, an Employer Owned by the Institution, or an Employer who Shares Ownership with the Institution.	Total Graduates Employed in the Field
2021	0	0
2020	0	0

(Student Initial/Date)____/____ Initial only after you have had sufficient time

to read and understand the information.

7. License Examination Passage Rates (includes data for the two calendar years prior to reporting)

** Not applicable. UI&U does not offer any programs that prepare for state registration or licensing exams. **

First Available Exam Date	Date Exam Results Announced	Total Graduates Employed in the Field	Number of Graduates in Calendar Year	Number of Graduates Taking Exam	Number Who Passed Exam	Number Who Failed Exam	Passage Rate
NA	NA	NA	NA	NA	NA	NA	NA

(Student Initial/Date)____/___ Initial only after you have had sufficien

Initial only after you have had sufficient time to read and understand the information.

8. <u>Salary and Wage Information (Includes data for the two calendar years prior to reporting)</u> Annual Salary and Wages Reported for Graduates Employed in the Field

Calendar Year	Graduates Available for Employment	Graduates Employed in the Field	\$15,000.00 - \$20,000.00	\$20,0001.0 0 - \$25,000.00	\$25,0001.0 0 - \$30,000.00	\$30,0001.0 0 - \$35,000.00	No Salary Information Reported
2021	0	0	0	0	0	0	0
2020	0	0	0	0	0	0	0

A list of sources used to substantiate salary disclosures is available from the School. Please ask your enrollment representative for this information.

(Student Initial/Date)____/___ Initial only after you have had sufficient time to read and understand the information.

9. <u>Cost of Educational Program</u>: Estimated Total charges for the program for students completing ontime in **2021 and 2020 = .** Additional charges may be incurred if the program is not completed on-time.

> (Student Initial/Date)____/____ Initial only after you have had sufficient time to read and understand the information.

10. Federal Student Loan Debt

Calendar Year	Most recent three year cohort default rate, as reported by the United States Department of Education. ⁽¹⁾	The percentage of enrolled students in Fall 2021 & Fall 2020 receiving federal student loans to pay for this program. ⁽²⁾	The average amount of federal student loan debt of 2021 & 2020 graduates who took out federal student loans at this institution. ⁽²⁾	The percentage of graduates in 2021 & 2020 who took out federal student loans to pay for this program. (2)
2021	1.4% (FY2019)	0%	\$11,745 (2021) All Undergraduate	0%
2020	1.4% (FY2019)	0%	\$10,332 (2020) All Undergraduate	0%

- (1) The percentage of students who defaulted on their federal student loans is called the Cohort Default Rate (CDR). It shows the percentage of this school's students who were more than 270 days (9 months) behind on their federal student loans within three years of when the first payment was due. This is the most recent CDR reported by the U.S. Department of Education.
- (2) Calculation and data are derived from NCES-IPEDS as reported in the Student Financial Aid Component in the Fall 2020 and Fall 2021 collections, Group 1 (All Undergraduates).

This fact sheet is filed with the Bureau for Private Postsecondary Education. Regardless of any information you may have relating to completion rates, placement rates, starting salaries, or license exam passage rates, this fact sheet contains the information as calculated pursuant to state law.

Revision Date: May 1, 2019 *Certificate - CSE* Any questions a student may have regarding this fact sheet that have not been satisfactorily answered by the institution may be directed to the Bureau for Private Postsecondary Education at 1747 N. Market Blvd, Suite 225, Sacramento, CA 95834, <u>www.bppe.ca.gov</u>., toll-free telephone number 888-370-7589 or by fax (916) 263-1897.

STUDENT NAME - PRINT

STUDENT e-SIGNATURE

DATE

SCHOOL OFFICIAL e-SIGNATURE

DATE

Definitions

- "Number of Students Who Began the Program" means the number of students who began a program who were scheduled to complete the program within 100% of the published program length within the reporting calendar year and excludes all students who cancelled during the cancellation period.
- "Students Available for Graduation" is the number of students who began the program minus the number of students who have died, been incarcerated, or been called to active military duty.
- "Number of On-time Graduates" is the number of students who completed the program within 100% of the published program length within the reporting calendar year.
- "On-time Completion Rate" is the number of on-time graduates divided by the number of students available for graduation.
- "150% Graduates" is the number of students who completed the program within 150% of the program length (includes on-time graduates).
- "150% Completion Rate" is the number of students who completed the program in the reported calendar year within 150% of the published program length, including on-time graduates, divided by the number of students available for graduation.
- "Graduates Available for Employment" means the number of graduates minus the number of graduates unavailable for employment.
- "Graduates Unavailable for Employment" means the graduates who, after graduation, die, become incarcerated, are called to active military duty, are international students that leave the United States or do not have a visa allowing employment in the United States, or are continuing their education in an accredited or bureau-approved postsecondary institution.
- "Graduates Employed in the Field" means graduates who beginning within six months after a student completes the applicable educational program are gainfully employed, whose employment has been reported, and for whom the institution has documented verification of employment. For occupations for which the state requires passing an examination, the six months period begins after the announcement of the examination results for the first examination available after a student completes an applicable educational program.
- "Placement Rate Employed in the Field" is calculated by dividing the number of graduates gainfully employed in the field by the number of graduates available for employment.

- "Number of Graduates Taking Exam" is the number of graduates who took the first available exam in the reported calendar year.
- "First Available Exam Date" is the date for the first available exam after a student completed a program.
- "Passage Rate" is calculated by dividing the number of graduates who passed the exam by the number of graduates who took the reported licensing exam.
- "Number Who Passed First Available Exam" is the number of graduates who took and passed the first available licensing exam after completing the program.
- "Salary" is as reported by graduate or graduate's employer.
- "No Salary Information Reported" is the number of graduates for whom, after making reasonable attempts, the school was not able to obtain salary information.

SEPARATE STATEMENT: STUDENT'S RIGHT TO WITHDRAW/CANCEL

Withdrawal and Tuition Refund Policy - A withdrawal is considered to be a complete withdrawal from the university. The date of withdrawal is the earlier of:

- The date the student notifies the university; or
- The ending date of the previous term if the student fails to register for a new term/session; or

• The date the student specifies as the date of withdrawal if this date is after the date of notification. The withdrawal can be written or verbal and sent directly to either the student's program office or communicated directly to the Registrar's Office. When a student withdraws from the university prior to the end of a term/session all incomplete courses for which the student is currently registered at the time of withdrawal will be recorded as W (withdrawn) on the student's transcript. If the withdrawal is effective at the end of the term/session, the grade as supplied by the evaluating faculty for each course will be posted to the student's transcript. A student who fails to notify Union Institute & University of withdrawal from the program is financially responsible for all tuition and fees charged for the complete term/session. Tuition is not prorated for coursework with earned academic credit. Refunds are determined by the effective date of a withdrawal. Tuition is adjusted when students withdraw completely from the program. The amount of the refund, if applicable, will be determined by the effective date of the withdrawal per the Schedule of Refunds. To view the appropriate refund and registration policies see this web page: <u>https://myunion.edu/current-</u> students/financial-resources/

Student Signature

Employee Signature:

Date

Date



800.861.6400 www.myunion.edu

School Performance Fact Sheet CALENDAR YEARS 2020 and 2021

Credential/Program Level:	Master of Art with a major in Applied Nutrition & Dietetics - Specialization in Human Lactation Studies		
Degree:	MA		
Major:	Applied Nutrition & Dietetics - Specialization in Human Lactation		
CIP Code:	51.3101		
Credits Required:	62		
Program Length:	110 Weeks		

NEW PROGRAM: This program is new. Therefore, the number of students who graduate, the number of students who are placed, or the starting salary you can earn after finishing the educational program are unknown at this time. Information regarding general salary and placement statistics may be available from government sources or from the institution, but is not equivalent to actual performance data. CEC 94910(e), 5 CCR 74112(b)

The date the program began:	The estimated date of availability for
The date the program began.	two full years of data:
3/1/2021	4/9/2025

Student's Initial's: _____ Date: ___

Initial only after you have had sufficient time to read and understand the information

Calendar Year	Number of Students Who Began Program	Students Available for Graduation	Number of On-Time Graduates	On-Time Completion Rate
2021	0	0	0	0%
2020	0	0	0	0%

1. On-Time Completion Rates (Graduation Rates): Includes data for the two calendar years prior to reporting.

(Student Initial/Date)_____

Initial only after you have had sufficient time to read and understand the information.

2. Job Placement Rates (Includes data for the two calendar years prior to reporting)

Calendar Year	Number of Students Who Began Program	Number of Graduates	Graduates Available for Employment	Graduates Employed in the Field	Placement Rate % Employed in the Field
2021	0	0	0	0	0
2020	0	0	0	0	0

You may obtain from the institution a list of the employment positions determined to be in the field for which a Student received education and training. Please ask your enrollment representative for this information.

(Student Initial/Date)_____/____

Initial only after you have had sufficient time to read and understand the information.

3. <u>Gainfully Employed Categories (Includes data for the two calendar years prior to reporting)</u> <u>Part-Time vs. Full-Time Employment</u>

Calendar Year	Graduates Employed in the Field 20-29 Hours Per Week	Graduates Employed in the Field at Least 30 Hours Per Week	Total Graduates Employed in the Field
2021	0	0	0
2020	0	0	0

(Student Initial/Date)_____/__

Initial only after you have had sufficient time to read and understand the information.

4. Single Position vs. Concurrent Aggregated Position

Calendar Year	Graduates Employed in the Field in a Single Position	Graduates Employed in the Field in Concurrent Aggregated Positions	Total Graduates Employed in the Field
2021	0	0	0
2020	0	0	0

(Student Initial/Date)____/____ Initial only after you have had sufficient time

to read and understand the information.

5. <u>Self-Employed/Freelance Positions</u>

Calendar Year	Graduates Employed who are Self- Employed or Working Freelance	Total Graduates Employed in the Field	
2021	0	0	
2020	0	0	

(Student Initial/Date)_____/___

Initial only after you have had sufficient time

to read and understand the information.

6. Institutional Employment

Calendar Year	Graduates Employed in the field who are Employed by the Institution, an Employer Owned by the Institution, or an Employer who Shares Ownership with the Institution.	Total Graduates Employed in the Field
2021	0	0
2020	0	0

(Student Initial/Date)_____/____

Initial only after you have had sufficient time

to read and understand the information.

7. License Examination Passage Rates (includes data for the two calendar years prior to reporting)

** Not applicable. UI&U does not offer any programs that prepare for state registration or licensing exams. **

First Available Exam Date	Date Exam Results Announced	Total Graduates Employed in the Field	Number of Graduates in Calendar Year	Number of Graduates Taking Exam	Number Who Passed Exam	Number Who Failed Exam	Passage Rate
NA	NA	NA	NA	NA	NA	NA	NA

(Student Initial/Date)_____/____

Initial only after you have had sufficient time

to read and understand the information.

8. <u>Salary and Wage Information (Includes data for the two calendar years prior to reporting)</u> Annual Salary and Wages Reported for Graduates Employed in the Field

Calendar Year	Graduates Available for Employment	Graduates Employed in the Field	\$15,000.00 - \$20,000.00	\$20,0001.0 0 - \$25,000.00	\$25,0001.0 0 - \$30,000.00	\$30,0001.0 0 - \$35,000.00	No Salary Information Reported
2021	0	0	0	0	0	0	0
2020	0	0	0	0	0	0	0

A list of sources used to substantiate salary disclosures is available from the School. Please ask your enrollment representative for this information.

(Student Initial/Date)_____ Initial only after you have had sufficient time to read and understand the information.

9. <u>Cost of Educational Program</u>: Estimated Total charges for the program for students completing ontime in **2021 and 2020 = .** Additional charges may be incurred if the program is not completed on-time.

(Student Initial/Date)_____/____

Initial only after you have had sufficient time to read and understand the information.

10. Federal Student Loan Debt

Calendar Year	Most recent three year cohort default rate, as reported by the United States Department of Education. ⁽¹⁾	The percentage of enrolled students in Fall 2021 & Fall 2020 receiving federal student loans to pay for this program. ⁽²⁾	The average amount of federal student loan debt of 2021 & 2020 graduates who took out federal student loans at this institution. ⁽²⁾	The percentage of graduates in 2021 & 2020 who took out federal student loans to pay for this program. (2)
2021	1.4% (FY2019)	0%	\$11,745 (2021) All Undergraduate	0%
2020	1.4% (FY2019)	0%	\$10,332 (2020) All Undergraduate	0%

- (1) The percentage of students who defaulted on their federal student loans is called the Cohort Default Rate (CDR). It shows the percentage of this school's students who were more than 270 days (9 months) behind on their federal student loans within three years of when the first payment was due. This is the most recent CDR reported by the U.S. Department of Education.
- (2) Calculation and data are derived from NCES-IPEDS as reported in the Student Financial Aid Component in the Fall 2020 and Fall 2021 collections, Group 1 (All Undergraduates).

 This fact sheet is filed with the Bureau for Private Postsecondary Education. Regardless of any information you may have relating to completion rates, placement rates, starting salaries, or license exam passage rates, this fact sheet contains the information as calculated pursuant to state law.

Any questions a student may have regarding this fact sheet that have not been satisfactorily answered by the institution may be directed to the Bureau for Private Postsecondary Education at 1747 N. Market Blvd, Suite 225, Sacramento, CA 95834, <u>www.bppe.ca.gov</u>., toll-free telephone number 888-370-7589 or by fax (916) 263-1897.

STUDENT NAME - PRINT

STUDENT e-SIGNATURE

DATE

SCHOOL OFFICIAL e-SIGNATURE

DATE

Definitions

- "Number of Students Who Began the Program" means the number of students who began a program who were scheduled to complete the program within 100% of the published program length within the reporting calendar year and excludes all students who cancelled during the cancellation period.
- "Students Available for Graduation" is the number of students who began the program minus the number of students who have died, been incarcerated, or been called to active military duty.
- "Number of On-time Graduates" is the number of students who completed the program within 100% of the published program length within the reporting calendar year.
- "On-time Completion Rate" is the number of on-time graduates divided by the number of students available for graduation.
- "150% Graduates" is the number of students who completed the program within 150% of the program length (includes on-time graduates).
- "150% Completion Rate" is the number of students who completed the program in the reported calendar year within 150% of the published program length, including on-time graduates, divided by the number of students available for graduation.
- "Graduates Available for Employment" means the number of graduates minus the number of graduates unavailable for employment.
- "Graduates Unavailable for Employment" means the graduates who, after graduation, die, become incarcerated, are called to active military duty, are international students that leave the United States or do not have a visa allowing employment in the United States, or are continuing their education in an accredited or bureau-approved postsecondary institution.
- "Graduates Employed in the Field" means graduates who beginning within six months after a student completes the applicable educational program are gainfully employed, whose employment has been reported, and for whom the institution has documented verification of employment. For occupations for which the state requires passing an examination, the six months period begins after the announcement of the examination results for the first examination available after a student completes an applicable educational program.
- "Placement Rate Employed in the Field" is calculated by dividing the number of graduates gainfully employed in the field by the number of graduates available for employment.

- "Number of Graduates Taking Exam" is the number of graduates who took the first available exam in the reported calendar year.
- "First Available Exam Date" is the date for the first available exam after a student completed a program.
- "Passage Rate" is calculated by dividing the number of graduates who passed the exam by the number of graduates who took the reported licensing exam.
- "Number Who Passed First Available Exam" is the number of graduates who took and passed the first available licensing exam after completing the program.
- "Salary" is as reported by graduate or graduate's employer.
- "No Salary Information Reported" is the number of graduates for whom, after making reasonable attempts, the school was not able to obtain salary information.

SEPARATE STATEMENT: STUDENT'S RIGHT TO WITHDRAW/CANCEL

Withdrawal and Tuition Refund Policy - A withdrawal is considered to be a complete withdrawal from the university. The date of withdrawal is the earlier of:

- The date the student notifies the university; or
- The ending date of the previous term if the student fails to register for a new term/session; or

• The date the student specifies as the date of withdrawal if this date is after the date of notification. The withdrawal can be written or verbal and sent directly to either the student's program office or communicated directly to the Registrar's Office. When a student withdraws from the university prior to the end of a term/session all incomplete courses for which the student is currently registered at the time of withdrawal will be recorded as W (withdrawn) on the student's transcript. If the withdrawal is effective at the end of the term/session, the grade as supplied by the evaluating faculty for each course will be posted to the student's transcript. A student who fails to notify Union Institute & University of withdrawal from the program is financially responsible for all tuition and fees charged for the complete term/session. Tuition is not prorated for coursework with earned academic credit. Refunds are determined by the effective date of a withdrawal. Tuition is adjusted when students withdraw completely from the program. The amount of the refund, if applicable, will be determined by the effective date of the withdrawal per the Schedule of Refunds. To view the appropriate refund and registration policies see this web page: <u>https://myunion.edu/current-</u> students/financial-resources/

Student Signature

Employee Signature:

Date

Date



800.861.6400 www.myunion.edu

School Performance Fact Sheet CALENDAR YEARS 2020 and 2021

Credential/Program Level:	Master of Arts with majors in Applied Nutrition & Dietetics
Degree:	MA
Major:	Applied Nutrition & Dietetics
CIP Code:	24.0101
Credits Required:	47
Program Length:	84 Weeks

NEW PROGRAM: This program is new. Therefore, the number of students who graduate, the number of students who are placed, or the starting salary you can earn after finishing the educational program are unknown at this time. Information regarding general salary and placement statistics may be available from government sources or from the institution, but is not equivalent to actual performance data. CEC 94910(e), 5 CCR 74112(b)

The date the program began:	The estimated date of availability for two full years of data:	
8/31/2020	4/10/2024	

Student's Initial's: _____ Date: _____

Initial only after you have had sufficient time to read and understand the information

1. On-Time Completion Rates (Graduation Rates): Includes data for the two calendar years prior to reporting.

Calendar Year	Number of Students Who Began Program	Students Available for Graduation	Number of On-Time Graduates	On-Time Completion Rate
2021	0	0	0	0%
2020	0	0	0	0%

(Student Initial/Date)_____/____

Initial only after you have had sufficient time

to read and understand the information.

2. Job Placement Rates (Includes data for the two calendar years prior to reporting)

Calendar Year	Number of Students Who Began Program	Number of Graduates	Graduates Available for Employment	Graduates Employed in the Field	Placement Rate % Employed in the Field
2021	0	0	0	0	0
2020	0	0	0	0	0

You may obtain from the institution a list of the employment positions determined to be in the field for which a Student received education and training. Please ask your enrollment representative for this information.

(Student Initial/Date)_____/____

Initial only after you have had sufficient time

to read and understand the information.

3. <u>Gainfully Employed Categories (Includes data for the two calendar years prior to reporting)</u> Part-Time vs. Full-Time Employment

Calendar Year	Graduates Employed in the Field 20-29 Hours Per Week	Graduates Employed in the Field at Least 30 Hours Per Week	Total Graduates Employed in the Field
2021	0	0	0
2020	0	0	0

(Student Initial/Date)_____/_

Initial only after you have had sufficient time to read and understand the information.

to read and understand the information.

4. Single Position vs. Concurrent Aggregated Position

Calendar Year	Graduates Employed in the Field in a Single Position	Graduates Employed in the Field in Concurrent Aggregated Positions	Total Graduates Employed in the Field
2021	0	0	0
2020	0	0	0

(Student Initial/Date)____/

Initial only after you have had sufficient time to read and understand the information.

5. Self-Employed/Freelance Positions

Calendar Year	Graduates Employed who are Self- Employed or Working Freelance	Total Graduates Employed in the Field
2021	0	0
2020	0	0

(Student Initial/Date)_____/____

Initial only after you have had sufficient time to read and understand the information.

6. Institutional Employment

Calendar Year	Graduates Employed in the field who are Employed by the Institution, an Employer Owned by the Institution, or an Employer who Shares Ownership with the Institution.	Total Graduates Employed in the Field
2021	0	0
2020	0	0

(Student Initial/Date)____/___ Initial only after you have had sufficient time

to read and understand the information.

7. License Examination Passage Rates (includes data for the two calendar years prior to reporting)

** Not applicable. UI&U does not offer any programs that prepare for state registration or licensing exams. **

First Available Exam Date	Date Exam Results Announced	Total Graduates Employed in the Field	Number of Graduates in Calendar Year	Number of Graduates Taking Exam	Number Who Passed Exam	Number Who Failed Exam	Passage Rate
NA	NA	NA	NA	NA	NA	NA	NA

(Student Initial/Date)____/____ Initial only after you have had sufficient time

to read and understand the information.

8. <u>Salary and Wage Information (Includes data for the two calendar years prior to reporting)</u> Annual Salary and Wages Reported for Graduates Employed in the Field

Calendar Year	Graduates Available for Employment	Graduates Employed in the Field	\$15,000.00 - \$20,000.00	\$20,0001.0 0 - \$25,000.00	\$25,0001.0 0 - \$30,000.00	\$30,0001.0 0 - \$35,000.00	No Salary Information Reported
2021	0	0	0	0	0	0	0
2020	0	0	0	0	0	0	0

A list of sources used to substantiate salary disclosures is available from the School. Please ask your enrollment representative for this information.

9. <u>Cost of Educational Program</u>: Estimated Total charges for the program for students completing ontime in **2021 and 2020 = .** Additional charges may be incurred if the program is not completed on-time.

> (Student Initial/Date)____/____ Initial only after you have had sufficient time to read and understand the information.

10. Federal Student Loan Debt

Calendar Year	Most recent three year cohort default rate, as reported by the United States Department of Education. ⁽¹⁾	The percentage of enrolled students in Fall 2021 & Fall 2020 receiving federal student loans to pay for this program. ⁽²⁾	The average amount of federal student loan debt of 2021 & 2020 graduates who took out federal student loans at this institution. ⁽²⁾	The percentage of graduates in 2021 & 2020 who took out federal student loans to pay for this program. (2)
2021	1.4% (FY2019)	0%	\$11,745 (2021) All Undergraduate	0%
2020	1.4% (FY2019)	0%	\$10,332 (2020) All Undergraduate	0%

- (1) The percentage of students who defaulted on their federal student loans is called the Cohort Default Rate (CDR). It shows the percentage of this school's students who were more than 270 days (9 months) behind on their federal student loans within three years of when the first payment was due. This is the most recent CDR reported by the U.S. Department of Education.
- (2) Calculation and data are derived from NCES-IPEDS as reported in the Student Financial Aid Component in the Fall 2020 and Fall 2021 collections, Group 1 (All Undergraduates).

(Student Initial/Date)____/___ Initial only after you have had sufficient time to read and understand the information.

This fact sheet is filed with the Bureau for Private Postsecondary Education. Regardless of any information you may have relating to completion rates, placement rates, starting salaries, or license exam passage rates, this fact sheet contains the information as calculated pursuant to state law.

Revision Date: May 1, 2019 MA - DIET Any questions a student may have regarding this fact sheet that have not been satisfactorily answered by the institution may be directed to the Bureau for Private Postsecondary Education at 1747 N. Market Blvd, Suite 225, Sacramento, CA 95834, <u>www.bppe.ca.gov</u>., toll-free telephone number 888-370-7589 or by fax (916) 263-1897.

STUDENT NAME - PRINT

STUDENT e-SIGNATURE

DATE

SCHOOL OFFICIAL e-SIGNATURE

DATE

Definitions

- "Number of Students Who Began the Program" means the number of students who began a program who were scheduled to complete the program within 100% of the published program length within the reporting calendar year and excludes all students who cancelled during the cancellation period.
- "Students Available for Graduation" is the number of students who began the program minus the number of students who have died, been incarcerated, or been called to active military duty.
- "Number of On-time Graduates" is the number of students who completed the program within 100% of the published program length within the reporting calendar year.
- "On-time Completion Rate" is the number of on-time graduates divided by the number of students available for graduation.
- "150% Graduates" is the number of students who completed the program within 150% of the program length (includes on-time graduates).
- "150% Completion Rate" is the number of students who completed the program in the reported calendar year within 150% of the published program length, including on-time graduates, divided by the number of students available for graduation.
- "Graduates Available for Employment" means the number of graduates minus the number of graduates unavailable for employment.
- "Graduates Unavailable for Employment" means the graduates who, after graduation, die, become incarcerated, are called to active military duty, are international students that leave the United States or do not have a visa allowing employment in the United States, or are continuing their education in an accredited or bureau-approved postsecondary institution.
- "Graduates Employed in the Field" means graduates who beginning within six months after a student completes the applicable educational program are gainfully employed, whose employment has been reported, and for whom the institution has documented verification of employment. For occupations for which the state requires passing an examination, the six months period begins after the announcement of the examination results for the first examination available after a student completes an applicable educational program.
- "Placement Rate Employed in the Field" is calculated by dividing the number of graduates gainfully employed in the field by the number of graduates available for employment.

- "Number of Graduates Taking Exam" is the number of graduates who took the first available exam in the reported calendar year.
- "First Available Exam Date" is the date for the first available exam after a student completed a program.
- "Passage Rate" is calculated by dividing the number of graduates who passed the exam by the number of graduates who took the reported licensing exam.
- "Number Who Passed First Available Exam" is the number of graduates who took and passed the first available licensing exam after completing the program.
- "Salary" is as reported by graduate or graduate's employer.
- "No Salary Information Reported" is the number of graduates for whom, after making reasonable attempts, the school was not able to obtain salary information.

SEPARATE STATEMENT: STUDENT'S RIGHT TO WITHDRAW/CANCEL

Withdrawal and Tuition Refund Policy - A withdrawal is considered to be a complete withdrawal from the university. The date of withdrawal is the earlier of:

- The date the student notifies the university; or
- The ending date of the previous term if the student fails to register for a new term/session; or

• The date the student specifies as the date of withdrawal if this date is after the date of notification. The withdrawal can be written or verbal and sent directly to either the student's program office or communicated directly to the Registrar's Office. When a student withdraws from the university prior to the end of a term/session all incomplete courses for which the student is currently registered at the time of withdrawal will be recorded as W (withdrawn) on the student's transcript. If the withdrawal is effective at the end of the term/session, the grade as supplied by the evaluating faculty for each course will be posted to the student's transcript. A student who fails to notify Union Institute & University of withdrawal from the program is financially responsible for all tuition and fees charged for the complete term/session. Tuition is not prorated for coursework with earned academic credit. Refunds are determined by the effective date of a withdrawal. Tuition is adjusted when students withdraw completely from the program. The amount of the refund, if applicable, will be determined by the effective date of the withdrawal per the Schedule of Refunds. To view the appropriate refund and registration policies see this web page: <u>https://myunion.edu/current-</u> students/financial-resources/

Student Signature

Employee Signature:

Date

Date



800.861.6400 www.myunion.edu

School Performance Fact Sheet

CALENDAR YEARS 2020 and 2021

Credential/Program Level:	Doctor of Education with majors in Educational Leadership (Pre K-12) and Higher Education.
Degree:	Ed.D.
Major:	Educational Leadership (Pre K-12) and Higher Education.
CIP Code:	13.0406/13.0401
Credits Required:	66
Program Length:	117 Weeks

NEW PROGRAM: This program is new. Therefore, the number of students who graduate, the number of students who are placed, or the starting salary you can earn after finishing the educational program are unknown at this time. Information regarding general salary and placement statistics may be available from government sources or from the institution, but is not equivalent to actual performance data. CEC 94910(e), 5 CCR 74112(b)

The date the program began:	The estimated date of availability for two full years of data:
3/1/2021	5/28/2025

Student's Initial's: _____ Date: _____

Initial only after you have had sufficient time to read and understand the information

Calendar Year	Number of Students Who Began Program	Students Available for Graduation	Number of On-Time Graduates	On-Time Completion Rate
2021	0	0	0	0%
2020	0	0	0	0%

1. On-Time Completion Rates (Graduation Rates): Includes data for the two calendar years prior to reporting.

(Student Initial/Date)_____

Initial only after you have had sufficient time to read and understand the information.

2. Job Placement Rates (Includes data for the two calendar years prior to reporting)

Calendar Year	Number of Students Who Began Program	Number of Graduates	Graduates Available for Employment	Graduates Employed in the Field	Placement Rate % Employed in the Field
2021	0	0	0	0	0
2020	0	0	0	0	0

You may obtain from the institution a list of the employment positions determined to be in the field for which a Student received education and training. Please ask your enrollment representative for this information.

(Student Initial/Date)_____/____

Initial only after you have had sufficient time to read and understand the information.

3. <u>Gainfully Employed Categories (Includes data for the two calendar years prior to reporting)</u> <u>Part-Time vs. Full-Time Employment</u>

Calendar Year	Graduates Employed in the Field 20-29 Hours Per Week	Graduates Employed in the Field at Least 30 Hours Per Week	Total Graduates Employed in the Field
2021	0	0	0
2020	0	0	0

(Student Initial/Date)_____/__

Initial only after you have had sufficient time to read and understand the information.

4. Single Position vs. Concurrent Aggregated Position

Calendar Year	Graduates Employed in the Field in a Single Position	Graduates Employed in the Field in Concurrent Aggregated Positions	Total Graduates Employed in the Field
2021	0	0	0
2020	0	0	0

to read and understand the information.

5. <u>Self-Employed/Freelance Positions</u>

Calendar Year	Graduates Employed who are Self- Employed or Working Freelance	Total Graduates Employed in the Field
2021	0	0
2020	0	0

(Student Initial/Date)_____/____

Initial only after you have had sufficient time

to read and understand the information.

6. Institutional Employment

Calendar Year	Graduates Employed in the field who are Employed by the Institution, an Employer Owned by the Institution, or an Employer who Shares Ownership with the Institution.	Total Graduates Employed in the Field
2021	0	0
2020	0	0

(Student Initial/Date)_____/____

Initial only after you have had sufficient time

to read and understand the information.

7. License Examination Passage Rates (includes data for the two calendar years prior to reporting)

** Not applicable. UI&U does not offer any programs that prepare for state registration or licensing exams. **

First Available Exam Date	Date Exam Results Announced	Total Graduates Employed in the Field	Number of Graduates in Calendar Year	Number of Graduates Taking Exam	Number Who Passed Exam	Number Who Failed Exam	Passage Rate
NA	NA	NA	NA	NA	NA	NA	NA

(Student Initial/Date)_____/____

Initial only after you have had sufficient time

to read and understand the information.

8. <u>Salary and Wage Information (Includes data for the two calendar years prior to reporting)</u> Annual Salary and Wages Reported for Graduates Employed in the Field

Calendar Year	Graduates Available for Employment	Graduates Employed in the Field	\$15,000.00 - \$20,000.00	\$20,0001.0 0 - \$25,000.00	\$25,0001.0 0 - \$30,000.00	\$30,0001.0 0 - \$35,000.00	No Salary Information Reported
2021	0	0	0	0	0	0	0
2020	0	0	0	0	0	0	0

A list of sources used to substantiate salary disclosures is available from the School. Please ask your enrollment representative for this information.

(Student Initial/Date)_____ Initial only after you have had sufficient time to read and understand the information.

9. <u>Cost of Educational Program</u>: Estimated Total charges for the program for students completing ontime in **2021 and 2020 = .** Additional charges may be incurred if the program is not completed on-time.

(Student Initial/Date)_____/____

Initial only after you have had sufficient time to read and understand the information.

10. Federal Student Loan Debt

Calendar Year	Most recent three year cohort default rate, as reported by the United States Department of Education. ⁽¹⁾	The percentage of enrolled students in Fall 2021 & Fall 2020 receiving federal student loans to pay for this program. ⁽²⁾	The average amount of federal student loan debt of 2021 & 2020 graduates who took out federal student loans at this institution. ⁽²⁾	The percentage of graduates in 2021 & 2020 who took out federal student loans to pay for this program. (2)
2021	1.4% (FY2019)	0%	\$11,745 (2021) All Undergraduate	0%
2020	1.4% (FY2019)	0%	\$10,332 (2020) All Undergraduate	0%

- (1) The percentage of students who defaulted on their federal student loans is called the Cohort Default Rate (CDR). It shows the percentage of this school's students who were more than 270 days (9 months) behind on their federal student loans within three years of when the first payment was due. This is the most recent CDR reported by the U.S. Department of Education.
- (2) Calculation and data are derived from NCES-IPEDS as reported in the Student Financial Aid Component in the Fall 2020 and Fall 2021 collections, Group 1 (All Undergraduates).

 This fact sheet is filed with the Bureau for Private Postsecondary Education. Regardless of any information you may have relating to completion rates, placement rates, starting salaries, or license exam passage rates, this fact sheet contains the information as calculated pursuant to state law.

Any questions a student may have regarding this fact sheet that have not been satisfactorily answered by the institution may be directed to the Bureau for Private Postsecondary Education at 1747 N. Market Blvd, Suite 225, Sacramento, CA 95834, <u>www.bppe.ca.gov</u>., toll-free telephone number 888-370-7589 or by fax (916) 263-1897.

STUDENT NAME - PRINT

STUDENT e-SIGNATURE

DATE

SCHOOL OFFICIAL e-SIGNATURE

DATE

Definitions

- "Number of Students Who Began the Program" means the number of students who began a program who were scheduled to complete the program within 100% of the published program length within the reporting calendar year and excludes all students who cancelled during the cancellation period.
- "Students Available for Graduation" is the number of students who began the program minus the number of students who have died, been incarcerated, or been called to active military duty.
- "Number of On-time Graduates" is the number of students who completed the program within 100% of the published program length within the reporting calendar year.
- "On-time Completion Rate" is the number of on-time graduates divided by the number of students available for graduation.
- "150% Graduates" is the number of students who completed the program within 150% of the program length (includes on-time graduates).
- "150% Completion Rate" is the number of students who completed the program in the reported calendar year within 150% of the published program length, including on-time graduates, divided by the number of students available for graduation.
- "Graduates Available for Employment" means the number of graduates minus the number of graduates unavailable for employment.
- "Graduates Unavailable for Employment" means the graduates who, after graduation, die, become incarcerated, are called to active military duty, are international students that leave the United States or do not have a visa allowing employment in the United States, or are continuing their education in an accredited or bureau-approved postsecondary institution.
- "Graduates Employed in the Field" means graduates who beginning within six months after a student completes the applicable educational program are gainfully employed, whose employment has been reported, and for whom the institution has documented verification of employment. For occupations for which the state requires passing an examination, the six months period begins after the announcement of the examination results for the first examination available after a student completes an applicable educational program.
- "Placement Rate Employed in the Field" is calculated by dividing the number of graduates gainfully employed in the field by the number of graduates available for employment.

- "Number of Graduates Taking Exam" is the number of graduates who took the first available exam in the reported calendar year.
- "First Available Exam Date" is the date for the first available exam after a student completed a program.
- "Passage Rate" is calculated by dividing the number of graduates who passed the exam by the number of graduates who took the reported licensing exam.
- "Number Who Passed First Available Exam" is the number of graduates who took and passed the first available licensing exam after completing the program.
- "Salary" is as reported by graduate or graduate's employer.
- "No Salary Information Reported" is the number of graduates for whom, after making reasonable attempts, the school was not able to obtain salary information.

SEPARATE STATEMENT: STUDENT'S RIGHT TO WITHDRAW/CANCEL

Withdrawal and Tuition Refund Policy - A withdrawal is considered to be a complete withdrawal from the university. The date of withdrawal is the earlier of:

- The date the student notifies the university; or
- The ending date of the previous term if the student fails to register for a new term/session; or

• The date the student specifies as the date of withdrawal if this date is after the date of notification. The withdrawal can be written or verbal and sent directly to either the student's program office or communicated directly to the Registrar's Office. When a student withdraws from the university prior to the end of a term/session all incomplete courses for which the student is currently registered at the time of withdrawal will be recorded as W (withdrawn) on the student's transcript. If the withdrawal is effective at the end of the term/session, the grade as supplied by the evaluating faculty for each course will be posted to the student's transcript. A student who fails to notify Union Institute & University of withdrawal from the program is financially responsible for all tuition and fees charged for the complete term/session. Tuition is not prorated for coursework with earned academic credit. Refunds are determined by the effective date of a withdrawal. Tuition is adjusted when students withdraw completely from the program. The amount of the refund, if applicable, will be determined by the effective date of the withdrawal per the Schedule of Refunds. To view the appropriate refund and registration policies see this web page: <u>https://myunion.edu/current-</u> students/financial-resources/

Student Signature

Employee Signature:

Date

Date



Los Angeles, CA 90045

800.861.6400 <u>www.myunion.edu</u>

School Performance Fact Sheet

CALENDAR YEARS 2021 and 2020

Credential/Program Level:	Bachelor of Science with a major in Emergency Services
Credential/Program Level.	Management
Degree:	Bachelor of Science
Major:	Emergency Services Management
CIP Code:	43.0302
Credits Required:	120
Program Length:	160 Weeks

1. On-Time Completion Rates (Graduation Rates): Includes data for the two calendar years prior to reporting.

Calendar Year	Number of Students Who Began Program	Students Available for Graduation	Number of On-Time Graduates	On-Time Completion Rate
2021	10	10	8	80%
2020	10	10	8	80%

(Student Initial/Date)_____/___

Initial only after you have had sufficient time

to read and understand the information.

2. Job Placement Rates (Includes data for the two calendar years prior to reporting)

Calendar Year	Number of Students Who Began Program	Number of Graduates	Graduates Available for Employment	Graduates Employed in the Field	Placement Rate % Employed in the Field
2021	10	8	8	0	0
2020	10	8	8	0	0

You may obtain from the institution a list of the employment positions determined to be in the field for which a Student received education and training. Please ask your enrollment representative for this information.

(Student Initial/Date)_____

Initial only after you have had sufficient time

to read and understand the information.

3. <u>Gainfully Employed Categories (Includes data for the two calendar years prior to reporting)</u> <u>Part-Time vs. Full-Time Employment</u>

Calendar Year	Graduates Employed in the Field 20-29 Hours Per Week	Graduates Employed in the Field at Least 30 Hours Per Week	Total Graduates Employed in the Field
2021	0	0	0
2020	0	0	0

(Student Initial/Date)____/

Initial only after you have had sufficient time



to read and understand the information.

4. Single Position vs. Concurrent Aggregated Position

Calendar Year	Graduates Employed in the Field in a Single Position	Graduates Employed in the Field in Concurrent Aggregated Positions	Total Graduates Employed in the Field
2021	0	0	0
2020	0	0	0

(Student Initial/Date) /

Initial only after you have had sufficient time

to read and understand the information.

5. <u>Self-Employed/Freelance Positions</u>

Calendar Year	Graduates Employed who are Self- Employed or Working Freelance	Total Graduates Employed in the Field
2021	0	0
2020	0	0

(Student Initial/Date)_____

Initial only after you have had sufficient time to read and understand the information.

6. Institutional Employment

Calendar Year	Graduates Employed in the field who are Employed by the Institution, an Employer Owned by the Institution, or an Employer who Shares Ownership with the Institution.	Total Graduates Employed in the Field
2021	0	0
2020	0	0

(Student Initial/Date)____/___ Initial only after you have had sufficient time to read and understand the information.



800.861.6400 www.myunion.edu

School Performance Fact Sheet

CALENDAR YEARS 2021 and 2020

7. License Examination Passage Rates (includes data for the two calendar years prior to reporting)

** Not applicable. UI&U does not offer any programs that prepare for state registration or licensing exams. **

First Available Exam Date	Date Exam Results Announced	Total Graduates Employed in the Field	Number of Graduates in Calendar Year	Number of Graduates Taking Exam	Number Who Passed Exam	Number Who Failed Exam	Passage Rate
NA	NA	NA	NA	NA	NA	NA	NA

(Student Initial/Date) / / Initial only after you have had sufficient time

to read and understand the information.

8. <u>Salary and Wage Information (Includes data for the two calendar years prior to reporting)</u> Annual Salary and Wages Reported for Graduates Employed in the Field

Calendar Year	Graduates Available for Employment	Graduates Employed in the Field	\$15,000.0 0 - \$20,000.0 0	0 -	\$25,0001.0 0 - \$30,000.00	0 -	No Salary Information Reported
2021	8	0	0	0	0	0	0
2020	8	0	0	0	0	0	0

A list of sources used to substantiate salary disclosures is available from the School. Please ask your enrollment representative for this information.

(Student Initial/Date)___/____/ Initial only after you have had sufficient time to read and understand the information.

9. <u>Cost of Educational Program</u>: Estimated Total charges for the program for students completing ontime in **2021 and 2020 = \$72,200.00.** Additional charges may be incurred if the program is not completed on-time.

> (Student Initial/Date)____/___ Initial only after you have had sufficient time to read and understand the information.



School Performance Fact Sheet CALENDAR YEARS 2021 and 2020

10. Federal Student Loan Debt

Calendar Year	Most recent three year cohort default rate, as reported by the United States Department of Education. ⁽¹⁾	The percentage of enrolled students in Fall 2021 & Fall 2020 receiving federal student loans to pay for this program. ⁽²⁾	The average amount of federal student loan debt of 2021 & 2020 graduates who took out federal student loans at this institution. ⁽²⁾	The percentage of graduates in 2021 & 2020 who took out federal student loans to pay for this program. (2)	
2021	1.4% (FY2019) 0%		\$11,745 (2021) All Undergraduate	0%	
2020	2020 1.4% (FY2019)		\$10,332 (2020) All Undergraduate	50%	

- (1) The percentage of students who defaulted on their federal student loans is called the Cohort Default Rate (CDR). It shows the percentage of this school's students who were more than 270 days (9 months) behind on their federal student loans within three years of when the first payment was due. This is the most recent CDR reported by the U.S. Department of Education.
- (2) Calculation and data are derived from NCES-IPEDS as reported in the Student Financial Aid Component in the Fall 2020 and Fall 2021 collections, Group 1 (All Undergraduates).

(Student Initial/Date)____/___ Initial only after you have had sufficient time to read and understand the information.

This fact sheet is filed with the Bureau for Private Postsecondary Education. Regardless of any information you may have relating to completion rates, placement rates, starting salaries, or license exam passage rates, this fact sheet contains the information as calculated pursuant to state law.

Any questions a student may have regarding this fact sheet that have not been satisfactorily answered by the institution may be directed to the Bureau for Private Postsecondary Education at 1747 N. Market Blvd, Suite 225, Sacramento, CA 95834, <u>www.bppe.ca.gov</u>., toll-free telephone number 888-370-7589 or by fax (916) 263-1897.

STUDENT NAME - PRINT

STUDENT e-SIGNATURE

DATE

DATE

SCHOOL OFFICIAL e-SIGNATURE

Revision Date: Nov. 17, 2022 BS-ESM



Definitions

- "Number of Students Who Began the Program" means the number of students who began a program who were scheduled to complete the program within 100% of the published program length within the reporting calendar year and excludes all students who cancelled during the cancellation period.
- "Students Available for Graduation" is the number of students who began the program minus the number of students who have died, been incarcerated, or been called to active military duty.
- "Number of On-time Graduates" is the number of students who completed the program within 100% of the published program length within the reporting calendar year.
- "On-time Completion Rate" is the number of on-time graduates divided by the number of students available for graduation.
- "150% Graduates" is the number of students who completed the program within 150% of the program length (includes on-time graduates).
- "150% Completion Rate" is the number of students who completed the program in the reported calendar year within 150% of the published program length, including on-time graduates, divided by the number of students available for graduation.
- "Graduates Available for Employment" means the number of graduates minus the number of graduates unavailable for employment.
- "Graduates Unavailable for Employment" means the graduates who, after graduation, die, become incarcerated, are called to active military duty, are international students that leave the United States or do not have a visa allowing employment in the United States, or are continuing their education in an accredited or bureau-approved postsecondary institution.
- "Graduates Employed in the Field" means graduates who beginning within six months after a student completes the applicable educational program are gainfully employed, whose employment has been reported, and for whom the institution has documented verification of employment. For occupations for which the state requires passing an examination, the six months period begins after the



announcement of the examination results for the first examination available after a student completes an applicable educational program.

- "Placement Rate Employed in the Field" is calculated by dividing the number of graduates gainfully employed in the field by the number of graduates available for employment.
- "Number of Graduates Taking Exam" is the number of graduates who took the first available exam in the reported calendar year.
- "First Available Exam Date" is the date for the first available exam after a student completed a program.
- "Passage Rate" is calculated by dividing the number of graduates who passed the exam by the number of graduates who took the reported licensing exam.
- "Number Who Passed First Available Exam" is the number of graduates who took and passed the first available licensing exam after completing the program.
- "Salary" is as reported by graduate or graduate's employer.
- "No Salary Information Reported" is the number of graduates for whom, after making reasonable attempts, the school was not able to obtain salary information.



SEPARATE STATEMENT: STUDENT'S RIGHT TO WITHDRAW/CANCEL

Withdrawal and Tuition Refund Policy - A withdrawal is considered to be a complete withdrawal from the university. The date of withdrawal is the earlier of:

- The date the student notifies the university; or
- The ending date of the previous term if the student fails to register for a new term/session; or
- The date the student specifies as the date of withdrawal if this date is after the date of notification.

The withdrawal can be written or verbal and sent directly to either the student's program office or communicated directly to the Registrar's Office. When a student withdraws from the university prior to the end of a term/session all incomplete courses for which the student is currently registered at the time of withdrawal will be recorded as W (withdrawn) on the student's transcript. If the withdrawal is effective at the end of the term/session, the grade as supplied by the evaluating faculty for each course will be posted to the student's transcript. A student who fails to notify Union Institute & University of withdrawal from the program is financially responsible for all tuition and fees charged for the complete term/session. Tuition is not prorated for coursework with earned academic credit. Refunds are determined by the effective date of a withdrawal. Tuition is adjusted when students withdraw completely from the program. The amount of the refund, if applicable, will be determined by the effective date of the withdrawal per the Schedule of Refunds. To view the appropriate refund and registration policies see this web page: https://myunion.edu/current-students/financial-resources/



800.861.6400 www.myunion.edu

School Performance Fact Sheet CALENDAR YEARS 2020 and 2021

Credential/Program Level:	Master of Science in Health Care Leadership
Degree:	MS
Major:	Health Care Leadership
CIP Code:	51.0701
Credits Required:	36
Program Length:	48 Weeks

NEW PROGRAM: This program is new. Therefore, the number of students who graduate, the number of students who are placed, or the starting salary you can earn after finishing the educational program are unknown at this time. Information regarding general salary and placement statistics may be available from government sources or from the institution, but is not equivalent to actual performance data. CEC 94910(e), 5 CCR 74112(b)

The date the program began:	The estimated date of availability for two full years of data:
9/3/2019	8/4/2022

Student's Initial's: _____ Date: _____

Initial only after you have had sufficient time to read and understand the information

1. On-Time Completion Rates (Graduation Rates): Includes data for the two calendar years prior to reporting.

Calendar Year	Number of Students Who Began Program	Students Available for Graduation	Number of On-Time Graduates	On-Time Completion Rate	
2021	0	0	0	0%	
2020	0	0	0	0%	

(Student Initial/Date)_____/____

Initial only after you have had sufficient time

to read and understand the information.

2. Job Placement Rates (Includes data for the two calendar years prior to reporting)

Calendar Year	Number of Students Who Began Program	Number of Graduates	Graduates Available for Employment	Graduates Employed in the Field	Placement Rate % Employed in the Field
2021	0	0	0	0	0
2020	0	0	0	0	0

You may obtain from the institution a list of the employment positions determined to be in the field for which a Student received education and training. Please ask your enrollment representative for this information.

(Student Initial/Date)_____/____

Initial only after you have had sufficient time

to read and understand the information.

3. <u>Gainfully Employed Categories (Includes data for the two calendar years prior to reporting)</u> Part-Time vs. Full-Time Employment

Calendar Year	Graduates Employed in the Field 20-29 Hours Per Week	Graduates Employed in the Field at Least 30 Hours Per Week	Total Graduates Employed in the Field
2021	0	0	0
2020	0	0	0

(Student Initial/Date)_____/_

Initial only after you have had sufficient time to read and understand the information.

to read and understand the information.

4. Single Position vs. Concurrent Aggregated Position

Calendar Year	Graduates Employed in the Field in a Single Position	Graduates Employed in the Field in Concurrent Aggregated Positions	Total Graduates Employed in the Field
2021	0	0	0
2020	0	0	0

(Student Initial/Date)____/___

Initial only after you have had sufficient time to read and understand the information.

5. Self-Employed/Freelance Positions

Calendar Year	Graduates Employed who are Self- Employed or Working Freelance	Total Graduates Employed in the Field
2021	0	0
2020	0	0

(Student Initial/Date)_____/____

Initial only after you have had sufficient time to read and understand the information.

6. Institutional Employment

Calendar Year	Graduates Employed in the field who are Employed by the Institution, an Employer Owned by the Institution, or an Employer who Shares Ownership with the Institution.	Total Graduates Employed in the Field		
2021	0	0		
2020	0	0		

(Student Initial/Date)____/____ Initial only after you have had sufficient time

to read and understand the information.

7. License Examination Passage Rates (includes data for the two calendar years prior to reporting)

** Not applicable. UI&U does not offer any programs that prepare for state registration or licensing exams. **

First Available Exam Date	Date Exam Results Announced	Total Graduates Employed in the Field	Number of Graduates in Calendar Year	Number of Graduates Taking Exam	Number Who Passed Exam	Number Who Failed Exam	Passage Rate
NA	NA	NA	NA	NA	NA	NA	NA

(Student Initial/Date)____/____ Initial only after you have had sufficient time

to read and understand the information.

8. <u>Salary and Wage Information (Includes data for the two calendar years prior to reporting)</u> Annual Salary and Wages Reported for Graduates Employed in the Field

Calendar Year	Graduates Available for Employment	Graduates Employed in the Field	\$15,000.00 - \$20,000.00	\$20,0001.0 0 - \$25,000.00	\$25,0001.0 0 - \$30,000.00	\$30,0001.0 0 - \$35,000.00	No Salary Information Reported
2021	0	0	0	0	0	0	0
2020	0	0	0	0	0	0	0

A list of sources used to substantiate salary disclosures is available from the School. Please ask your enrollment representative for this information.

9. <u>Cost of Educational Program</u>: Estimated Total charges for the program for students completing ontime in **2021 and 2020 = .** Additional charges may be incurred if the program is not completed on-time.

> (Student Initial/Date)____/____ Initial only after you have had sufficient time to read and understand the information.

10. Federal Student Loan Debt

Calendar Year	Most recent three year cohort default rate, as reported by the United States Department of Education. ⁽¹⁾	The percentage of enrolled students in Fall 2021 & Fall 2020 receiving federal student loans to pay for this program. ⁽²⁾	The average amount of federal student loan debt of 2021 & 2020 graduates who took out federal student loans at this institution. ⁽²⁾	The percentage of graduates in 2021 & 2020 who took out federal student loans to pay for this program. (2)
2021	1.4% (FY2019)	0%	\$11,745 (2021) All Undergraduate	0%
2020	1.4% (FY2019)	0%	\$10,332 (2020) All Undergraduate	0%

- (1) The percentage of students who defaulted on their federal student loans is called the Cohort Default Rate (CDR). It shows the percentage of this school's students who were more than 270 days (9 months) behind on their federal student loans within three years of when the first payment was due. This is the most recent CDR reported by the U.S. Department of Education.
- (2) Calculation and data are derived from NCES-IPEDS as reported in the Student Financial Aid Component in the Fall 2020 and Fall 2021 collections, Group 1 (All Undergraduates).

This fact sheet is filed with the Bureau for Private Postsecondary Education. Regardless of any information you may have relating to completion rates, placement rates, starting salaries, or license exam passage rates, this fact sheet contains the information as calculated pursuant to state law.

Any questions a student may have regarding this fact sheet that have not been satisfactorily answered by the institution may be directed to the Bureau for Private Postsecondary Education at 1747 N. Market Blvd, Suite 225, Sacramento, CA 95834, <u>www.bppe.ca.gov</u>., toll-free telephone number 888-370-7589 or by fax (916) 263-1897.

STUDENT NAME - PRINT

STUDENT e-SIGNATURE

DATE

SCHOOL OFFICIAL e-SIGNATURE

DATE

Definitions

- "Number of Students Who Began the Program" means the number of students who began a program who were scheduled to complete the program within 100% of the published program length within the reporting calendar year and excludes all students who cancelled during the cancellation period.
- "Students Available for Graduation" is the number of students who began the program minus the number of students who have died, been incarcerated, or been called to active military duty.
- "Number of On-time Graduates" is the number of students who completed the program within 100% of the published program length within the reporting calendar year.
- "On-time Completion Rate" is the number of on-time graduates divided by the number of students available for graduation.
- "150% Graduates" is the number of students who completed the program within 150% of the program length (includes on-time graduates).
- "150% Completion Rate" is the number of students who completed the program in the reported calendar year within 150% of the published program length, including on-time graduates, divided by the number of students available for graduation.
- "Graduates Available for Employment" means the number of graduates minus the number of graduates unavailable for employment.
- "Graduates Unavailable for Employment" means the graduates who, after graduation, die, become incarcerated, are called to active military duty, are international students that leave the United States or do not have a visa allowing employment in the United States, or are continuing their education in an accredited or bureau-approved postsecondary institution.
- "Graduates Employed in the Field" means graduates who beginning within six months after a student completes the applicable educational program are gainfully employed, whose employment has been reported, and for whom the institution has documented verification of employment. For occupations for which the state requires passing an examination, the six months period begins after the announcement of the examination results for the first examination available after a student completes an applicable educational program.
- "Placement Rate Employed in the Field" is calculated by dividing the number of graduates gainfully employed in the field by the number of graduates available for employment.

- "Number of Graduates Taking Exam" is the number of graduates who took the first available exam in the reported calendar year.
- "First Available Exam Date" is the date for the first available exam after a student completed a program.
- "Passage Rate" is calculated by dividing the number of graduates who passed the exam by the number of graduates who took the reported licensing exam.
- "Number Who Passed First Available Exam" is the number of graduates who took and passed the first available licensing exam after completing the program.
- "Salary" is as reported by graduate or graduate's employer.
- "No Salary Information Reported" is the number of graduates for whom, after making reasonable attempts, the school was not able to obtain salary information.

SEPARATE STATEMENT: STUDENT'S RIGHT TO WITHDRAW/CANCEL

Withdrawal and Tuition Refund Policy - A withdrawal is considered to be a complete withdrawal from the university. The date of withdrawal is the earlier of:

- The date the student notifies the university; or
- The ending date of the previous term if the student fails to register for a new term/session; or

• The date the student specifies as the date of withdrawal if this date is after the date of notification. The withdrawal can be written or verbal and sent directly to either the student's program office or communicated directly to the Registrar's Office. When a student withdraws from the university prior to the end of a term/session all incomplete courses for which the student is currently registered at the time of withdrawal will be recorded as W (withdrawn) on the student's transcript. If the withdrawal is effective at the end of the term/session, the grade as supplied by the evaluating faculty for each course will be posted to the student's transcript. A student who fails to notify Union Institute & University of withdrawal from the program is financially responsible for all tuition and fees charged for the complete term/session. Tuition is not prorated for coursework with earned academic credit. Refunds are determined by the effective date of a withdrawal. Tuition is adjusted when students withdraw completely from the program. The amount of the refund, if applicable, will be determined by the effective date of the withdrawal per the Schedule of Refunds. To view the appropriate refund and registration policies see this web page: <u>https://myunion.edu/current-</u> students/financial-resources/

Student Signature

Employee Signature:

Date

Date



Los Angeles, CA 90045

800.861.6400 <u>www.myunion.edu</u>

School Performance Fact Sheet

CALENDAR YEARS 2021 and 2020

Credential/Program Level:	Health Education Certificate
Degree:	Certificate
Major:	Health Education
CIP Code:	51.2207
Credits Required:	15
Program Length:	40 Weeks

1. On-Time Completion Rates (Graduation Rates): Includes data for the two calendar years prior to reporting.

Calendar Year	Number of Students Who Began Program	Students Available for Graduation	Number of On-Time Graduates	On-Time Completion Rate
2021	1	1	0	0%
2020	1	1	0	0%

(Student Initial/Date)_____/__

Initial only after you have had sufficient time

to read and understand the information.

2. Job Placement Rates (Includes data for the two calendar years prior to reporting)

Calendar Year	Number of Students Who Began Program	Number of Graduates	Graduates Available for Employment	Graduates Employed in the Field	Placement Rate % Employed in the Field
2021	1	0	0	0	0
2020	1	0	0	0	0

You may obtain from the institution a list of the employment positions determined to be in the field for which a Student received education and training. Please ask your enrollment representative for this information.

(Student Initial/Date)

Initial only after you have had sufficient time to read and understand the information.

3. <u>Gainfully Employed Categories (Includes data for the two calendar years prior to reporting)</u> Part-Time vs. Full-Time Employment

Calendar Year	Graduates Employed in the Field 20-29 Hours Per Week	Graduates Employed in the Field at Least 30 Hours Per Week	Total Graduates Employed in the Field
2021	0	0	0
2020	0	0	0

(Student Initial/Date)____

Initial only after you have had sufficient time to read and understand the information.



4. Single Position vs. Concurrent Aggregated Position

Calendar Year	Graduates Employed in the Field in a Single Position	Graduates Employed in the Field in Concurrent Aggregated Positions	Total Graduates Employed in the Field
2021	0	0	0
2020	0	0	0

(Student Initial/Date)_____/____

Initial only after you have had sufficient time to read and understand the information.

5. Self-Employed/Freelance Positions

Calendar Year	Graduates Employed who are Self- Employed or Working Freelance	Total Graduates Employed in the Field
2021	0	0
2020	0	0

(Student Initial/Date)_____/____

Initial only after you have had sufficient time to read and understand the information.

6. Institutional Employment

Calendar Year	Graduates Employed in the field who are Employed by the Institution, an Employer Owned by the Institution, or an Employer who Shares Ownership with the Institution.	Total Graduates Employed in the Field
2021	0	0
2020	0	0

(Student Initial/Date)_____/_____

Initial only after you have had sufficient time to read and understand the information.

7. License Examination Passage Rates (includes data for the two calendar years prior to reporting)



Los Angeles, CA 90045

800.861.6400 <u>www.myunion.edu</u>

School Performance Fact Sheet

CALENDAR YEARS 2021 and 2020

** Not applicable. UI&U does not offer any programs that prepare for state registration or licensing exams. **

First Available Exam Date	Date Exam Results Announced	Total Graduates Employed in the Field	Number of Graduates in Calendar Year	Number of Graduates Taking Exam	Number Who Passed Exam	Number Who Failed Exam	Passage Rate
NA	NA	NA	NA	NA	NA	NA	NA

(Student Initial/Date) / Initial only after you have had sufficient time to read and understand the information.

8. <u>Salary and Wage Information (Includes data for the two calendar years prior to reporting)</u> Annual Salary and Wages Reported for Graduates Employed in the Field

Calendar Year	Graduates Available for Employment	Graduates Employed in the Field	\$15,000.0 0 - \$20,000.0 0	0 -	\$25,0001.0 0 - \$30,000.00	0 -	No Salary Information Reported
2021	0	0	0	0	0	0	0
2020	0	0	0	0	0	0	0

A list of sources used to substantiate salary disclosures is available from the School. Please ask your enrollment representative for this information.

(Student Initial/Date)//	
Initial only after you have had sufficient time	
to read and understand the information.	

9. <u>Cost of Educational Program</u>: Estimated Total charges for the program for students completing ontime in **2021 and 2020 = \$8,964.00**. Additional charges may be incurred if the program is not completed on-time.

> (Student Initial/Date)____/___ Initial only after you have had sufficient time to read and understand the information.

10. Federal Student Loan Debt



Los Angeles, CA 90045

800.861.6400 <u>www.myunion.edu</u>

School Performance Fact Sheet

CALENDAR	YEARS 2021	and 2020

Calendar Year	Most recent three year cohort default rate, as reported by the United States Department of Education. ⁽¹⁾	The percentage of enrolled students in Fall 2021 & Fall 2020 receiving federal student loans to pay for this program. ⁽²⁾	The average amount of federal student loan debt of 2021 & 2020 graduates who took out federal student loans at this institution. ⁽²⁾	The percentage of graduates in 2021 & 2020 who took out federal student loans to pay for this program. (2)
2021	1.4% (FY2019)	100%	\$11,745 (2021) All Undergraduate	100%
2020	1.4% (FY2019)	100%	\$10,332 (2020) All Undergraduate	0%

- (1) The percentage of students who defaulted on their federal student loans is called the Cohort Default Rate (CDR). It shows the percentage of this school's students who were more than 270 days (9 months) behind on their federal student loans within three years of when the first payment was due. This is the most recent CDR reported by the U.S. Department of Education.
- (2) Calculation and data are derived from NCES-IPEDS as reported in the Student Financial Aid Component in the Fall 2020 and Fall 2021 collections, Group 1 (All Undergraduates).

(Student Initial/Date)____/___ Initial only after you have had sufficient time

to read and understand the information.

This fact sheet is filed with the Bureau for Private Postsecondary Education. Regardless of any information you may have relating to completion rates, placement rates, starting salaries, or license exam passage rates, this fact sheet contains the information as calculated pursuant to state law.

Any questions a student may have regarding this fact sheet that have not been satisfactorily answered by the institution may be directed to the Bureau for Private Postsecondary Education at 1747 N. Market Blvd, Suite 225, Sacramento, CA 95834, <u>www.bppe.ca.gov</u>., toll-free telephone number 888-370-7589 or by fax (916) 263-1897.

STUDENT NAME - PRINT

STUDENT e-SIGNATURE

DATE

SCHOOL OFFICIAL e-SIGNATURE

DATE



Definitions

- "Number of Students Who Began the Program" means the number of students who began a program who were scheduled to complete the program within 100% of the published program length within the reporting calendar year and excludes all students who cancelled during the cancellation period.
- "Students Available for Graduation" is the number of students who began the program minus the number of students who have died, been incarcerated, or been called to active military duty.
- "Number of On-time Graduates" is the number of students who completed the program within 100% of the published program length within the reporting calendar year.
- "On-time Completion Rate" is the number of on-time graduates divided by the number of students available for graduation.
- "150% Graduates" is the number of students who completed the program within 150% of the program length (includes on-time graduates).
- "150% Completion Rate" is the number of students who completed the program in the reported calendar year within 150% of the published program length, including on-time graduates, divided by the number of students available for graduation.
- "Graduates Available for Employment" means the number of graduates minus the number of graduates unavailable for employment.
- "Graduates Unavailable for Employment" means the graduates who, after graduation, die, become incarcerated, are called to active military duty, are international students that leave the United States or do not have a visa allowing employment in the United States, or are continuing their education in an accredited or bureau-approved postsecondary institution.
- "Graduates Employed in the Field" means graduates who beginning within six months after a student completes the applicable educational program are gainfully employed, whose employment has been reported, and for whom the institution has documented verification of employment. For occupations for which the state requires passing an examination, the six months period begins after the



announcement of the examination results for the first examination available after a student completes an applicable educational program.

- "Placement Rate Employed in the Field" is calculated by dividing the number of graduates gainfully employed in the field by the number of graduates available for employment.
- "Number of Graduates Taking Exam" is the number of graduates who took the first available exam in the reported calendar year.
- "First Available Exam Date" is the date for the first available exam after a student completed a program.
- "Passage Rate" is calculated by dividing the number of graduates who passed the exam by the number of graduates who took the reported licensing exam.
- "Number Who Passed First Available Exam" is the number of graduates who took and passed the first available licensing exam after completing the program.
- "Salary" is as reported by graduate or graduate's employer.
- "No Salary Information Reported" is the number of graduates for whom, after making reasonable attempts, the school was not able to obtain salary information.



SEPARATE STATEMENT: STUDENT'S RIGHT TO WITHDRAW/CANCEL

Withdrawal and Tuition Refund Policy - A withdrawal is considered to be a complete withdrawal from the university. The date of withdrawal is the earlier of:

- The date the student notifies the university; or
- The ending date of the previous term if the student fails to register for a new term/session; or
- The date the student specifies as the date of withdrawal if this date is after the date of notification.

The withdrawal can be written or verbal and sent directly to either the student's program office or communicated directly to the Registrar's Office. When a student withdraws from the university prior to the end of a term/session all incomplete courses for which the student is currently registered at the time of withdrawal will be recorded as W (withdrawn) on the student's transcript. If the withdrawal is effective at the end of the term/session, the grade as supplied by the evaluating faculty for each course will be posted to the student's transcript. A student who fails to notify Union Institute & University of withdrawal from the program is financially responsible for all tuition and fees charged for the complete term/session. Tuition is not prorated for coursework with earned academic credit. Refunds are determined by the effective date of a withdrawal. Tuition is adjusted when students withdraw completely from the program. The amount of the refund, if applicable, will be determined by the effective date of the withdrawal per the Schedule of Refunds. To view the appropriate refund and registration policies see this web page: https://myunion.edu/current-students/financial-resources/



Los Angeles, CA 90045

800.861.6400 <u>www.myunion.edu</u>

School Performance Fact Sheet

CALENDAR YEARS 2021 and 2020

Credential/Program Level:	Master of Arts with a major in Health & Wellness
Degree:	Master of Arts
Major:	Health & Wellness
CIP Code:	24.0101
Credits Required:	36
Program Length:	64 Weeks

1. On-Time Completion Rates (Graduation Rates): Includes data for the two calendar years prior to reporting.

Calendar Year	Number of Students Who Began Program	Students Available for Graduation	Number of On-Time Graduates	On-Time Completion Rate
2021	1	1	0	0%
2020	0	0	0	0%

(Student Initial/Date)_____/_

Initial only after you have had sufficient time

to read and understand the information.

2. Job Placement Rates (Includes data for the two calendar years prior to reporting)

Calendar Year	Number of Students Who Began Program	Number of Graduates	Graduates Available for Employment	Graduates Employed in the Field	Placement Rate % Employed in the Field
2021	1	0	0	0	0
2020	0	0	0	0	0

You may obtain from the institution a list of the employment positions determined to be in the field for which a Student received education and training. Please ask your enrollment representative for this information.

(Student Initial/Date)

Initial only after you have had sufficient time to read and understand the information.

3. <u>Gainfully Employed Categories (Includes data for the two calendar years prior to reporting)</u> Part-Time vs. Full-Time Employment

Calendar Year	Graduates Employed in the Field 20-29 Hours Per Week	Graduates Employed in the Field at Least 30 Hours Per Week	Total Graduates Employed in the Field
2021	0	0	0
2020	0	0	0

(Student Initial/Date)____

Initial only after you have had sufficient time to read and understand the information.



4. Single Position vs. Concurrent Aggregated Position

Calendar Year	Graduates Employed in the Field in a Single Position	Graduates Employed in the Field in Concurrent Aggregated Positions	Total Graduates Employed in the Field
2021	0	0	0
2020	0	0	0

(Student Initial/Date)_____/____

Initial only after you have had sufficient time to read and understand the information.

5. Self-Employed/Freelance Positions

Calendar Year	Graduates Employed who are Self- Employed or Working Freelance	Total Graduates Employed in the Field
2021	0	0
2020	0	0

(Student Initial/Date)_____/____

Initial only after you have had sufficient time to read and understand the information.

6. Institutional Employment

Calendar Year	Graduates Employed in the field who are Employed by the Institution, an Employer Owned by the Institution, or an Employer who Shares Ownership with the Institution.	Total Graduates Employed in the Field
2021	0	0
2020	0	0

(Student Initial/Date)_____/_____

Initial only after you have had sufficient time to read and understand the information.

7. License Examination Passage Rates (includes data for the two calendar years prior to reporting)



Los Angeles, CA 90045

800.861.6400 <u>www.myunion.edu</u>

School Performance Fact Sheet

CALENDAR YEARS 2021 and 2020

** Not applicable. UI&U does not offer any programs that prepare for state registration or licensing exams. **

First Available Exam Date	Date Exam Results Announced	Total Graduates Employed in the Field	Number of Graduates in Calendar Year	Number of Graduates Taking Exam	Number Who Passed Exam	Number Who Failed Exam	Passage Rate
NA	NA	NA	NA	NA	NA	NA	NA

(Student Initial/Date) / Initial only after you have had sufficient time to read and understand the information.

8. <u>Salary and Wage Information (Includes data for the two calendar years prior to reporting)</u> Annual Salary and Wages Reported for Graduates Employed in the Field

Calendar Year	Graduates Available for Employment	Graduates Employed in the Field	\$15,000.0 0 - \$20,000.0 0	0 -	\$25,0001.0 0 - \$30,000.00	0 -	No Salary Information Reported
2021	0	0	0	0	0	0	0
2020	0	0	0	0	0	0	0

A list of sources used to substantiate salary disclosures is available from the School. Please ask your enrollment representative for this information.

(Student Initial/Date)/_	
Initial only after you have had suffic	cient time
to read and understand the info	ormation.

9. <u>Cost of Educational Program</u>: Estimated Total charges for the program for students completing ontime in **2021 and 2020 = \$29,680.00**. Additional charges may be incurred if the program is not completed on-time.

> (Student Initial/Date)____/___ Initial only after you have had sufficient time to read and understand the information.

10. Federal Student Loan Debt



Los Angeles, CA 90045

800.861.6400 <u>www.myunion.edu</u>

School Performance Fact Sheet CALENDAR YEARS 2021 and 2020

Calendar Year	Most recent three year cohort default rate, as reported by the United States Department of Education. ⁽¹⁾	The percentage of enrolled students in Fall 2021 & Fall 2020 receiving federal student loans to pay for this program. ⁽²⁾	The average amount of federal student loan debt of 2021 & 2020 graduates who took out federal student loans at this institution. ⁽²⁾	The percentage of graduates in 2021 & 2020 who took out federal student loans to pay for this program. (2)
2021	1.4% (FY2019)	100%	\$11,745 (2021) All Undergraduate	0%
2020	1.4% (FY2019)	0%	\$10,332 (2020) All Undergraduate	0%

- (1) The percentage of students who defaulted on their federal student loans is called the Cohort Default Rate (CDR). It shows the percentage of this school's students who were more than 270 days (9 months) behind on their federal student loans within three years of when the first payment was due. This is the most recent CDR reported by the U.S. Department of Education.
- (2) Calculation and data are derived from NCES-IPEDS as reported in the Student Financial Aid Component in the Fall 2020 and Fall 2021 collections, Group 1 (All Undergraduates).

(Student Initial/Date)____/___ Initial only after you have had sufficient time

to read and understand the information.

This fact sheet is filed with the Bureau for Private Postsecondary Education. Regardless of any information you may have relating to completion rates, placement rates, starting salaries, or license exam passage rates, this fact sheet contains the information as calculated pursuant to state law.

Any questions a student may have regarding this fact sheet that have not been satisfactorily answered by the institution may be directed to the Bureau for Private Postsecondary Education at 1747 N. Market Blvd, Suite 225, Sacramento, CA 95834, <u>www.bppe.ca.gov</u>., toll-free telephone number 888-370-7589 or by fax (916) 263-1897.

STUDENT NAME - PRINT

STUDENT e-SIGNATURE

DATE

SCHOOL OFFICIAL e-SIGNATURE

DATE



Definitions

- "Number of Students Who Began the Program" means the number of students who began a program who were scheduled to complete the program within 100% of the published program length within the reporting calendar year and excludes all students who cancelled during the cancellation period.
- "Students Available for Graduation" is the number of students who began the program minus the number of students who have died, been incarcerated, or been called to active military duty.
- "Number of On-time Graduates" is the number of students who completed the program within 100% of the published program length within the reporting calendar year.
- "On-time Completion Rate" is the number of on-time graduates divided by the number of students available for graduation.
- "150% Graduates" is the number of students who completed the program within 150% of the program length (includes on-time graduates).
- "150% Completion Rate" is the number of students who completed the program in the reported calendar year within 150% of the published program length, including on-time graduates, divided by the number of students available for graduation.
- "Graduates Available for Employment" means the number of graduates minus the number of graduates unavailable for employment.
- "Graduates Unavailable for Employment" means the graduates who, after graduation, die, become incarcerated, are called to active military duty, are international students that leave the United States or do not have a visa allowing employment in the United States, or are continuing their education in an accredited or bureau-approved postsecondary institution.
- "Graduates Employed in the Field" means graduates who beginning within six months after a student completes the applicable educational program are gainfully employed, whose employment has been reported, and for whom the institution has documented verification of employment. For occupations for which the state requires passing an examination, the six months period begins after the



announcement of the examination results for the first examination available after a student completes an applicable educational program.

- "Placement Rate Employed in the Field" is calculated by dividing the number of graduates gainfully employed in the field by the number of graduates available for employment.
- "Number of Graduates Taking Exam" is the number of graduates who took the first available exam in the reported calendar year.
- "First Available Exam Date" is the date for the first available exam after a student completed a program.
- "Passage Rate" is calculated by dividing the number of graduates who passed the exam by the number of graduates who took the reported licensing exam.
- "Number Who Passed First Available Exam" is the number of graduates who took and passed the first available licensing exam after completing the program.
- "Salary" is as reported by graduate or graduate's employer.
- "No Salary Information Reported" is the number of graduates for whom, after making reasonable attempts, the school was not able to obtain salary information.



SEPARATE STATEMENT: STUDENT'S RIGHT TO WITHDRAW/CANCEL

Withdrawal and Tuition Refund Policy - A withdrawal is considered to be a complete withdrawal from the university. The date of withdrawal is the earlier of:

- The date the student notifies the university; or
- The ending date of the previous term if the student fails to register for a new term/session; or
- The date the student specifies as the date of withdrawal if this date is after the date of notification.

The withdrawal can be written or verbal and sent directly to either the student's program office or communicated directly to the Registrar's Office. When a student withdraws from the university prior to the end of a term/session all incomplete courses for which the student is currently registered at the time of withdrawal will be recorded as W (withdrawn) on the student's transcript. If the withdrawal is effective at the end of the term/session, the grade as supplied by the evaluating faculty for each course will be posted to the student's transcript. A student who fails to notify Union Institute & University of withdrawal from the program is financially responsible for all tuition and fees charged for the complete term/session. Tuition is not prorated for coursework with earned academic credit. Refunds are determined by the effective date of a withdrawal. Tuition is adjusted when students withdraw completely from the program. The amount of the refund, if applicable, will be determined by the effective date of the withdrawal per the Schedule of Refunds. To view the appropriate refund and registration policies see this web page: https://myunion.edu/current-students/financial-resources/



800.861.6400 www.myunion.edu

School Performance Fact Sheet CALENDAR YEARS 2020 and 2021

Credential/Program Level:	Master of Arts with a major in Human Lactation Studies
Degree:	MA
Major:	Human Lactation Studies
CIP Code:	51.0815
Credits Required:	36
Program Length:	64 Weeks

NEW PROGRAM: This program is new. Therefore, the number of students who graduate, the number of students who are placed, or the starting salary you can earn after finishing the educational program are unknown at this time. Information regarding general salary and placement statistics may be available from government sources or from the institution, but is not equivalent to actual performance data. CEC 94910(e), 5 CCR 74112(b)

The date the program began:	The estimated date of availability for
8/31/2020	two full years of data: 11/22/2023

Student's Initial's: _____ Date: _____

Initial only after you have had sufficient time to read and understand the information

1. On-Time Completion Rates (Graduation Rates): Includes data for the two calendar years prior to reporting.

Calendar Year	Number of Students Who Began Program	Students Available for Graduation	Number of On-Time Graduates	On-Time Completion Rate
2021	2	0	0	0%
2020	0	0	0	0%

(Student Initial/Date)_____/___

Initial only after you have had sufficient time

to read and understand the information.

2. Job Placement Rates (Includes data for the two calendar years prior to reporting)

Calendar Year	Number of Students Who Began Program	Number of Graduates	Graduates Available for Employment	Graduates Employed in the Field	Placement Rate % Employed in the Field
2021	2	0	0	0	0
2020	0	0	0	0	0

You may obtain from the institution a list of the employment positions determined to be in the field for which a Student received education and training. Please ask your enrollment representative for this information.

(Student Initial/Date)_____/_____

Initial only after you have had sufficient time

to read and understand the information.

3. <u>Gainfully Employed Categories (Includes data for the two calendar years prior to reporting)</u> <u>Part-Time vs. Full-Time Employment</u>

Calendar Year	Graduates Employed in the Field 20-29 Hours Per Week	Graduates Employed in the Field at Least 30 Hours Per Week	Total Graduates Employed in the Field
2021	0	0	0
2020	0	0	0

(Student Initial/Date)_____/_

Initial only after you have had sufficient time to read and understand the information.

Revision Date: May 1, 2019 MA - LACT

4. Single Position vs. Concurrent Aggregated Position

Calendar Year	Graduates Employed in the Field in a Single Position	Graduates Employed in the Field in Concurrent Aggregated Positions	Total Graduates Employed in the Field
2021	0	0	0
2020	0	0	0

(Student Initial/Date)____/___

Initial only after you have had sufficient time to read and understand the information.

5. Self-Employed/Freelance Positions

Calendar Year	Graduates Employed who are Self- Employed or Working Freelance	Total Graduates Employed in the Field
2021	0	0
2020	0	0

(Student Initial/Date)_____/____

Initial only after you have had sufficient time to read and understand the information.

6. Institutional Employment

Calendar Year	Graduates Employed in the field who are Employed by the Institution, an Employer Owned by the Institution, or an Employer who Shares Ownership with the Institution.	Total Graduates Employed in the Field
2021	0	0
2020	0	0

(Student Initial/Date)____/____ Initial only after you have had sufficient time

to read and understand the information.

7. License Examination Passage Rates (includes data for the two calendar years prior to reporting)

** Not applicable. UI&U does not offer any programs that prepare for state registration or licensing exams. **

First Available Exam Date	Date Exam Results Announced	Total Graduates Employed in the Field	Number of Graduates in Calendar Year	Number of Graduates Taking Exam	Number Who Passed Exam	Number Who Failed Exam	Passage Rate
NA	NA	NA	NA	NA	NA	NA	NA

(Student Initial/Date)____/____ Initial only after you have had sufficient time

to read and understand the information.

8. <u>Salary and Wage Information (Includes data for the two calendar years prior to reporting)</u> Annual Salary and Wages Reported for Graduates Employed in the Field

Calendar Year	Graduates Available for Employment	Graduates Employed in the Field	\$15,000.00 - \$20,000.00	\$20,0001.0 0 - \$25,000.00	\$25,0001.0 0 - \$30,000.00	\$30,0001.0 0 - \$35,000.00	No Salary Information Reported
2021	0	0	0	0	0	0	0
2020	0	0	0	0	0	0	0

A list of sources used to substantiate salary disclosures is available from the School. Please ask your enrollment representative for this information.

(Student Initial/Date) / / / / Initial only after you have had sufficient time to read and understand the information.

9. <u>Cost of Educational Program</u>: Estimated Total charges for the program for students completing ontime in **2021 and 2020 = .** Additional charges may be incurred if the program is not completed on-time.

> (Student Initial/Date)____/____ Initial only after you have had sufficient time to read and understand the information.

10. Federal Student Loan Debt

Calendar Year	Most recent three year cohort default rate, as reported by the United States Department of Education. ⁽¹⁾	The percentage of enrolled students in Fall 2021 & Fall 2020 receiving federal student loans to pay for this program. ⁽²⁾	The average amount of federal student loan debt of 2021 & 2020 graduates who took out federal student loans at this institution. ⁽²⁾	The percentage of graduates in 2021 & 2020 who took out federal student loans to pay for this program. (2)
2021	1.4% (FY2019)	100%	\$11,745 (2021) All Undergraduate	0%
2020	1.4% (FY2019)	0%	\$10,332 (2020) All Undergraduate	0%

- (1) The percentage of students who defaulted on their federal student loans is called the Cohort Default Rate (CDR). It shows the percentage of this school's students who were more than 270 days (9 months) behind on their federal student loans within three years of when the first payment was due. This is the most recent CDR reported by the U.S. Department of Education.
- (2) Calculation and data are derived from NCES-IPEDS as reported in the Student Financial Aid Component in the Fall 2020 and Fall 2021 collections, Group 1 (All Undergraduates).

This fact sheet is filed with the Bureau for Private Postsecondary Education. Regardless of any information you may have relating to completion rates, placement rates, starting salaries, or license exam passage rates, this fact sheet contains the information as calculated pursuant to state law.

Any questions a student may have regarding this fact sheet that have not been satisfactorily answered by the institution may be directed to the Bureau for Private Postsecondary Education at 1747 N. Market Blvd, Suite 225, Sacramento, CA 95834, <u>www.bppe.ca.gov</u>., toll-free telephone number 888-370-7589 or by fax (916) 263-1897.

STUDENT NAME - PRINT

STUDENT e-SIGNATURE

DATE

SCHOOL OFFICIAL e-SIGNATURE

DATE

Definitions

- "Number of Students Who Began the Program" means the number of students who began a program who were scheduled to complete the program within 100% of the published program length within the reporting calendar year and excludes all students who cancelled during the cancellation period.
- "Students Available for Graduation" is the number of students who began the program minus the number of students who have died, been incarcerated, or been called to active military duty.
- "Number of On-time Graduates" is the number of students who completed the program within 100% of the published program length within the reporting calendar year.
- "On-time Completion Rate" is the number of on-time graduates divided by the number of students available for graduation.
- "150% Graduates" is the number of students who completed the program within 150% of the program length (includes on-time graduates).
- "150% Completion Rate" is the number of students who completed the program in the reported calendar year within 150% of the published program length, including on-time graduates, divided by the number of students available for graduation.
- "Graduates Available for Employment" means the number of graduates minus the number of graduates unavailable for employment.
- "Graduates Unavailable for Employment" means the graduates who, after graduation, die, become incarcerated, are called to active military duty, are international students that leave the United States or do not have a visa allowing employment in the United States, or are continuing their education in an accredited or bureau-approved postsecondary institution.
- "Graduates Employed in the Field" means graduates who beginning within six months after a student completes the applicable educational program are gainfully employed, whose employment has been reported, and for whom the institution has documented verification of employment. For occupations for which the state requires passing an examination, the six months period begins after the announcement of the examination results for the first examination available after a student completes an applicable educational program.
- "Placement Rate Employed in the Field" is calculated by dividing the number of graduates gainfully employed in the field by the number of graduates available for employment.

- "Number of Graduates Taking Exam" is the number of graduates who took the first available exam in the reported calendar year.
- "First Available Exam Date" is the date for the first available exam after a student completed a program.
- "Passage Rate" is calculated by dividing the number of graduates who passed the exam by the number of graduates who took the reported licensing exam.
- "Number Who Passed First Available Exam" is the number of graduates who took and passed the first available licensing exam after completing the program.
- "Salary" is as reported by graduate or graduate's employer.
- "No Salary Information Reported" is the number of graduates for whom, after making reasonable attempts, the school was not able to obtain salary information.

SEPARATE STATEMENT: STUDENT'S RIGHT TO WITHDRAW/CANCEL

Withdrawal and Tuition Refund Policy - A withdrawal is considered to be a complete withdrawal from the university. The date of withdrawal is the earlier of:

- The date the student notifies the university; or
- The ending date of the previous term if the student fails to register for a new term/session; or

• The date the student specifies as the date of withdrawal if this date is after the date of notification. The withdrawal can be written or verbal and sent directly to either the student's program office or communicated directly to the Registrar's Office. When a student withdraws from the university prior to the end of a term/session all incomplete courses for which the student is currently registered at the time of withdrawal will be recorded as W (withdrawn) on the student's transcript. If the withdrawal is effective at the end of the term/session, the grade as supplied by the evaluating faculty for each course will be posted to the student's transcript. A student who fails to notify Union Institute & University of withdrawal from the program is financially responsible for all tuition and fees charged for the complete term/session. Tuition is not prorated for coursework with earned academic credit. Refunds are determined by the effective date of a withdrawal. Tuition is adjusted when students withdraw completely from the program. The amount of the refund, if applicable, will be determined by the effective date of the withdrawal per the Schedule of Refunds. To view the appropriate refund and registration policies see this web page: <u>https://myunion.edu/current-</u> students/financial-resources/

Student Signature

Employee Signature:

Date

Date



800.861.6400 www.myunion.edu

School Performance Fact Sheet CALENDAR YEARS 2020 and 2021

Credential/Program Level:	Master of Arts with a major in Education
Degree:	MA
Major:	Education
CIP Code:	13.0101
Credits Required:	36
Program Length:	64 Weeks

NEW PROGRAM: This program is new. Therefore, the number of students who graduate, the number of students who are placed, or the starting salary you can earn after finishing the educational program are unknown at this time. Information regarding general salary and placement statistics may be available from government sources or from the institution, but is not equivalent to actual performance data. CEC 94910(e), 5 CCR 74112(b)

The date the program began:	The estimated date of availability for
8/31/2020	two full years of data: 11/22/2023

Student's Initial's: _____ Date: _____

Initial only after you have had sufficient time to read and understand the information

1. On-Time Completion Rates (Graduation Rates): Includes data for the two calendar years prior to reporting.

Calendar Year	Number of Students Who Began Program	Students Available for Graduation	Number of On-Time Graduates	On-Time Completion Rate
2021	1	0	0	0%
2020	0	0	0	0%

(Student Initial/Date)_____/____

Initial only after you have had sufficient time

to read and understand the information.

2. Job Placement Rates (Includes data for the two calendar years prior to reporting)

Calendar Year	Number of Students Who Began Program	Number of Graduates	Graduates Available for Employment	Graduates Employed in the Field	Placement Rate % Employed in the Field
2021	1	0	0	0	0
2020	0	0	0	0	0

You may obtain from the institution a list of the employment positions determined to be in the field for which a Student received education and training. Please ask your enrollment representative for this information.

(Student Initial/Date)_____/____

Initial only after you have had sufficient time

to read and understand the information.

3. <u>Gainfully Employed Categories (Includes data for the two calendar years prior to reporting)</u> Part-Time vs. Full-Time Employment

Calendar Year	Graduates Employed in the Field 20-29 Hours Per Week	Graduates Employed in the Field at Least 30 Hours Per Week	Total Graduates Employed in the Field
2021	0	0	0
2020	0	0	0

(Student Initial/Date)_____/_

Initial only after you have had sufficient time to read and understand the information.

Revision Date: May 1, 2019 MA - EDUC

4. Single Position vs. Concurrent Aggregated Position

Calendar Year	Graduates Employed in the Field in a Single Position	Graduates Employed in the Field in Concurrent Aggregated Positions	Total Graduates Employed in the Field
2021	0	0	0
2020	0	0	0

(Student Initial/Date)____/

Initial only after you have had sufficient time to read and understand the information.

5. Self-Employed/Freelance Positions

Calendar Year	Graduates Employed who are Self- Employed or Working Freelance	Total Graduates Employed in the Field
2021	0	0
2020	0	0

(Student Initial/Date)_____/____

Initial only after you have had sufficient time to read and understand the information.

6. Institutional Employment

Calendar Year	Graduates Employed in the field who are Employed by the Institution, an Employer Owned by the Institution, or an Employer who Shares Ownership with the Institution.	Total Graduates Employed in the Field
2021	0	0
2020	0	0

(Student Initial/Date)____/____ Initial only after you have had sufficient time

to read and understand the information.

7. License Examination Passage Rates (includes data for the two calendar years prior to reporting)

** Not applicable. UI&U does not offer any programs that prepare for state registration or licensing exams. **

First Available Exam Date	Date Exam Results Announced	Total Graduates Employed in the Field	Number of Graduates in Calendar Year	Number of Graduates Taking Exam	Number Who Passed Exam	Number Who Failed Exam	Passage Rate
NA	NA	NA	NA	NA	NA	NA	NA

(Student Initial/Date)____/___ Initial only after you have had sufficie

Initial only after you have had sufficient time to read and understand the information.

8. <u>Salary and Wage Information (Includes data for the two calendar years prior to reporting)</u> Annual Salary and Wages Reported for Graduates Employed in the Field

Calendar Year	Graduates Available for Employment	Graduates Employed in the Field	\$15,000.00 - \$20,000.00	\$20,0001.0 0 - \$25,000.00	\$25,0001.0 0 - \$30,000.00	\$30,0001.0 0 - \$35,000.00	No Salary Information Reported
2021	0	0	0	0	0	0	0
2020	0	0	0	0	0	0	0

A list of sources used to substantiate salary disclosures is available from the School. Please ask your enrollment representative for this information.

(Student Initial/Date)____/___ Initial only after you have had sufficient time to read and understand the information.

9. <u>Cost of Educational Program</u>: Estimated Total charges for the program for students completing ontime in **2021 and 2020 = .** Additional charges may be incurred if the program is not completed on-time.

> (Student Initial/Date)____/____ Initial only after you have had sufficient time to read and understand the information.

10. Federal Student Loan Debt

Calendar Year	Most recent three year cohort default rate, as reported by the United States Department of Education. ⁽¹⁾	The percentage of enrolled students in Fall 2021 & Fall 2020 receiving federal student loans to pay for this program. ⁽²⁾	The average amount of federal student loan debt of 2021 & 2020 graduates who took out federal student loans at this institution. ⁽²⁾	The percentage of graduates in 2021 & 2020 who took out federal student loans to pay for this program. (2)
2021	1.4% (FY2019)	0%	\$11,745 (2021) All Undergraduate	0%
2020	1.4% (FY2019)	0%	\$10,332 (2020) All Undergraduate	0%

- (1) The percentage of students who defaulted on their federal student loans is called the Cohort Default Rate (CDR). It shows the percentage of this school's students who were more than 270 days (9 months) behind on their federal student loans within three years of when the first payment was due. This is the most recent CDR reported by the U.S. Department of Education.
- (2) Calculation and data are derived from NCES-IPEDS as reported in the Student Financial Aid Component in the Fall 2020 and Fall 2021 collections, Group 1 (All Undergraduates).

This fact sheet is filed with the Bureau for Private Postsecondary Education. Regardless of any information you may have relating to completion rates, placement rates, starting salaries, or license exam passage rates, this fact sheet contains the information as calculated pursuant to state law.

Revision Date: May 1, 2019 MA - EDUC Any questions a student may have regarding this fact sheet that have not been satisfactorily answered by the institution may be directed to the Bureau for Private Postsecondary Education at 1747 N. Market Blvd, Suite 225, Sacramento, CA 95834, <u>www.bppe.ca.gov</u>., toll-free telephone number 888-370-7589 or by fax (916) 263-1897.

STUDENT NAME - PRINT

STUDENT e-SIGNATURE

DATE

SCHOOL OFFICIAL e-SIGNATURE

DATE

Definitions

- "Number of Students Who Began the Program" means the number of students who began a program who were scheduled to complete the program within 100% of the published program length within the reporting calendar year and excludes all students who cancelled during the cancellation period.
- "Students Available for Graduation" is the number of students who began the program minus the number of students who have died, been incarcerated, or been called to active military duty.
- "Number of On-time Graduates" is the number of students who completed the program within 100% of the published program length within the reporting calendar year.
- "On-time Completion Rate" is the number of on-time graduates divided by the number of students available for graduation.
- "150% Graduates" is the number of students who completed the program within 150% of the program length (includes on-time graduates).
- "150% Completion Rate" is the number of students who completed the program in the reported calendar year within 150% of the published program length, including on-time graduates, divided by the number of students available for graduation.
- "Graduates Available for Employment" means the number of graduates minus the number of graduates unavailable for employment.
- "Graduates Unavailable for Employment" means the graduates who, after graduation, die, become incarcerated, are called to active military duty, are international students that leave the United States or do not have a visa allowing employment in the United States, or are continuing their education in an accredited or bureau-approved postsecondary institution.
- "Graduates Employed in the Field" means graduates who beginning within six months after a student completes the applicable educational program are gainfully employed, whose employment has been reported, and for whom the institution has documented verification of employment. For occupations for which the state requires passing an examination, the six months period begins after the announcement of the examination results for the first examination available after a student completes an applicable educational program.
- "Placement Rate Employed in the Field" is calculated by dividing the number of graduates gainfully employed in the field by the number of graduates available for employment.

- "Number of Graduates Taking Exam" is the number of graduates who took the first available exam in the reported calendar year.
- "First Available Exam Date" is the date for the first available exam after a student completed a program.
- "Passage Rate" is calculated by dividing the number of graduates who passed the exam by the number of graduates who took the reported licensing exam.
- "Number Who Passed First Available Exam" is the number of graduates who took and passed the first available licensing exam after completing the program.
- "Salary" is as reported by graduate or graduate's employer.
- "No Salary Information Reported" is the number of graduates for whom, after making reasonable attempts, the school was not able to obtain salary information.

SEPARATE STATEMENT: STUDENT'S RIGHT TO WITHDRAW/CANCEL

Withdrawal and Tuition Refund Policy - A withdrawal is considered to be a complete withdrawal from the university. The date of withdrawal is the earlier of:

- The date the student notifies the university; or
- The ending date of the previous term if the student fails to register for a new term/session; or

• The date the student specifies as the date of withdrawal if this date is after the date of notification. The withdrawal can be written or verbal and sent directly to either the student's program office or communicated directly to the Registrar's Office. When a student withdraws from the university prior to the end of a term/session all incomplete courses for which the student is currently registered at the time of withdrawal will be recorded as W (withdrawn) on the student's transcript. If the withdrawal is effective at the end of the term/session, the grade as supplied by the evaluating faculty for each course will be posted to the student's transcript. A student who fails to notify Union Institute & University of withdrawal from the program is financially responsible for all tuition and fees charged for the complete term/session. Tuition is not prorated for coursework with earned academic credit. Refunds are determined by the effective date of a withdrawal. Tuition is adjusted when students withdraw completely from the program. The amount of the refund, if applicable, will be determined by the effective date of the withdrawal per the Schedule of Refunds. To view the appropriate refund and registration policies see this web page: <u>https://myunion.edu/current-</u> students/financial-resources/

Student Signature

Employee Signature:

Date

Date



800.861.6400 www.myunion.edu

School Performance Fact Sheet CALENDAR YEARS 2020 and 2021

Credential/Program Level:	Master of Business Administration
Degree:	MBA
Major:	Business Administration
CIP Code:	52.0201
Credits Required:	36
Program Length:	48 Weeks

NEW PROGRAM: This program is new. Therefore, the number of students who graduate, the number of students who are placed, or the starting salary you can earn after finishing the educational program are unknown at this time. Information regarding general salary and placement statistics may be available from government sources or from the institution, but is not equivalent to actual performance data. CEC 94910(e), 5 CCR 74112(b)

The date the program began:	The estimated date of availability for
8/31/2020	two full years of data: 8/2/2023

Student's Initial's: _____ Date: _____

Initial only after you have had sufficient time to read and understand the information

1. On-Time Completion Rates (Graduation Rates): Includes data for the two calendar years prior to reporting.

Calendar Year	Number of Students Who Began Program	Students Available for Graduation	Number of On-Time Graduates	On-Time Completion Rate
2021	0	0	0	0%
2020	0	0	0	0%

(Student Initial/Date)_____/____

Initial only after you have had sufficient time

to read and understand the information.

2. Job Placement Rates (Includes data for the two calendar years prior to reporting)

Calendar Year	Number of Students Who Began Program	Number of Graduates	Graduates Available for Employment	Graduates Employed in the Field	Placement Rate % Employed in the Field
2021	0	0	0	0	0
2020	0	0	0	0	0

You may obtain from the institution a list of the employment positions determined to be in the field for which a Student received education and training. Please ask your enrollment representative for this information.

(Student Initial/Date)_____/_____

Initial only after you have had sufficient time

to read and understand the information.

3. <u>Gainfully Employed Categories (Includes data for the two calendar years prior to reporting)</u> Part-Time vs. Full-Time Employment

Calendar Year	Graduates Employed in the Field 20-29 Hours Per Week	Graduates Employed in the Field at Least 30 Hours Per Week	Total Graduates Employed in the Field
2021	0	0	0
2020	0	0	0

(Student Initial/Date)_____/_

Initial only after you have had sufficient time to read and understand the information.

to read and understand the information.

4. Single Position vs. Concurrent Aggregated Position

Calendar Year	Graduates Employed in the Field in a Single Position	Graduates Employed in the Field in Concurrent Aggregated Positions	Total Graduates Employed in the Field
2021	0	0	0
2020	0	0	0

(Student Initial/Date)

Initial only after you have had sufficient time to read and understand the information.

5. Self-Employed/Freelance Positions

Calendar Year	Graduates Employed who are Self- Employed or Working Freelance	Total Graduates Employed in the Field
2021	0	0
2020	0	0

(Student Initial/Date)_____/____

Initial only after you have had sufficient time to read and understand the information.

6. Institutional Employment

Calendar Year	Graduates Employed in the field who are Employed by the Institution, an Employer Owned by the Institution, or an Employer who Shares Ownership with the Institution.	Total Graduates Employed in the Field
2021	0	0
2020	0	0

(Student Initial/Date)_____ / Initial only after you have had sufficient time

to read and understand the information.

7. License Examination Passage Rates (includes data for the two calendar years prior to reporting)

** Not applicable. UI&U does not offer any programs that prepare for state registration or licensing exams. **

First Available Exam Date	Date Exam Results Announced	Total Graduates Employed in the Field	Number of Graduates in Calendar Year	Number of Graduates Taking Exam	Number Who Passed Exam	Number Who Failed Exam	Passage Rate
NA	NA	NA	NA	NA	NA	NA	NA

(Student Initial/Date)_____/__

Initial only after you have had sufficient time to read and understand the information.

8. <u>Salary and Wage Information (Includes data for the two calendar years prior to reporting)</u> Annual Salary and Wages Reported for Graduates Employed in the Field

Calendar Year	Graduates Available for Employment	Graduates Employed in the Field	\$15,000.00 - \$20,000.00	\$20,0001.0 0 - \$25,000.00	\$25,0001.0 0 - \$30,000.00	\$30,0001.0 0 - \$35,000.00	No Salary Information Reported
2021	0	0	0	0	0	0	0
2020	0	0	0	0	0	0	0

A list of sources used to substantiate salary disclosures is available from the School. Please ask your enrollment representative for this information.

(Student Initial/Date)____/___ Initial only after you have had sufficient time to read and understand the information.

9. <u>Cost of Educational Program</u>: Estimated Total charges for the program for students completing ontime in **2021 and 2020 = .** Additional charges may be incurred if the program is not completed on-time.

> (Student Initial/Date)____/____ Initial only after you have had sufficient time to read and understand the information.

10. Federal Student Loan Debt

Calendar Year	Most recent three year cohort default rate, as reported by the United States Department of Education. ⁽¹⁾	The percentage of enrolled students in Fall 2021 & Fall 2020 receiving federal student loans to pay for this program. ⁽²⁾	The average amount of federal student loan debt of 2021 & 2020 graduates who took out federal student loans at this institution. ⁽²⁾	The percentage of graduates in 2021 & 2020 who took out federal student loans to pay for this program. (2)
2021	1.4% (FY2019)	0%	\$11,745 (2021) All Undergraduate	0%
2020	1.4% (FY2019)	0%	\$10,332 (2020) All Undergraduate	0%

- (1) The percentage of students who defaulted on their federal student loans is called the Cohort Default Rate (CDR). It shows the percentage of this school's students who were more than 270 days (9 months) behind on their federal student loans within three years of when the first payment was due. This is the most recent CDR reported by the U.S. Department of Education.
- (2) Calculation and data are derived from NCES-IPEDS as reported in the Student Financial Aid Component in the Fall 2020 and Fall 2021 collections, Group 1 (All Undergraduates).

This fact sheet is filed with the Bureau for Private Postsecondary Education. Regardless of any information you may have relating to completion rates, placement rates, starting salaries, or license exam passage rates, this fact sheet contains the information as calculated pursuant to state law.

Revision Date: May 1, 2019 MBA - MBA Any questions a student may have regarding this fact sheet that have not been satisfactorily answered by the institution may be directed to the Bureau for Private Postsecondary Education at 1747 N. Market Blvd, Suite 225, Sacramento, CA 95834, <u>www.bppe.ca.gov</u>., toll-free telephone number 888-370-7589 or by fax (916) 263-1897.

STUDENT NAME - PRINT

STUDENT e-SIGNATURE

DATE

SCHOOL OFFICIAL e-SIGNATURE

DATE

Definitions

- "Number of Students Who Began the Program" means the number of students who began a program who were scheduled to complete the program within 100% of the published program length within the reporting calendar year and excludes all students who cancelled during the cancellation period.
- "Students Available for Graduation" is the number of students who began the program minus the number of students who have died, been incarcerated, or been called to active military duty.
- "Number of On-time Graduates" is the number of students who completed the program within 100% of the published program length within the reporting calendar year.
- "On-time Completion Rate" is the number of on-time graduates divided by the number of students available for graduation.
- "150% Graduates" is the number of students who completed the program within 150% of the program length (includes on-time graduates).
- "150% Completion Rate" is the number of students who completed the program in the reported calendar year within 150% of the published program length, including on-time graduates, divided by the number of students available for graduation.
- "Graduates Available for Employment" means the number of graduates minus the number of graduates unavailable for employment.
- "Graduates Unavailable for Employment" means the graduates who, after graduation, die, become incarcerated, are called to active military duty, are international students that leave the United States or do not have a visa allowing employment in the United States, or are continuing their education in an accredited or bureau-approved postsecondary institution.
- "Graduates Employed in the Field" means graduates who beginning within six months after a student completes the applicable educational program are gainfully employed, whose employment has been reported, and for whom the institution has documented verification of employment. For occupations for which the state requires passing an examination, the six months period begins after the announcement of the examination results for the first examination available after a student completes an applicable educational program.
- "Placement Rate Employed in the Field" is calculated by dividing the number of graduates gainfully employed in the field by the number of graduates available for employment.

- "Number of Graduates Taking Exam" is the number of graduates who took the first available exam in the reported calendar year.
- "First Available Exam Date" is the date for the first available exam after a student completed a program.
- "Passage Rate" is calculated by dividing the number of graduates who passed the exam by the number of graduates who took the reported licensing exam.
- "Number Who Passed First Available Exam" is the number of graduates who took and passed the first available licensing exam after completing the program.
- "Salary" is as reported by graduate or graduate's employer.
- "No Salary Information Reported" is the number of graduates for whom, after making reasonable attempts, the school was not able to obtain salary information.

SEPARATE STATEMENT: STUDENT'S RIGHT TO WITHDRAW/CANCEL

Withdrawal and Tuition Refund Policy - A withdrawal is considered to be a complete withdrawal from the university. The date of withdrawal is the earlier of:

- The date the student notifies the university; or
- The ending date of the previous term if the student fails to register for a new term/session; or

• The date the student specifies as the date of withdrawal if this date is after the date of notification. The withdrawal can be written or verbal and sent directly to either the student's program office or communicated directly to the Registrar's Office. When a student withdraws from the university prior to the end of a term/session all incomplete courses for which the student is currently registered at the time of withdrawal will be recorded as W (withdrawn) on the student's transcript. If the withdrawal is effective at the end of the term/session, the grade as supplied by the evaluating faculty for each course will be posted to the student's transcript. A student who fails to notify Union Institute & University of withdrawal from the program is financially responsible for all tuition and fees charged for the complete term/session. Tuition is not prorated for coursework with earned academic credit. Refunds are determined by the effective date of a withdrawal. Tuition is adjusted when students withdraw completely from the program. The amount of the refund, if applicable, will be determined by the effective date of the withdrawal per the Schedule of Refunds. To view the appropriate refund and registration policies see this web page: <u>https://myunion.edu/current-</u> students/financial-resources/

Student Signature

Employee Signature:

Date

Date



Los Angeles, CA 90045

800.861.6400 <u>www.myunion.edu</u>

School Performance Fact Sheet

CALENDAR YEARS 2021 and 2020

Credential/Program Level:	Bachelor of Science with a major in Maternal Child Health:		
Credential/Program Level.	Human Lactation		
Degree:	Bachelor of Science		
Major:	Maternal Child Health: Human Lactation		
CIP Code:	51.2209		
Credits Required:	120		
Program Length:	160 Weeks		

1. On-Time Completion Rates (Graduation Rates): Includes data for the two calendar years prior to reporting.

Calendar Year	Number of Students Who Began Program	Students Available for Graduation	Number of On-Time Graduates	On-Time Completion Rate
2021	3	3	0	0%
2020	5	5	4	80%

(Student Initial/Date)_____/__

Initial only after you have had sufficient time

to read and understand the information.

2. Job Placement Rates (Includes data for the two calendar years prior to reporting)

Calendar Year	Number of Students Who Began Program	Number of Graduates	Graduates Available for Employment	Graduates Employed in the Field	Placement Rate % Employed in the Field
2021	3	0	0	0	0
2020	5	4	4	0	0

You may obtain from the institution a list of the employment positions determined to be in the field for which a Student received education and training. Please ask your enrollment representative for this information.

(Student Initial/Date)_____

Initial only after you have had sufficient time

to read and understand the information.

3. <u>Gainfully Employed Categories (Includes data for the two calendar years prior to reporting)</u> <u>Part-Time vs. Full-Time Employment</u>

Calendar Year	Graduates Employed in the Field 20-29 Hours Per Week	Graduates Employed in the Field at Least 30 Hours Per Week	Total Graduates Employed in the Field
2021	0	0	0
2020	0	0	0

(Student Initial/Date) /

Initial only after you have had sufficient time



to read and understand the information.

4. Single Position vs. Concurrent Aggregated Position

Calendar Year	Graduates Employed in the Field in a Single Position	Graduates Employed in the Field in Concurrent Aggregated Positions	Total Graduates Employed in the Field	
2021	0	0	0	
2020	0	0	0	

(Student Initial/Date) /

Initial only after you have had sufficient time

to read and understand the information.

5. <u>Self-Employed/Freelance Positions</u>

Calendar Year	Graduates Employed who are Self- Employed or Working Freelance	Total Graduates Employed in the Field		
2021	0	0		
2020	0	0		

(Student Initial/Date)_____

Initial only after you have had sufficient time to read and understand the information.

6. Institutional Employment

Calendar Year	Graduates Employed in the field who are Employed by the Institution, an Employer Owned by the Institution, or an Employer who Shares Ownership with the Institution.	Total Graduates Employed in the Field	
2021	0	0	
2020	0	0	

(Student Initial/Date)____/___ Initial only after you have had sufficient time to read and understand the information.



800.861.6400 www.myunion.edu

School Performance Fact Sheet

CALENDAR YEARS 2021 and 2020

7. License Examination Passage Rates (includes data for the two calendar years prior to reporting)

** Not applicable. UI&U does not offer any programs that prepare for state registration or licensing exams. **

First Available Exam Date	Date Exam Results Announced	Total Graduates Employed in the Field	Number of Graduates in Calendar Year	Number of Graduates Taking Exam	Number Who Passed Exam	Number Who Failed Exam	Passage Rate
NA	NA	NA	NA	NA	NA	NA	NA

(Student Initial/Date) / / Initial only after you have had sufficient time

to read and understand the information.

8. <u>Salary and Wage Information (Includes data for the two calendar years prior to reporting)</u> Annual Salary and Wages Reported for Graduates Employed in the Field

Calendar Year	Graduates Available for Employment	Graduates Employed in the Field	\$15,000.0 0 - \$20,000.0 0	0 -	\$25,0001.0 0 - \$30,000.00	0 -	No Salary Information Reported
2021	0	0	0	0	0	0	0
2020	4	0	0	0	0	0	0

A list of sources used to substantiate salary disclosures is available from the School. Please ask your enrollment representative for this information.

(Student Initial/Date) / Initial only after you have had sufficient time to read and understand the information.

9. <u>Cost of Educational Program</u>: Estimated Total charges for the program for students completing ontime in **2021 and 2020 = \$72,200.00.** Additional charges may be incurred if the program is not completed on-time.

> (Student Initial/Date)____/___ Initial only after you have had sufficient time to read and understand the information.



School Performance Fact Sheet CALENDAR YEARS 2021 and 2020

10. Federal Student Loan Debt

Calendar Year	Most recent three year cohort default rate, as reported by the United States Department of Education. ⁽¹⁾	The percentage of enrolled students in Fall 2021 & Fall 2020 receiving federal student loans to pay for this program. ⁽²⁾	The average amount of federal student loan debt of 2021 & 2020 graduates who took out federal student loans at this institution. ⁽²⁾	The percentage of graduates in 2021 & 2020 who took out federal student loans to pay for this program. (2)	
2021	1.4% (FY2019)	100%	\$11,745 (2021) All Undergraduate	0%	
2020	1.4% (FY2019)	80%	\$10,332 (2020) All Undergraduate	75%	

- (1) The percentage of students who defaulted on their federal student loans is called the Cohort Default Rate (CDR). It shows the percentage of this school's students who were more than 270 days (9 months) behind on their federal student loans within three years of when the first payment was due. This is the most recent CDR reported by the U.S. Department of Education.
- (2) Calculation and data are derived from NCES-IPEDS as reported in the Student Financial Aid Component in the Fall 2020 and Fall 2021 collections, Group 1 (All Undergraduates).

(Student Initial/Date)____/___ Initial only after you have had sufficient time to read and understand the information.

This fact sheet is filed with the Bureau for Private Postsecondary Education. Regardless of any information you may have relating to completion rates, placement rates, starting salaries, or license exam passage rates, this fact sheet contains the information as calculated pursuant to state law.

Any questions a student may have regarding this fact sheet that have not been satisfactorily answered by the institution may be directed to the Bureau for Private Postsecondary Education at 1747 N. Market Blvd, Suite 225, Sacramento, CA 95834, <u>www.bppe.ca.gov</u>., toll-free telephone number 888-370-7589 or by fax (916) 263-1897.

STUDENT NAME - PRINT

STUDENT e-SIGNATURE

DATE

DATE

SCHOOL OFFICIAL e-SIGNATURE

Revision Date: Nov. 17, 2022 BS-MCHL



Definitions

- "Number of Students Who Began the Program" means the number of students who began a program who were scheduled to complete the program within 100% of the published program length within the reporting calendar year and excludes all students who cancelled during the cancellation period.
- "Students Available for Graduation" is the number of students who began the program minus the number of students who have died, been incarcerated, or been called to active military duty.
- "Number of On-time Graduates" is the number of students who completed the program within 100% of the published program length within the reporting calendar year.
- "On-time Completion Rate" is the number of on-time graduates divided by the number of students available for graduation.
- "150% Graduates" is the number of students who completed the program within 150% of the program length (includes on-time graduates).
- "150% Completion Rate" is the number of students who completed the program in the reported calendar year within 150% of the published program length, including on-time graduates, divided by the number of students available for graduation.
- "Graduates Available for Employment" means the number of graduates minus the number of graduates unavailable for employment.
- "Graduates Unavailable for Employment" means the graduates who, after graduation, die, become incarcerated, are called to active military duty, are international students that leave the United States or do not have a visa allowing employment in the United States, or are continuing their education in an accredited or bureau-approved postsecondary institution.
- "Graduates Employed in the Field" means graduates who beginning within six months after a student completes the applicable educational program are gainfully employed, whose employment has been reported, and for whom the institution has documented verification of employment. For occupations for which the state requires passing an examination, the six months period begins after the



announcement of the examination results for the first examination available after a student completes an applicable educational program.

- "Placement Rate Employed in the Field" is calculated by dividing the number of graduates gainfully employed in the field by the number of graduates available for employment.
- "Number of Graduates Taking Exam" is the number of graduates who took the first available exam in the reported calendar year.
- "First Available Exam Date" is the date for the first available exam after a student completed a program.
- "Passage Rate" is calculated by dividing the number of graduates who passed the exam by the number of graduates who took the reported licensing exam.
- "Number Who Passed First Available Exam" is the number of graduates who took and passed the first available licensing exam after completing the program.
- "Salary" is as reported by graduate or graduate's employer.
- "No Salary Information Reported" is the number of graduates for whom, after making reasonable attempts, the school was not able to obtain salary information.



SEPARATE STATEMENT: STUDENT'S RIGHT TO WITHDRAW/CANCEL

Withdrawal and Tuition Refund Policy - A withdrawal is considered to be a complete withdrawal from the university. The date of withdrawal is the earlier of:

- The date the student notifies the university; or
- The ending date of the previous term if the student fails to register for a new term/session; or
- The date the student specifies as the date of withdrawal if this date is after the date of notification.

The withdrawal can be written or verbal and sent directly to either the student's program office or communicated directly to the Registrar's Office. When a student withdraws from the university prior to the end of a term/session all incomplete courses for which the student is currently registered at the time of withdrawal will be recorded as W (withdrawn) on the student's transcript. If the withdrawal is effective at the end of the term/session, the grade as supplied by the evaluating faculty for each course will be posted to the student's transcript. A student who fails to notify Union Institute & University of withdrawal from the program is financially responsible for all tuition and fees charged for the complete term/session. Tuition is not prorated for coursework with earned academic credit. Refunds are determined by the effective date of a withdrawal. Tuition is adjusted when students withdraw completely from the program. The amount of the refund, if applicable, will be determined by the effective date of the withdrawal per the Schedule of Refunds. To view the appropriate refund and registration policies see this web page: https://myunion.edu/current-students/financial-resources/



800.861.6400 <u>www.myunion.edu</u>

School Performance Fact Sheet

CALENDAR YEARS 2021 and 2020

Credential/Program Level:	Master of Science in Organizational Leadership
Degree:	Master of Science in Organizational Leadership
Major:	Organizational Leadership
CIP Code:	52.0213
Credits Required:	36
Program Length:	48 Weeks

1. On-Time Completion Rates (Graduation Rates): Includes data for the two calendar years prior to reporting.

Calendar Year	Number of Students Who Began Program	Students Available for Graduation	Number of On-Time Graduates	On-Time Completion Rate
2021	10	10	4	40%
2020	6	6	5	83%

(Student Initial/Date)_____/____

Initial only after you have had sufficient time

to read and understand the information.

2. Job Placement Rates (Includes data for the two calendar years prior to reporting)

Calendar Year	Number of Students Who Began Program	Number of Graduates	Graduates Available for Employment	Graduates Employed in the Field	Placement Rate % Employed in the Field
2021	10	4	4	0	0
2020	6	5	5	0	0

You may obtain from the institution a list of the employment positions determined to be in the field for which a Student received education and training. Please ask your enrollment representative for this information.

(Student Initial/Date)

Initial only after you have had sufficient time to read and understand the information.

3. <u>Gainfully Employed Categories (Includes data for the two calendar years prior to reporting)</u> Part-Time vs. Full-Time Employment

Calendar Year	Graduates Employed in the Field 20-29 Hours Per Week	Graduates Employed in the Field at Least 30 Hours Per Week	Total Graduates Employed in the Field
2021	0	0	0
2020	0	0	0

(Student Initial/Date)____

Initial only after you have had sufficient time to read and understand the information.



4. Single Position vs. Concurrent Aggregated Position

Calendar Year	Graduates Employed in the Field in a Single Position	Graduates Employed in the Field in Concurrent Aggregated Positions	Total Graduates Employed in the Field
2021	0	0	0
2020	0	0	0

(Student Initial/Date)_____/____

Initial only after you have had sufficient time to read and understand the information.

5. Self-Employed/Freelance Positions

Calendar Year	Graduates Employed who are Self- Employed or Working Freelance	Total Graduates Employed in the Field
2021	0	0
2020	0	0

(Student Initial/Date)_____/____

Initial only after you have had sufficient time to read and understand the information.

6. Institutional Employment

Calendar Year	Graduates Employed in the field who are Employed by the Institution, an Employer Owned by the Institution, or an Employer who Shares Ownership with the Institution.	Total Graduates Employed in the Field
2021	0	0
2020	0	0

(Student Initial/Date)_____/___

Initial only after you have had sufficient time to read and understand the information.

7. License Examination Passage Rates (includes data for the two calendar years prior to reporting)



800.861.6400 <u>www.myunion.edu</u>

School Performance Fact Sheet

CALENDAR YEARS 2021 and 2020

** Not applicable. UI&U does not offer any programs that prepare for state registration or licensing exams. **

First Available Exam Date	Date Exam Results Announced	Total Graduates Employed in the Field	Number of Graduates in Calendar Year	Number of Graduates Taking Exam	Number Who Passed Exam	Number Who Failed Exam	Passage Rate
NA	NA	NA	NA	NA	NA	NA	NA

(Student Initial/Date) / Initial only after you have had sufficient time to read and understand the information.

8. <u>Salary and Wage Information (Includes data for the two calendar years prior to reporting)</u> Annual Salary and Wages Reported for Graduates Employed in the Field

Calendar Year	Graduates Available for Employment	Graduates Employed in the Field	\$15,000.0 0 - \$20,000.0 0	0 -	\$25,0001.0 0 - \$30,000.00	0 -	No Salary Information Reported
2021	4	0	0	0	0	0	0
2020	5	0	0	0	0	0	0

A list of sources used to substantiate salary disclosures is available from the School. Please ask your enrollment representative for this information.

(Student Initial/Date)/_	
Initial only after you have had suffic	cient time
to read and understand the info	ormation.

9. <u>Cost of Educational Program</u>: Estimated Total charges for the program for students completing ontime in **2021 and 2020 = \$23,664.00.** Additional charges may be incurred if the program is not completed on-time.

> (Student Initial/Date)____/___ Initial only after you have had sufficient time to read and understand the information.

10. Federal Student Loan Debt



800.861.6400 <u>www.myunion.edu</u>

School Performance Fact Sheet

C	DAR Y	EARS	2021 a	and 2020	

Calendar	r Year	Most recent three year cohort default rate, as reported by the United States Department of Education. ⁽¹⁾	The percentage of enrolled students in Fall 2021 & Fall 2020 receiving federal student loans to pay for this program. ⁽²⁾	The average amount of federal student loan debt of 2021 & 2020 graduates who took out federal student loans at this institution. ⁽²⁾	The percentage of graduates in 2021 & 2020 who took out federal student loans to pay for this program. (2)
202	1	1.4% (FY2019)	90%	\$11,745 (2021) All Undergraduate	86%
202	0	1.4% (FY2019)	50%	\$10,332 (2020) All Undergraduate	40%

- (1) The percentage of students who defaulted on their federal student loans is called the Cohort Default Rate (CDR). It shows the percentage of this school's students who were more than 270 days (9 months) behind on their federal student loans within three years of when the first payment was due. This is the most recent CDR reported by the U.S. Department of Education.
- (2) Calculation and data are derived from NCES-IPEDS as reported in the Student Financial Aid Component in the Fall 2020 and Fall 2021 collections, Group 1 (All Undergraduates).

(Student Initial/Date)____/___ Initial only after you have had sufficient time

to read and understand the information.

This fact sheet is filed with the Bureau for Private Postsecondary Education. Regardless of any information you may have relating to completion rates, placement rates, starting salaries, or license exam passage rates, this fact sheet contains the information as calculated pursuant to state law.

Any questions a student may have regarding this fact sheet that have not been satisfactorily answered by the institution may be directed to the Bureau for Private Postsecondary Education at 1747 N. Market Blvd, Suite 225, Sacramento, CA 95834, <u>www.bppe.ca.gov</u>., toll-free telephone number 888-370-7589 or by fax (916) 263-1897.

STUDENT NAME - PRINT

STUDENT e-SIGNATURE

DATE

SCHOOL OFFICIAL e-SIGNATURE

DATE



Definitions

- "Number of Students Who Began the Program" means the number of students who began a program who were scheduled to complete the program within 100% of the published program length within the reporting calendar year and excludes all students who cancelled during the cancellation period.
- "Students Available for Graduation" is the number of students who began the program minus the number of students who have died, been incarcerated, or been called to active military duty.
- "Number of On-time Graduates" is the number of students who completed the program within 100% of the published program length within the reporting calendar year.
- "On-time Completion Rate" is the number of on-time graduates divided by the number of students available for graduation.
- "150% Graduates" is the number of students who completed the program within 150% of the program length (includes on-time graduates).
- "150% Completion Rate" is the number of students who completed the program in the reported calendar year within 150% of the published program length, including on-time graduates, divided by the number of students available for graduation.
- "Graduates Available for Employment" means the number of graduates minus the number of graduates unavailable for employment.
- "Graduates Unavailable for Employment" means the graduates who, after graduation, die, become incarcerated, are called to active military duty, are international students that leave the United States or do not have a visa allowing employment in the United States, or are continuing their education in an accredited or bureau-approved postsecondary institution.
- "Graduates Employed in the Field" means graduates who beginning within six months after a student completes the applicable educational program are gainfully employed, whose employment has been reported, and for whom the institution has documented verification of employment. For occupations for which the state requires passing an examination, the six months period begins after the



announcement of the examination results for the first examination available after a student completes an applicable educational program.

- "Placement Rate Employed in the Field" is calculated by dividing the number of graduates gainfully employed in the field by the number of graduates available for employment.
- "Number of Graduates Taking Exam" is the number of graduates who took the first available exam in the reported calendar year.
- "First Available Exam Date" is the date for the first available exam after a student completed a program.
- "Passage Rate" is calculated by dividing the number of graduates who passed the exam by the number of graduates who took the reported licensing exam.
- "Number Who Passed First Available Exam" is the number of graduates who took and passed the first available licensing exam after completing the program.
- "Salary" is as reported by graduate or graduate's employer.
- "No Salary Information Reported" is the number of graduates for whom, after making reasonable attempts, the school was not able to obtain salary information.



SEPARATE STATEMENT: STUDENT'S RIGHT TO WITHDRAW/CANCEL

Withdrawal and Tuition Refund Policy - A withdrawal is considered to be a complete withdrawal from the university. The date of withdrawal is the earlier of:

- The date the student notifies the university; or
- The ending date of the previous term if the student fails to register for a new term/session; or
- The date the student specifies as the date of withdrawal if this date is after the date of notification.

The withdrawal can be written or verbal and sent directly to either the student's program office or communicated directly to the Registrar's Office. When a student withdraws from the university prior to the end of a term/session all incomplete courses for which the student is currently registered at the time of withdrawal will be recorded as W (withdrawn) on the student's transcript. If the withdrawal is effective at the end of the term/session, the grade as supplied by the evaluating faculty for each course will be posted to the student's transcript. A student who fails to notify Union Institute & University of withdrawal from the program is financially responsible for all tuition and fees charged for the complete term/session. Tuition is not prorated for coursework with earned academic credit. Refunds are determined by the effective date of a withdrawal. Tuition is adjusted when students withdraw completely from the program. The amount of the refund, if applicable, will be determined by the effective date of the withdrawal per the Schedule of Refunds. To view the appropriate refund and registration policies see this web page: https://myunion.edu/current-students/financial-resources/



800.861.6400 www.myunion.edu

School Performance Fact Sheet CALENDAR YEARS 2020 and 2021

Credential/Program Level:	Graduate Certificate in Online Teaching and Learning
Degree:	Certificate
Major:	Online Teaching and Learning
CIP Code:	13.1211
Credits Required:	12
Program Length:	32 Weeks

NEW PROGRAM: This program is new. Therefore, the number of students who graduate, the number of students who are placed, or the starting salary you can earn after finishing the educational program are unknown at this time. Information regarding general salary and placement statistics may be available from government sources or from the institution, but is not equivalent to actual performance data. CEC 94910(e), 5 CCR 74112(b)

The date the program began:	The estimated date of availability for two full years of data:
8/29/2022	4/9/2025

Student's Initial's: _____ Date: _____

Initial only after you have had sufficient time to read and understand the information

1. On-Time Completion Rates (Graduation Rates): Includes data for the two calendar years prior to reporting.

Calendar Year	Number of Students Who Began Program	Students Available for Graduation	Number of On-Time Graduates	On-Time Completion Rate
2021	0	0	0	0%
2020	0	0	0	0%

(Student Initial/Date)_____/____

Initial only after you have had sufficient time

to read and understand the information.

2. Job Placement Rates (Includes data for the two calendar years prior to reporting)

Calendar Year	Number of Students Who Began Program	Number of Graduates	Graduates Available for Employment	Graduates Employed in the Field	Placement Rate % Employed in the Field
2021	0	0	0	0	0
2020	0	0	0	0	0

You may obtain from the institution a list of the employment positions determined to be in the field for which a Student received education and training. Please ask your enrollment representative for this information.

(Student Initial/Date)_____/____

Initial only after you have had sufficient time

to read and understand the information.

3. <u>Gainfully Employed Categories (Includes data for the two calendar years prior to reporting)</u> Part-Time vs. Full-Time Employment

Calendar Year	Graduates Employed in the Field 20-29 Hours Per Week	Graduates Employed in the Field at Least 30 Hours Per Week	Total Graduates Employed in the Field	
2021	0	0	0	
2020	0	0	0	

(Student Initial/Date)_____/_

Initial only after you have had sufficient time

to read and understand the information.

4. Single Position vs. Concurrent Aggregated Position

Calendar Year	Graduates Employed in the Field in a Single Position	Graduates Employed in the Field in Concurrent Aggregated Positions	Total Graduates Employed in the Field
2021	0	0	0
2020	0	0	0

(Student Initial/Date)____/

Initial only after you have had sufficient time to read and understand the information.

5. Self-Employed/Freelance Positions

Calendar Year	Graduates Employed who are Self- Employed or Working Freelance	Total Graduates Employed in the Field
2021	0	0
2020	0	0

(Student Initial/Date)_____/____

Initial only after you have had sufficient time to read and understand the information.

6. Institutional Employment

Calendar Year	Graduates Employed in the field who are Employed by the Institution, an Employer Owned by the Institution, or an Employer who Shares Ownership with the Institution.	Total Graduates Employed in the Field
2021	0	0
2020	0	0

(Student Initial/Date)____/___ Initial only after you have had sufficient time

to read and understand the information.

7. License Examination Passage Rates (includes data for the two calendar years prior to reporting)

** Not applicable. UI&U does not offer any programs that prepare for state registration or licensing exams. **

First Available Exam Date	Date Exam Results Announced	Total Graduates Employed in the Field	Number of Graduates in Calendar Year	Number of Graduates Taking Exam	Number Who Passed Exam	Number Who Failed Exam	Passage Rate
NA	NA	NA	NA	NA	NA	NA	NA

(Student Initial/Date)____/___ Initial only after you have had sufficient

Initial only after you have had sufficient time to read and understand the information.

8. <u>Salary and Wage Information (Includes data for the two calendar years prior to reporting)</u> Annual Salary and Wages Reported for Graduates Employed in the Field

Calendar Year	Graduates Available for Employment	Graduates Employed in the Field	\$15,000.00 - \$20,000.00	\$20,0001.0 0 - \$25,000.00	\$25,0001.0 0 - \$30,000.00	\$30,0001.0 0 - \$35,000.00	No Salary Information Reported
2021	0	0	0	0	0	0	0
2020	0	0	0	0	0	0	0

A list of sources used to substantiate salary disclosures is available from the School. Please ask your enrollment representative for this information.

(Student Initial/Date) / / / / Initial only after you have had sufficient time to read and understand the information.

9. <u>Cost of Educational Program</u>: Estimated Total charges for the program for students completing ontime in **2021 and 2020 = .** Additional charges may be incurred if the program is not completed on-time.

10. Federal Student Loan Debt

Calendar Year	Most recent three year cohort default rate, as reported by the United States Department of Education. ⁽¹⁾	The percentage of enrolled students in Fall 2021 & Fall 2020 receiving federal student loans to pay for this program. ⁽²⁾	The average amount of federal student loan debt of 2021 & 2020 graduates who took out federal student loans at this institution. ⁽²⁾	The percentage of graduates in 2021 & 2020 who took out federal student loans to pay for this program. (2)
2021	1.4% (FY2019)	0%	\$11,745 (2021) All Undergraduate	0%
2020	1.4% (FY2019)	0%	\$10,332 (2020) All Undergraduate	0%

- (1) The percentage of students who defaulted on their federal student loans is called the Cohort Default Rate (CDR). It shows the percentage of this school's students who were more than 270 days (9 months) behind on their federal student loans within three years of when the first payment was due. This is the most recent CDR reported by the U.S. Department of Education.
- (2) Calculation and data are derived from NCES-IPEDS as reported in the Student Financial Aid Component in the Fall 2020 and Fall 2021 collections, Group 1 (All Undergraduates).

This fact sheet is filed with the Bureau for Private Postsecondary Education. Regardless of any information you may have relating to completion rates, placement rates, starting salaries, or license exam passage rates, this fact sheet contains the information as calculated pursuant to state law.

Revision Date: May 1, 2019 *Certificate - OTL* Any questions a student may have regarding this fact sheet that have not been satisfactorily answered by the institution may be directed to the Bureau for Private Postsecondary Education at 1747 N. Market Blvd, Suite 225, Sacramento, CA 95834, <u>www.bppe.ca.gov</u>., toll-free telephone number 888-370-7589 or by fax (916) 263-1897.

STUDENT NAME - PRINT

STUDENT e-SIGNATURE

DATE

SCHOOL OFFICIAL e-SIGNATURE

DATE

Definitions

- "Number of Students Who Began the Program" means the number of students who began a program who were scheduled to complete the program within 100% of the published program length within the reporting calendar year and excludes all students who cancelled during the cancellation period.
- "Students Available for Graduation" is the number of students who began the program minus the number of students who have died, been incarcerated, or been called to active military duty.
- "Number of On-time Graduates" is the number of students who completed the program within 100% of the published program length within the reporting calendar year.
- "On-time Completion Rate" is the number of on-time graduates divided by the number of students available for graduation.
- "150% Graduates" is the number of students who completed the program within 150% of the program length (includes on-time graduates).
- "150% Completion Rate" is the number of students who completed the program in the reported calendar year within 150% of the published program length, including on-time graduates, divided by the number of students available for graduation.
- "Graduates Available for Employment" means the number of graduates minus the number of graduates unavailable for employment.
- "Graduates Unavailable for Employment" means the graduates who, after graduation, die, become incarcerated, are called to active military duty, are international students that leave the United States or do not have a visa allowing employment in the United States, or are continuing their education in an accredited or bureau-approved postsecondary institution.
- "Graduates Employed in the Field" means graduates who beginning within six months after a student completes the applicable educational program are gainfully employed, whose employment has been reported, and for whom the institution has documented verification of employment. For occupations for which the state requires passing an examination, the six months period begins after the announcement of the examination results for the first examination available after a student completes an applicable educational program.
- "Placement Rate Employed in the Field" is calculated by dividing the number of graduates gainfully employed in the field by the number of graduates available for employment.

- "Number of Graduates Taking Exam" is the number of graduates who took the first available exam in the reported calendar year.
- "First Available Exam Date" is the date for the first available exam after a student completed a program.
- "Passage Rate" is calculated by dividing the number of graduates who passed the exam by the number of graduates who took the reported licensing exam.
- "Number Who Passed First Available Exam" is the number of graduates who took and passed the first available licensing exam after completing the program.
- "Salary" is as reported by graduate or graduate's employer.
- "No Salary Information Reported" is the number of graduates for whom, after making reasonable attempts, the school was not able to obtain salary information.

SEPARATE STATEMENT: STUDENT'S RIGHT TO WITHDRAW/CANCEL

Withdrawal and Tuition Refund Policy - A withdrawal is considered to be a complete withdrawal from the university. The date of withdrawal is the earlier of:

- The date the student notifies the university; or
- The ending date of the previous term if the student fails to register for a new term/session; or

• The date the student specifies as the date of withdrawal if this date is after the date of notification. The withdrawal can be written or verbal and sent directly to either the student's program office or communicated directly to the Registrar's Office. When a student withdraws from the university prior to the end of a term/session all incomplete courses for which the student is currently registered at the time of withdrawal will be recorded as W (withdrawn) on the student's transcript. If the withdrawal is effective at the end of the term/session, the grade as supplied by the evaluating faculty for each course will be posted to the student's transcript. A student who fails to notify Union Institute & University of withdrawal from the program is financially responsible for all tuition and fees charged for the complete term/session. Tuition is not prorated for coursework with earned academic credit. Refunds are determined by the effective date of a withdrawal. Tuition is adjusted when students withdraw completely from the program. The amount of the refund, if applicable, will be determined by the effective date of the withdrawal per the Schedule of Refunds. To view the appropriate refund and registration policies see this web page: <u>https://myunion.edu/current-</u> students/financial-resources/

Student Signature

Employee Signature:

Date

Date



800.861.6400 <u>www.myunion.edu</u>

School Performance Fact Sheet

CALENDAR YEARS 2021 and 2020

Credential/Program Level:	Doctor of Philosophy with a major in Interdisciplinary Studies
Degree:	Doctor of Philosophy with a major in Interdisciplinary Studies
Major:	Ph.D. in Interdisciplinary Studies
CIP Code:	30.9999
Credits Required:	66
Program Length:	190 Weeks

1. On-Time Completion Rates (Graduation Rates): Includes data for the two calendar years prior to reporting.

Calendar Year	Number of Students Who Began Program	Students Available for Graduation	Number of On-Time Graduates	On-Time Completion Rate
2021	3	3	0	0%
2020	1	1	1	100%

(Student Initial/Date)_____/___

Initial only after you have had sufficient time

to read and understand the information.

2. Job Placement Rates (Includes data for the two calendar years prior to reporting)

Calendar Year	Number of Students Who Began Program	Number of Graduates	Graduates Available for Employment	Graduates Employed in the Field	Placement Rate % Employed in the Field
2021	3	0	0	0	0
2020	1	1	1	0	0

You may obtain from the institution a list of the employment positions determined to be in the field for which a Student received education and training. Please ask your enrollment representative for this information.

(Student Initial/Date)

Initial only after you have had sufficient time to read and understand the information.

3. <u>Gainfully Employed Categories (Includes data for the two calendar years prior to reporting)</u> Part-Time vs. Full-Time Employment

Calendar Year	Graduates Employed in the Field 20-29 Hours Per Week	Graduates Employed in the Field at Least 30 Hours Per Week	Total Graduates Employed in the Field
2021	0	0	0
2020	0	0	0

(Student Initial/Date)____

Initial only after you have had sufficient time to read and understand the information.



4. Single Position vs. Concurrent Aggregated Position

Calendar Year	Graduates Employed in the Field in a Single Position	Graduates Employed in the Field in Concurrent Aggregated Positions	Total Graduates Employed in the Field
2021	0	0	0
2020	0	0	0

(Student Initial/Date)_____/____

Initial only after you have had sufficient time to read and understand the information.

5. Self-Employed/Freelance Positions

Calendar Year	Graduates Employed who are Self- Employed or Working Freelance	Total Graduates Employed in the Field
2021	0	0
2020	0	0

(Student Initial/Date)_____/____

Initial only after you have had sufficient time to read and understand the information.

6. Institutional Employment

Calendar Year	Graduates Employed in the field who are Employed by the Institution, an Employer Owned by the Institution, or an Employer who Shares Ownership with the Institution.	Total Graduates Employed in the Field
2021	0	0
2020	0	0

Initial only after you have had sufficient time to read and understand the information.

7. License Examination Passage Rates (includes data for the two calendar years prior to reporting)



800.861.6400 <u>www.myunion.edu</u>

School Performance Fact Sheet

CALENDAR YEARS 2021 and 2020

** Not applicable. UI&U does not offer any programs that prepare for state registration or licensing exams. **

First Available Exam Date	Date Exam Results Announced	Total Graduates Employed in the Field	Number of Graduates in Calendar Year	Number of Graduates Taking Exam	Number Who Passed Exam	Number Who Failed Exam	Passage Rate
NA	NA	NA	NA	NA	NA	NA	NA

(Student Initial/Date) / Initial only after you have had sufficient time to read and understand the information.

8. <u>Salary and Wage Information (Includes data for the two calendar years prior to reporting)</u> Annual Salary and Wages Reported for Graduates Employed in the Field

Calendar Year	Graduates Available for Employment	Graduates Employed in the Field	\$15,000.0 0 - \$20,000.0 0	\$20,0001.0 0 - \$25,000.00	0 -	\$30,0001.0 0 - \$35,000.00	No Salary Information Reported
2021	0	0	0	0	0	0	0
2020	1	0	0	0	0	0	0

A list of sources used to substantiate salary disclosures is available from the School. Please ask your enrollment representative for this information.

(Student Initial/Date)/_	
Initial only after you have had suffic	cient time
to read and understand the info	ormation.

9. <u>Cost of Educational Program</u>: Estimated Total charges for the program for students completing ontime in **2021 and 2020 = \$80,556.00.** Additional charges may be incurred if the program is not completed on-time.

> (Student Initial/Date)____/___ Initial only after you have had sufficient time to read and understand the information.

10. Federal Student Loan Debt



800.861.6400 <u>www.myunion.edu</u>

School Performance Fact Sheet CALENDAR YEARS 2021 and 2020

Calendar Year	Most recent three year cohort default rate, as reported by the United States Department of Education. ⁽¹⁾	The percentage of enrolled students in Fall 2021 & Fall 2020 receiving federal student loans to pay for this program. ⁽²⁾	The average amount of federal student loan debt of 2021 & 2020 graduates who took out federal student loans at this institution. ⁽²⁾	The percentage of graduates in 2021 & 2020 who took out federal student loans to pay for this program. (2)
2021	1.4% (FY2019)	100%	\$11,745 (2021) All Undergraduate	100%
2020	1.4% (FY2019)	0%	\$10,332 (2020) All Undergraduate	0%

- (1) The percentage of students who defaulted on their federal student loans is called the Cohort Default Rate (CDR). It shows the percentage of this school's students who were more than 270 days (9 months) behind on their federal student loans within three years of when the first payment was due. This is the most recent CDR reported by the U.S. Department of Education.
- (2) Calculation and data are derived from NCES-IPEDS as reported in the Student Financial Aid Component in the Fall 2020 and Fall 2021 collections, Group 1 (All Undergraduates).

(Student Initial/Date)____/____ Initial only after you have had sufficient time

to read and understand the information.

This fact sheet is filed with the Bureau for Private Postsecondary Education. Regardless of any information you may have relating to completion rates, placement rates, starting salaries, or license exam passage rates, this fact sheet contains the information as calculated pursuant to state law.

Any questions a student may have regarding this fact sheet that have not been satisfactorily answered by the institution may be directed to the Bureau for Private Postsecondary Education at 1747 N. Market Blvd, Suite 225, Sacramento, CA 95834, <u>www.bppe.ca.gov</u>., toll-free telephone number 888-370-7589 or by fax (916) 263-1897.

STUDENT NAME - PRINT

STUDENT e-SIGNATURE

DATE

SCHOOL OFFICIAL e-SIGNATURE

DATE



Definitions

- "Number of Students Who Began the Program" means the number of students who began a program who were scheduled to complete the program within 100% of the published program length within the reporting calendar year and excludes all students who cancelled during the cancellation period.
- "Students Available for Graduation" is the number of students who began the program minus the number of students who have died, been incarcerated, or been called to active military duty.
- "Number of On-time Graduates" is the number of students who completed the program within 100% of the published program length within the reporting calendar year.
- "On-time Completion Rate" is the number of on-time graduates divided by the number of students available for graduation.
- "150% Graduates" is the number of students who completed the program within 150% of the program length (includes on-time graduates).
- "150% Completion Rate" is the number of students who completed the program in the reported calendar year within 150% of the published program length, including on-time graduates, divided by the number of students available for graduation.
- "Graduates Available for Employment" means the number of graduates minus the number of graduates unavailable for employment.
- "Graduates Unavailable for Employment" means the graduates who, after graduation, die, become incarcerated, are called to active military duty, are international students that leave the United States or do not have a visa allowing employment in the United States, or are continuing their education in an accredited or bureau-approved postsecondary institution.
- "Graduates Employed in the Field" means graduates who beginning within six months after a student completes the applicable educational program are gainfully employed, whose employment has been reported, and for whom the institution has documented verification of employment. For occupations for which the state requires passing an examination, the six months period begins after the



announcement of the examination results for the first examination available after a student completes an applicable educational program.

- "Placement Rate Employed in the Field" is calculated by dividing the number of graduates gainfully employed in the field by the number of graduates available for employment.
- "Number of Graduates Taking Exam" is the number of graduates who took the first available exam in the reported calendar year.
- "First Available Exam Date" is the date for the first available exam after a student completed a program.
- "Passage Rate" is calculated by dividing the number of graduates who passed the exam by the number of graduates who took the reported licensing exam.
- "Number Who Passed First Available Exam" is the number of graduates who took and passed the first available licensing exam after completing the program.
- "Salary" is as reported by graduate or graduate's employer.
- "No Salary Information Reported" is the number of graduates for whom, after making reasonable attempts, the school was not able to obtain salary information.



SEPARATE STATEMENT: STUDENT'S RIGHT TO WITHDRAW/CANCEL

Withdrawal and Tuition Refund Policy - A withdrawal is considered to be a complete withdrawal from the university. The date of withdrawal is the earlier of:

- The date the student notifies the university; or
- The ending date of the previous term if the student fails to register for a new term/session; or
- The date the student specifies as the date of withdrawal if this date is after the date of notification.

The withdrawal can be written or verbal and sent directly to either the student's program office or communicated directly to the Registrar's Office. When a student withdraws from the university prior to the end of a term/session all incomplete courses for which the student is currently registered at the time of withdrawal will be recorded as W (withdrawn) on the student's transcript. If the withdrawal is effective at the end of the term/session, the grade as supplied by the evaluating faculty for each course will be posted to the student's transcript. A student who fails to notify Union Institute & University of withdrawal from the program is financially responsible for all tuition and fees charged for the complete term/session. Tuition is not prorated for coursework with earned academic credit. Refunds are determined by the effective date of a withdrawal. Tuition is adjusted when students withdraw completely from the program. The amount of the refund, if applicable, will be determined by the effective date of the withdrawal per the Schedule of Refunds. To view the appropriate refund and registration policies see this web page: https://myunion.edu/current-students/financial-resources/



800.861.6400 www.myunion.edu

School Performance Fact Sheet CALENDAR YEARS 2020 and 2021

Credential/Program Level:	Doctor of Philosophy- All But Dissertation
Degree:	PHD-ABD
Major:	All But Dissertation - IDS
CIP Code:	30.9999
Credits Required:	12
Program Length:	9 Weeks

NEW PROGRAM: This program is new. Therefore, the number of students who graduate, the number of students who are placed, or the starting salary you can earn after finishing the educational program are unknown at this time. Information regarding general salary and placement statistics may be available from government sources or from the institution, but is not equivalent to actual performance data. CEC 94910(e), 5 CCR 74112(b)

The date the program began:	The estimated date of availability for two full years of data:
9/27/2021	11/29/2023

Student's Initial's: _____ Date: _____

Initial only after you have had sufficient time to read and understand the information

1. On-Time Completion Rates (Graduation Rates): Includes data for the two calendar years prior to reporting.

Calendar Year	Number of Students Who Began Program	Students Available for Graduation	Number of On-Time Graduates	On-Time Completion Rate
2021	0	0	0	0%
2020	0	0	0	0%

(Student Initial/Date)_____/____

Initial only after you have had sufficient time

to read and understand the information.

2. Job Placement Rates (Includes data for the two calendar years prior to reporting)

Calendar Year	Number of Students Who Began Program	Number of Graduates	Graduates Available for Employment	Graduates Employed in the Field	Placement Rate % Employed in the Field
2021	0	0	0	0	0
2020	0	0	0	0	0

You may obtain from the institution a list of the employment positions determined to be in the field for which a Student received education and training. Please ask your enrollment representative for this information.

(Student Initial/Date)_____/____

Initial only after you have had sufficient time

to read and understand the information.

3. <u>Gainfully Employed Categories (Includes data for the two calendar years prior to reporting)</u> Part-Time vs. Full-Time Employment

Calendar Year	Graduates Employed in the Field 20-29 Hours Per Week	Graduates Employed in the Field at Least 30 Hours Per Week	Total Graduates Employed in the Field
2021	0	0	0
2020	0	0	0

(Student Initial/Date)_____/_

Initial only after you have had sufficient time to read and understand the information.

to read and understand the information

4. Single Position vs. Concurrent Aggregated Position

Calendar Year	Graduates Employed in the Field in a Single Position	Graduates Employed in the Field in Concurrent Aggregated Positions	Total Graduates Employed in the Field
2021	0	0	0
2020	0	0	0

(Student Initial/Date)____/___

Initial only after you have had sufficient time to read and understand the information.

5. Self-Employed/Freelance Positions

Calendar Year	Graduates Employed who are Self- Employed or Working Freelance	Total Graduates Employed in the Field
2021	0	0
2020	0	0

(Student Initial/Date)_____/____

Initial only after you have had sufficient time to read and understand the information.

6. Institutional Employment

Calendar Year	Graduates Employed in the field who are Employed by the Institution, an Employer Owned by the Institution, or an Employer who Shares Ownership with the Institution.	Total Graduates Employed in the Field
2021	0	0
2020	0	0

(Student Initial/Date)____/___ Initial only after you have had sufficient time

to read and understand the information.

7. License Examination Passage Rates (includes data for the two calendar years prior to reporting)

** Not applicable. UI&U does not offer any programs that prepare for state registration or licensing exams. **

First Available Exam Date	Date Exam Results Announced	Total Graduates Employed in the Field	Number of Graduates in Calendar Year	Number of Graduates Taking Exam	Number Who Passed Exam	Number Who Failed Exam	Passage Rate
NA	NA	NA	NA	NA	NA	NA	NA

Initial only after you have had sufficient time to read and understand the information.

8. <u>Salary and Wage Information (Includes data for the two calendar years prior to reporting)</u> Annual Salary and Wages Reported for Graduates Employed in the Field

Calendar Year	Graduates Available for Employment	Graduates Employed in the Field	\$15,000.00 - \$20,000.00	\$20,0001.0 0 - \$25,000.00	\$25,0001.0 0 - \$30,000.00	\$30,0001.0 0 - \$35,000.00	No Salary Information Reported
2021	0	0	0	0	0	0	0
2020	0	0	0	0	0	0	0

A list of sources used to substantiate salary disclosures is available from the School. Please ask your enrollment representative for this information.

(Student Initial/Date)____/____ Initial only after you have had sufficient time to read and understand the information.

9. <u>Cost of Educational Program</u>: Estimated Total charges for the program for students completing ontime in **2021 and 2020 = .** Additional charges may be incurred if the program is not completed on-time.

10. Federal Student Loan Debt

Calendar Year	Most recent three year cohort default rate, as reported by the United States Department of Education. ⁽¹⁾	The percentage of enrolled students in Fall 2021 & Fall 2020 receiving federal student loans to pay for this program. ⁽²⁾	The average amount of federal student loan debt of 2021 & 2020 graduates who took out federal student loans at this institution. ⁽²⁾	The percentage of graduates in 2021 & 2020 who took out federal student loans to pay for this program. (2)
2021	1.4% (FY2019)	0%	\$11,745 (2021) All Undergraduate	0%
2020	1.4% (FY2019)	0%	\$10,332 (2020) All Undergraduate	0%

- (1) The percentage of students who defaulted on their federal student loans is called the Cohort Default Rate (CDR). It shows the percentage of this school's students who were more than 270 days (9 months) behind on their federal student loans within three years of when the first payment was due. This is the most recent CDR reported by the U.S. Department of Education.
- (2) Calculation and data are derived from NCES-IPEDS as reported in the Student Financial Aid Component in the Fall 2020 and Fall 2021 collections, Group 1 (All Undergraduates).

This fact sheet is filed with the Bureau for Private Postsecondary Education. Regardless of any information you may have relating to completion rates, placement rates, starting salaries, or license exam passage rates, this fact sheet contains the information as calculated pursuant to state law.

Revision Date: May 1, 2019 PHD-ABD - IDS Any questions a student may have regarding this fact sheet that have not been satisfactorily answered by the institution may be directed to the Bureau for Private Postsecondary Education at 1747 N. Market Blvd, Suite 225, Sacramento, CA 95834, <u>www.bppe.ca.gov</u>., toll-free telephone number 888-370-7589 or by fax (916) 263-1897.

STUDENT NAME - PRINT

STUDENT e-SIGNATURE

DATE

SCHOOL OFFICIAL e-SIGNATURE

DATE

Definitions

- "Number of Students Who Began the Program" means the number of students who began a program who were scheduled to complete the program within 100% of the published program length within the reporting calendar year and excludes all students who cancelled during the cancellation period.
- "Students Available for Graduation" is the number of students who began the program minus the number of students who have died, been incarcerated, or been called to active military duty.
- "Number of On-time Graduates" is the number of students who completed the program within 100% of the published program length within the reporting calendar year.
- "On-time Completion Rate" is the number of on-time graduates divided by the number of students available for graduation.
- "150% Graduates" is the number of students who completed the program within 150% of the program length (includes on-time graduates).
- "150% Completion Rate" is the number of students who completed the program in the reported calendar year within 150% of the published program length, including on-time graduates, divided by the number of students available for graduation.
- "Graduates Available for Employment" means the number of graduates minus the number of graduates unavailable for employment.
- "Graduates Unavailable for Employment" means the graduates who, after graduation, die, become incarcerated, are called to active military duty, are international students that leave the United States or do not have a visa allowing employment in the United States, or are continuing their education in an accredited or bureau-approved postsecondary institution.
- "Graduates Employed in the Field" means graduates who beginning within six months after a student completes the applicable educational program are gainfully employed, whose employment has been reported, and for whom the institution has documented verification of employment. For occupations for which the state requires passing an examination, the six months period begins after the announcement of the examination results for the first examination available after a student completes an applicable educational program.
- "Placement Rate Employed in the Field" is calculated by dividing the number of graduates gainfully employed in the field by the number of graduates available for employment.

- "Number of Graduates Taking Exam" is the number of graduates who took the first available exam in the reported calendar year.
- "First Available Exam Date" is the date for the first available exam after a student completed a program.
- "Passage Rate" is calculated by dividing the number of graduates who passed the exam by the number of graduates who took the reported licensing exam.
- "Number Who Passed First Available Exam" is the number of graduates who took and passed the first available licensing exam after completing the program.
- "Salary" is as reported by graduate or graduate's employer.
- "No Salary Information Reported" is the number of graduates for whom, after making reasonable attempts, the school was not able to obtain salary information.

SEPARATE STATEMENT: STUDENT'S RIGHT TO WITHDRAW/CANCEL

Withdrawal and Tuition Refund Policy - A withdrawal is considered to be a complete withdrawal from the university. The date of withdrawal is the earlier of:

- The date the student notifies the university; or
- The ending date of the previous term if the student fails to register for a new term/session; or

• The date the student specifies as the date of withdrawal if this date is after the date of notification. The withdrawal can be written or verbal and sent directly to either the student's program office or communicated directly to the Registrar's Office. When a student withdraws from the university prior to the end of a term/session all incomplete courses for which the student is currently registered at the time of withdrawal will be recorded as W (withdrawn) on the student's transcript. If the withdrawal is effective at the end of the term/session, the grade as supplied by the evaluating faculty for each course will be posted to the student's transcript. A student who fails to notify Union Institute & University of withdrawal from the program is financially responsible for all tuition and fees charged for the complete term/session. Tuition is not prorated for coursework with earned academic credit. Refunds are determined by the effective date of a withdrawal. Tuition is adjusted when students withdraw completely from the program. The amount of the refund, if applicable, will be determined by the effective date of the withdrawal per the Schedule of Refunds. To view the appropriate refund and registration policies see this web page: <u>https://myunion.edu/current-</u> students/financial-resources/

Student Signature

Employee Signature:

Date

Date



800.861.6400 <u>www.myunion.edu</u>

School Performance Fact Sheet

CALENDAR YEARS 2021 and 2020

Credential/Program Level:	Bachelor of Arts with a major in Psychology
Degree:	Bachelor of Arts
Major:	Psychology
CIP Code:	42.0101
Credits Required:	120
Program Length:	160 Weeks

1. On-Time Completion Rates (Graduation Rates): Includes data for the two calendar years prior to reporting.

Calendar Year	Number of Students Who Began Program	Students Available for Graduation	Number of On-Time Graduates	On-Time Completion Rate
2021	3	3	1	33%
2020	3	3	3	100%

(Student Initial/Date)_____/___

Initial only after you have had sufficient time

to read and understand the information.

2. Job Placement Rates (Includes data for the two calendar years prior to reporting)

Calendar Year	Number of Students Who Began Program	Number of Graduates	Graduates Available for Employment	Graduates Employed in the Field	Placement Rate % Employed in the Field
2021	3	1	1	0	0
2020	3	3	3	0	0

You may obtain from the institution a list of the employment positions determined to be in the field for which a Student received education and training. Please ask your enrollment representative for this information.

(Student Initial/Date)

Initial only after you have had sufficient time to read and understand the information.

3. <u>Gainfully Employed Categories (Includes data for the two calendar years prior to reporting)</u> Part-Time vs. Full-Time Employment

Graduates Employed in Calendar Year the Field 20-29 Hours Per Week		Graduates Employed in the Field at Least 30 Hours Per Week	Total Graduates Employed in the Field	
2021	0	0	0	
2020	0	0	0	

(Student Initial/Date)____

Initial only after you have had sufficient time to read and understand the information.



4. Single Position vs. Concurrent Aggregated Position

Calendar Year	Graduates Employed in the Field in a Single Position	Graduates Employed in the Field in Concurrent Aggregated Positions	Total Graduates Employed in the Field	
2021	0	0	0	
2020	0	0	0	

(Student Initial/Date)_____/____

Initial only after you have had sufficient time to read and understand the information.

5. Self-Employed/Freelance Positions

Calendar Year	Graduates Employed who are Self- Employed or Working Freelance	Total Graduates Employed in the Field
2021	0	0
2020	0	0

(Student Initial/Date)_____/____

Initial only after you have had sufficient time to read and understand the information.

6. Institutional Employment

Calendar Year	Graduates Employed in the field who are Employed by the Institution, an Employer Owned by the Institution, or an Employer who Shares Ownership with the Institution.	Total Graduates Employed in the Field
2021	0	0
2020	0	0

(Student Initial/Date)_____/___

Initial only after you have had sufficient time to read and understand the information.

7. License Examination Passage Rates (includes data for the two calendar years prior to reporting)



800.861.6400 <u>www.myunion.edu</u>

School Performance Fact Sheet

CALENDAR YEARS 2021 and 2020

** Not applicable. UI&U does not offer any programs that prepare for state registration or licensing exams. **

First Available Exam Date	Date Exam Results Announced	Total Graduates Employed in the Field	Number of Graduates in Calendar Year	Number of Graduates Taking Exam	Number Who Passed Exam	Number Who Failed Exam	Passage Rate
NA	NA	NA	NA	NA	NA	NA	NA

(Student Initial/Date) / Initial only after you have had sufficient time to read and understand the information.

8. <u>Salary and Wage Information (Includes data for the two calendar years prior to reporting)</u> Annual Salary and Wages Reported for Graduates Employed in the Field

Calendar Year	Graduates Available for Employment	Graduates Employed in the Field	\$15,000.0 0 - \$20,000.0 0	0 -	\$25,0001.0 0 - \$30,000.00	0 -	No Salary Information Reported
2021	1	0	0	0	0	0	0
2020	3	0	0	0	0	0	0

A list of sources used to substantiate salary disclosures is available from the School. Please ask your enrollment representative for this information.

(Student Initial/Date)/	
Initial only after you have had suff	icient time
to read and understand the in	formation.

9. <u>Cost of Educational Program</u>: Estimated Total charges for the program for students completing ontime in **2021 and 2020 = \$72,200.00.** Additional charges may be incurred if the program is not completed on-time.

> (Student Initial/Date)____/___ Initial only after you have had sufficient time to read and understand the information.

10. Federal Student Loan Debt



800.861.6400 <u>www.myunion.edu</u>

School Performance Fact Sheet

CALE	R <mark>S 2021</mark> an	d 2020

Calen	ıdar Year	Most recent three year cohort default rate, as reported by the United States Department of Education. ⁽¹⁾	The percentage of enrolled students in Fall 2021 & Fall 2020 receiving federal student loans to pay for this program. ⁽²⁾	The average amount of federal student loan debt of 2021 & 2020 graduates who took out federal student loans at this institution. ⁽²⁾	The percentage of graduates in 2021 & 2020 who took out federal student loans to pay for this program. (2)
2	2021	1.4% (FY2019)	67%	\$11,745 (2021) All Undergraduate	100%
2	2020	1.4% (FY2019)	100%	\$10,332 (2020) All Undergraduate	100%

- (1) The percentage of students who defaulted on their federal student loans is called the Cohort Default Rate (CDR). It shows the percentage of this school's students who were more than 270 days (9 months) behind on their federal student loans within three years of when the first payment was due. This is the most recent CDR reported by the U.S. Department of Education.
- (2) Calculation and data are derived from NCES-IPEDS as reported in the Student Financial Aid Component in the Fall 2020 and Fall 2021 collections, Group 1 (All Undergraduates).

(Student Initial/Date)____/___ Initial only after you have had sufficient time

to read and understand the information.

This fact sheet is filed with the Bureau for Private Postsecondary Education. Regardless of any information you may have relating to completion rates, placement rates, starting salaries, or license exam passage rates, this fact sheet contains the information as calculated pursuant to state law.

Any questions a student may have regarding this fact sheet that have not been satisfactorily answered by the institution may be directed to the Bureau for Private Postsecondary Education at 1747 N. Market Blvd, Suite 225, Sacramento, CA 95834, <u>www.bppe.ca.gov</u>., toll-free telephone number 888-370-7589 or by fax (916) 263-1897.

STUDENT NAME - PRINT

STUDENT e-SIGNATURE

DATE

SCHOOL OFFICIAL e-SIGNATURE

DATE



Definitions

- "Number of Students Who Began the Program" means the number of students who began a program who were scheduled to complete the program within 100% of the published program length within the reporting calendar year and excludes all students who cancelled during the cancellation period.
- "Students Available for Graduation" is the number of students who began the program minus the number of students who have died, been incarcerated, or been called to active military duty.
- "Number of On-time Graduates" is the number of students who completed the program within 100% of the published program length within the reporting calendar year.
- "On-time Completion Rate" is the number of on-time graduates divided by the number of students available for graduation.
- "150% Graduates" is the number of students who completed the program within 150% of the program length (includes on-time graduates).
- "150% Completion Rate" is the number of students who completed the program in the reported calendar year within 150% of the published program length, including on-time graduates, divided by the number of students available for graduation.
- "Graduates Available for Employment" means the number of graduates minus the number of graduates unavailable for employment.
- "Graduates Unavailable for Employment" means the graduates who, after graduation, die, become incarcerated, are called to active military duty, are international students that leave the United States or do not have a visa allowing employment in the United States, or are continuing their education in an accredited or bureau-approved postsecondary institution.
- "Graduates Employed in the Field" means graduates who beginning within six months after a student completes the applicable educational program are gainfully employed, whose employment has been reported, and for whom the institution has documented verification of employment. For occupations for which the state requires passing an examination, the six months period begins after the



announcement of the examination results for the first examination available after a student completes an applicable educational program.

- "Placement Rate Employed in the Field" is calculated by dividing the number of graduates gainfully employed in the field by the number of graduates available for employment.
- "Number of Graduates Taking Exam" is the number of graduates who took the first available exam in the reported calendar year.
- "First Available Exam Date" is the date for the first available exam after a student completed a program.
- "Passage Rate" is calculated by dividing the number of graduates who passed the exam by the number of graduates who took the reported licensing exam.
- "Number Who Passed First Available Exam" is the number of graduates who took and passed the first available licensing exam after completing the program.
- "Salary" is as reported by graduate or graduate's employer.
- "No Salary Information Reported" is the number of graduates for whom, after making reasonable attempts, the school was not able to obtain salary information.



SEPARATE STATEMENT: STUDENT'S RIGHT TO WITHDRAW/CANCEL

Withdrawal and Tuition Refund Policy - A withdrawal is considered to be a complete withdrawal from the university. The date of withdrawal is the earlier of:

- The date the student notifies the university; or
- The ending date of the previous term if the student fails to register for a new term/session; or
- The date the student specifies as the date of withdrawal if this date is after the date of notification.

The withdrawal can be written or verbal and sent directly to either the student's program office or communicated directly to the Registrar's Office. When a student withdraws from the university prior to the end of a term/session all incomplete courses for which the student is currently registered at the time of withdrawal will be recorded as W (withdrawn) on the student's transcript. If the withdrawal is effective at the end of the term/session, the grade as supplied by the evaluating faculty for each course will be posted to the student's transcript. A student who fails to notify Union Institute & University of withdrawal from the program is financially responsible for all tuition and fees charged for the complete term/session. Tuition is not prorated for coursework with earned academic credit. Refunds are determined by the effective date of a withdrawal. Tuition is adjusted when students withdraw completely from the program. The amount of the refund, if applicable, will be determined by the effective date of the withdrawal per the Schedule of Refunds. To view the appropriate refund and registration policies see this web page: https://myunion.edu/current-students/financial-resources/



Los Angeles, CA 90045

800.861.6400 <u>www.myunion.edu</u>

School Performance Fact Sheet

CALENDAR YEARS 2021 and 2020

Credential/Program Level:	Bachelor of Science with a major in Social Work
Degree:	Bachelor of Science
Major:	Social Work
CIP Code:	44.0701
Credits Required:	120
Program Length:	160 Weeks

1. On-Time Completion Rates (Graduation Rates): Includes data for the two calendar years prior to reporting.

Calendar Year	Number of Students Who Began Program	Students Available for Graduation	Number of On-Time Graduates	On-Time Completion Rate	
2021	1	1	0	0%	
2020	3	3	2	67%	

(Student Initial/Date)_____/___

Initial only after you have had sufficient time

to read and understand the information.

2. Job Placement Rates (Includes data for the two calendar years prior to reporting)

Calendar Year	Number of Students Who Began Program	Number of Graduates	Graduates Available for Employment	Graduates Employed in the Field	Placement Rate % Employed in the Field
2021	1	0	0	0	0
2020	3	2	2	0	0

You may obtain from the institution a list of the employment positions determined to be in the field for which a Student received education and training. Please ask your enrollment representative for this information.

(Student Initial/Date)

Initial only after you have had sufficient time to read and understand the information.

3. <u>Gainfully Employed Categories (Includes data for the two calendar years prior to reporting)</u> Part-Time vs. Full-Time Employment

Graduates Employed in Calendar Year the Field 20-29 Hours Pe Week		Graduates Employed in the Field at Least 30 Hours Per Week	Total Graduates Employed in the Field	
2021	0	0	0	
2020	0	0	0	

(Student Initial/Date)____

Initial only after you have had sufficient time to read and understand the information.



4. Single Position vs. Concurrent Aggregated Position

Calendar Year	Graduates Employed in the Field in a Single Position	Graduates Employed in the Field in Concurrent Aggregated Positions	Total Graduates Employed in the Field
2021	0	0	0
2020	0	0	0

(Student Initial/Date)_____/____

Initial only after you have had sufficient time to read and understand the information.

5. Self-Employed/Freelance Positions

Calendar Year	Graduates Employed who are Self- Employed or Working Freelance	Total Graduates Employed in the Field
2021	0	0
2020	0	0

(Student Initial/Date)_____/____

Initial only after you have had sufficient time to read and understand the information.

6. Institutional Employment

Calendar Year	Graduates Employed in the field who are Employed by the Institution, an Employer Owned by the Institution, or an Employer who Shares Ownership with the Institution.	Total Graduates Employed in the Field
2021	0	0
2020	0	0

(Student Initial/Date)_____/____

Initial only after you have had sufficient time to read and understand the information.

7. License Examination Passage Rates (includes data for the two calendar years prior to reporting)



Los Angeles, CA 90045

800.861.6400 <u>www.myunion.edu</u>

School Performance Fact Sheet

CALENDAR YEARS 2021 and 2020

** Not applicable. UI&U does not offer any programs that prepare for state registration or licensing exams. **

First Available Exam Date	Date Exam Results Announced	Total Graduates Employed in the Field	Number of Graduates in Calendar Year	Number of Graduates Taking Exam	Number Who Passed Exam	Number Who Failed Exam	Passage Rate
NA	NA	NA	NA	NA	NA	NA	NA

(Student Initial/Date) / Initial only after you have had sufficient time to read and understand the information.

8. <u>Salary and Wage Information (Includes data for the two calendar years prior to reporting)</u> Annual Salary and Wages Reported for Graduates Employed in the Field

Calendar Year	Graduates Available for Employment	Graduates Employed in the Field	\$15,000.0 0 - \$20,000.0 0	\$20,0001.0 0 - \$25,000.00	\$25,0001.0 0 - \$30,000.00	\$30,0001.0 0 - \$35,000.00	No Salary Information Reported
2021	0	0	0	0	0	0	0
2020	2	0	0	0	0	0	0

A list of sources used to substantiate salary disclosures is available from the School. Please ask your enrollment representative for this information.

(Student Initial/Date)/_	
Initial only after you have had suffic	cient time
to read and understand the info	ormation.

9. <u>Cost of Educational Program</u>: Estimated Total charges for the program for students completing ontime in **2021 and 2020 = \$72,200.00.** Additional charges may be incurred if the program is not completed on-time.

> (Student Initial/Date)____/___ Initial only after you have had sufficient time to read and understand the information.

10. Federal Student Loan Debt



Los Angeles, CA 90045

800.861.6400 <u>www.myunion.edu</u>

School Performance Fact Sheet

С	ALENDAR	YEARS	2021 ai	nd 2020	

	Calendar Year	Most recent three year cohort default rate, as reported by the United States Department of Education. ⁽¹⁾	The percentage of enrolled students in Fall 2021 & Fall 2020 receiving federal student loans to pay for this program. ⁽²⁾	The average amount of federal student loan debt of 2021 & 2020 graduates who took out federal student loans at this institution. ⁽²⁾	The percentage of graduates in 2021 & 2020 who took out federal student loans to pay for this program. (2)
	2021	1.4% (FY2019)	100%	\$11,745 (2021) All Undergraduate	0%
P	2020	1.4% (FY2019)	67%	\$10,332 (2020) All Undergraduate	100%

- (1) The percentage of students who defaulted on their federal student loans is called the Cohort Default Rate (CDR). It shows the percentage of this school's students who were more than 270 days (9 months) behind on their federal student loans within three years of when the first payment was due. This is the most recent CDR reported by the U.S. Department of Education.
- (2) Calculation and data are derived from NCES-IPEDS as reported in the Student Financial Aid Component in the Fall 2020 and Fall 2021 collections, Group 1 (All Undergraduates).

(Student Initial/Date)____/____ Initial only after you have had sufficient time

to read and understand the information.

This fact sheet is filed with the Bureau for Private Postsecondary Education. Regardless of any information you may have relating to completion rates, placement rates, starting salaries, or license exam passage rates, this fact sheet contains the information as calculated pursuant to state law.

Any questions a student may have regarding this fact sheet that have not been satisfactorily answered by the institution may be directed to the Bureau for Private Postsecondary Education at 1747 N. Market Blvd, Suite 225, Sacramento, CA 95834, <u>www.bppe.ca.gov</u>., toll-free telephone number 888-370-7589 or by fax (916) 263-1897.

STUDENT NAME - PRINT

STUDENT e-SIGNATURE

DATE

SCHOOL OFFICIAL e-SIGNATURE

DATE



Definitions

- "Number of Students Who Began the Program" means the number of students who began a program who were scheduled to complete the program within 100% of the published program length within the reporting calendar year and excludes all students who cancelled during the cancellation period.
- "Students Available for Graduation" is the number of students who began the program minus the number of students who have died, been incarcerated, or been called to active military duty.
- "Number of On-time Graduates" is the number of students who completed the program within 100% of the published program length within the reporting calendar year.
- "On-time Completion Rate" is the number of on-time graduates divided by the number of students available for graduation.
- "150% Graduates" is the number of students who completed the program within 150% of the program length (includes on-time graduates).
- "150% Completion Rate" is the number of students who completed the program in the reported calendar year within 150% of the published program length, including on-time graduates, divided by the number of students available for graduation.
- "Graduates Available for Employment" means the number of graduates minus the number of graduates unavailable for employment.
- "Graduates Unavailable for Employment" means the graduates who, after graduation, die, become incarcerated, are called to active military duty, are international students that leave the United States or do not have a visa allowing employment in the United States, or are continuing their education in an accredited or bureau-approved postsecondary institution.
- "Graduates Employed in the Field" means graduates who beginning within six months after a student completes the applicable educational program are gainfully employed, whose employment has been reported, and for whom the institution has documented verification of employment. For occupations for which the state requires passing an examination, the six months period begins after the



announcement of the examination results for the first examination available after a student completes an applicable educational program.

- "Placement Rate Employed in the Field" is calculated by dividing the number of graduates gainfully employed in the field by the number of graduates available for employment.
- "Number of Graduates Taking Exam" is the number of graduates who took the first available exam in the reported calendar year.
- "First Available Exam Date" is the date for the first available exam after a student completed a program.
- "Passage Rate" is calculated by dividing the number of graduates who passed the exam by the number of graduates who took the reported licensing exam.
- "Number Who Passed First Available Exam" is the number of graduates who took and passed the first available licensing exam after completing the program.
- "Salary" is as reported by graduate or graduate's employer.
- "No Salary Information Reported" is the number of graduates for whom, after making reasonable attempts, the school was not able to obtain salary information.



SEPARATE STATEMENT: STUDENT'S RIGHT TO WITHDRAW/CANCEL

Withdrawal and Tuition Refund Policy - A withdrawal is considered to be a complete withdrawal from the university. The date of withdrawal is the earlier of:

- The date the student notifies the university; or
- The ending date of the previous term if the student fails to register for a new term/session; or
- The date the student specifies as the date of withdrawal if this date is after the date of notification.

The withdrawal can be written or verbal and sent directly to either the student's program office or communicated directly to the Registrar's Office. When a student withdraws from the university prior to the end of a term/session all incomplete courses for which the student is currently registered at the time of withdrawal will be recorded as W (withdrawn) on the student's transcript. If the withdrawal is effective at the end of the term/session, the grade as supplied by the evaluating faculty for each course will be posted to the student's transcript. A student who fails to notify Union Institute & University of withdrawal from the program is financially responsible for all tuition and fees charged for the complete term/session. Tuition is not prorated for coursework with earned academic credit. Refunds are determined by the effective date of a withdrawal. Tuition is adjusted when students withdraw completely from the program. The amount of the refund, if applicable, will be determined by the effective date of the withdrawal per the Schedule of Refunds. To view the appropriate refund and registration policies see this web page: https://myunion.edu/current-students/financial-resources/



800.861.6400 www.myunion.edu

School Performance Fact Sheet CALENDAR YEARS 2020 and 2021

Credential/Program Level:	Master of Education with major in Integrative Learning or Montessori Integrative Learning (TIES)
Degree:	MED
Major:	Education
CIP Code:	13.0101
Credits Required:	36
Program Length:	64 Weeks

NEW PROGRAM: This program is new. Therefore, the number of students who graduate, the number of students who are placed, or the starting salary you can earn after finishing the educational program are unknown at this time. Information regarding general salary and placement statistics may be available from government sources or from the institution, but is not equivalent to actual performance data. CEC 94910(e), 5 CCR 74112(b)

The date the program began:	The estimated date of availability for two full years of data:
1/1/2022	3/24/2025

Student's Initial's: _____ Date: _____

Initial only after you have had sufficient time to read and understand the information

Calendar Year	Number of Students Who Began Program	Students Available for Graduation	Number of On-Time Graduates	On-Time Completion Rate
2021	0	0	0	0%
2020	0	0	0	0%

1. On-Time Completion Rates (Graduation Rates): Includes data for the two calendar years prior to reporting.

(Student Initial/Date)_____

Initial only after you have had sufficient time to read and understand the information.

2. Job Placement Rates (Includes data for the two calendar years prior to reporting)

Calendar Year	Number of Students Who Began Program	Number of Graduates	Graduates Available for Employment	Graduates Employed in the Field	Placement Rate % Employed in the Field
2021	0	0	0	0	0
2020	0	0	0	0	0

You may obtain from the institution a list of the employment positions determined to be in the field for which a Student received education and training. Please ask your enrollment representative for this information.

(Student Initial/Date)_____/____

Initial only after you have had sufficient time to read and understand the information.

3. <u>Gainfully Employed Categories (Includes data for the two calendar years prior to reporting)</u> <u>Part-Time vs. Full-Time Employment</u>

Calendar Year	Graduates Employed in the Field 20-29 Hours Per Week	Graduates Employed in the Field at Least 30 Hours Per Week	Total Graduates Employed in the Field	
2021	0	0	0	
2020	0	0	0	

(Student Initial/Date)_____/__

Initial only after you have had sufficient time to read and understand the information.

4. Single Position vs. Concurrent Aggregated Position

Calendar Year	Graduates Employed in the Field in a Single Position	Graduates Employed in the Field in Concurrent Aggregated Positions	Total Graduates Employed in the Field
2021	0	0	0
2020	0	0	0

(Student Initial/Date)____/____ Initial only after you have had sufficient time

to read and understand the information.

5. <u>Self-Employed/Freelance Positions</u>

Calendar Year	Graduates Employed who are Self- Employed or Working Freelance	Total Graduates Employed in the Field
2021	0	0
2020	0	0

(Student Initial/Date)_____/____

Initial only after you have had sufficient time

to read and understand the information.

6. Institutional Employment

Calendar Year	Graduates Employed in the field who are Employed by the Institution, an Employer Owned by the Institution, or an Employer who Shares Ownership with the Institution.	Total Graduates Employed in the Field
2021	0	0
2020	0	0

(Student Initial/Date)_____/____

Initial only after you have had sufficient time

to read and understand the information.

7. License Examination Passage Rates (includes data for the two calendar years prior to reporting)

** Not applicable. UI&U does not offer any programs that prepare for state registration or licensing exams. **

First Available Exam Date	Date Exam Results Announced	Total Graduates Employed in the Field	Number of Graduates in Calendar Year	Number of Graduates Taking Exam	Number Who Passed Exam	Number Who Failed Exam	Passage Rate
NA	NA	NA	NA	NA	NA	NA	NA

(Student Initial/Date)_____/___

Initial only after you have had sufficient time

to read and understand the information.

8. <u>Salary and Wage Information (Includes data for the two calendar years prior to reporting)</u> Annual Salary and Wages Reported for Graduates Employed in the Field

Calendar Year	Graduates Available for Employment	Graduates Employed in the Field	\$15,000.00 - \$20,000.00	\$20,0001.0 0 - \$25,000.00	\$25,0001.0 0 - \$30,000.00	\$30,0001.0 0 - \$35,000.00	No Salary Information Reported
2021	0	0	0	0	0	0	0
2020	0	0	0	0	0	0	0

A list of sources used to substantiate salary disclosures is available from the School. Please ask your enrollment representative for this information.

(Student Initial/Date)_____ Initial only after you have had sufficient time to read and understand the information.

9. <u>Cost of Educational Program</u>: Estimated Total charges for the program for students completing ontime in **2021 and 2020 = .** Additional charges may be incurred if the program is not completed on-time.

(Student Initial/Date)_____/____

Initial only after you have had sufficient time to read and understand the information.

10. Federal Student Loan Debt

Calendar Year	Most recent three year cohort default rate, as reported by the United States Department of Education. ⁽¹⁾	The percentage of enrolled students in Fall 2021 & Fall 2020 receiving federal student loans to pay for this program. ⁽²⁾	The average amount of federal student loan debt of 2021 & 2020 graduates who took out federal student loans at this institution. ⁽²⁾	The percentage of graduates in 2021 & 2020 who took out federal student loans to pay for this program. (2)
2021	1.4% (FY2019)	0%	\$11,745 (2021) All Undergraduate	0%
2020	1.4% (FY2019)	0%	\$10,332 (2020) All Undergraduate	0%

- (1) The percentage of students who defaulted on their federal student loans is called the Cohort Default Rate (CDR). It shows the percentage of this school's students who were more than 270 days (9 months) behind on their federal student loans within three years of when the first payment was due. This is the most recent CDR reported by the U.S. Department of Education.
- (2) Calculation and data are derived from NCES-IPEDS as reported in the Student Financial Aid Component in the Fall 2020 and Fall 2021 collections, Group 1 (All Undergraduates).

 This fact sheet is filed with the Bureau for Private Postsecondary Education. Regardless of any information you may have relating to completion rates, placement rates, starting salaries, or license exam passage rates, this fact sheet contains the information as calculated pursuant to state law.

Any questions a student may have regarding this fact sheet that have not been satisfactorily answered by the institution may be directed to the Bureau for Private Postsecondary Education at 1747 N. Market Blvd, Suite 225, Sacramento, CA 95834, <u>www.bppe.ca.gov</u>., toll-free telephone number 888-370-7589 or by fax (916) 263-1897.

STUDENT NAME - PRINT

STUDENT e-SIGNATURE

DATE

SCHOOL OFFICIAL e-SIGNATURE

DATE

Definitions

- "Number of Students Who Began the Program" means the number of students who began a program who were scheduled to complete the program within 100% of the published program length within the reporting calendar year and excludes all students who cancelled during the cancellation period.
- "Students Available for Graduation" is the number of students who began the program minus the number of students who have died, been incarcerated, or been called to active military duty.
- "Number of On-time Graduates" is the number of students who completed the program within 100% of the published program length within the reporting calendar year.
- "On-time Completion Rate" is the number of on-time graduates divided by the number of students available for graduation.
- "150% Graduates" is the number of students who completed the program within 150% of the program length (includes on-time graduates).
- "150% Completion Rate" is the number of students who completed the program in the reported calendar year within 150% of the published program length, including on-time graduates, divided by the number of students available for graduation.
- "Graduates Available for Employment" means the number of graduates minus the number of graduates unavailable for employment.
- "Graduates Unavailable for Employment" means the graduates who, after graduation, die, become incarcerated, are called to active military duty, are international students that leave the United States or do not have a visa allowing employment in the United States, or are continuing their education in an accredited or bureau-approved postsecondary institution.
- "Graduates Employed in the Field" means graduates who beginning within six months after a student completes the applicable educational program are gainfully employed, whose employment has been reported, and for whom the institution has documented verification of employment. For occupations for which the state requires passing an examination, the six months period begins after the announcement of the examination results for the first examination available after a student completes an applicable educational program.
- "Placement Rate Employed in the Field" is calculated by dividing the number of graduates gainfully employed in the field by the number of graduates available for employment.

- "Number of Graduates Taking Exam" is the number of graduates who took the first available exam in the reported calendar year.
- "First Available Exam Date" is the date for the first available exam after a student completed a program.
- "Passage Rate" is calculated by dividing the number of graduates who passed the exam by the number of graduates who took the reported licensing exam.
- "Number Who Passed First Available Exam" is the number of graduates who took and passed the first available licensing exam after completing the program.
- "Salary" is as reported by graduate or graduate's employer.
- "No Salary Information Reported" is the number of graduates for whom, after making reasonable attempts, the school was not able to obtain salary information.

SEPARATE STATEMENT: STUDENT'S RIGHT TO WITHDRAW/CANCEL

Withdrawal and Tuition Refund Policy - A withdrawal is considered to be a complete withdrawal from the university. The date of withdrawal is the earlier of:

- The date the student notifies the university; or
- The ending date of the previous term if the student fails to register for a new term/session; or

• The date the student specifies as the date of withdrawal if this date is after the date of notification. The withdrawal can be written or verbal and sent directly to either the student's program office or communicated directly to the Registrar's Office. When a student withdraws from the university prior to the end of a term/session all incomplete courses for which the student is currently registered at the time of withdrawal will be recorded as W (withdrawn) on the student's transcript. If the withdrawal is effective at the end of the term/session, the grade as supplied by the evaluating faculty for each course will be posted to the student's transcript. A student who fails to notify Union Institute & University of withdrawal from the program is financially responsible for all tuition and fees charged for the complete term/session. Tuition is not prorated for coursework with earned academic credit. Refunds are determined by the effective date of a withdrawal. Tuition is adjusted when students withdraw completely from the program. The amount of the refund, if applicable, will be determined by the effective date of the withdrawal per the Schedule of Refunds. To view the appropriate refund and registration policies see this web page: <u>https://myunion.edu/current-</u> students/financial-resources/

Student Signature

Employee Signature:

Date

Date



Sacramento, CA 95834

800.861.6400 www.myunion.edu

School Performance Fact Sheet

CALENDAR YEARS 2021 and 2020

Credential/Program Level: Alcohol & Drug Abuse Counseling Certificate	
Degree:	Certificate
Major:	Alcohol & Drug Abuse Counseling
CIP Code:	51.1501
Credits Required:	18
Program Length:	48 Weeks

1. On-Time Completion Rates (Graduation Rates): Includes data for the two calendar years prior to reporting.

Calendar Year	Number of Students Who Began Program	Students Available for Graduation	Number of On-Time Graduates	On-Time Completion Rate
2021	0	0	0	0%
2020	0	0	0	0%

(Student Initial/Date)_____/____

Initial only after you have had sufficient time

to read and understand the information.

2. Job Placement Rates (Includes data for the two calendar years prior to reporting)

Calendar Year	Number of Students Who Began Program	Number of Graduates	Graduates Available for Employment	Graduates Employed in the Field	Placement Rate % Employed in the Field
2021	0	0	0	0	0
2020	0	0	0	0	0

You may obtain from the institution a list of the employment positions determined to be in the field for which a Student received education and training. Please ask your enrollment representative for this information.

(Student Initial/Date)_____/_

Initial only after you have had sufficient time

to read and understand the information.

3. <u>Gainfully Employed Categories (Includes data for the two calendar years prior to reporting)</u> Part-Time vs. Full-Time Employment

Graduates Employed in Calendar Year the Field 20-29 Hours Per Week		Graduates Employed in the Field at Least 30 Hours Per Week	Total Graduates Employed in the Field	
2021	0	0	0	
2020	0	0	0	

(Student Initial/Date)____

Initial only after you have had sufficient time to read and understand the information.



4. Single Position vs. Concurrent Aggregated Position

Calendar Year	Graduates Employed in the Field in a Single Position	Graduates Employed in the Field in Concurrent Aggregated Positions	Total Graduates Employed in the Field
2021	0	0	0
2020	0	0	0

(Student Initial/Date)

Initial only after you have had sufficient time to read and understand the information.

5. Self-Employed/Freelance Positions

Calendar Year	Graduates Employed who are Self- Employed or Working Freelance	Total Graduates Employed in the Field
2021	0	0
2020	0	0

(Student Initial/Date)_____/__

Initial only after you have had sufficient time to read and understand the information.

6. Institutional Employment

Calendar Year	Calendar Year Graduates Employed in the field who are Employed by the Institution, an Employer Owned by the Institution, or an Employer who Shares Ownership with the Institution.	
2021	0	0
2020	0	0

(Student Initial/Date)_____

Initial only after you have had sufficient time

to read and understand the information.

7. License Examination Passage Rates (includes data for the two calendar years prior to reporting)



800.861.6400 www.myunion.edu

School Performance Fact Sheet

CALENDAR YEARS 2021 and 2020

** Not applicable. UI&U does not offer any programs that prepare for state registration or licensing exams. **

First Available Exam Date	Date Exam Results Announced	Total Graduates Employed in the Field	Number of Graduates in Calendar Year	Number of Graduates Taking Exam	Number Who Passed Exam	Number Who Failed Exam	Passage Rate
NA	NA	NA	NA	NA	NA	NA	NA

(Student Initial/Date)____/___ Initial only after you have had sufficient time to read and understand the information.

8. <u>Salary and Wage Information (Includes data for the two calendar years prior to reporting)</u> Annual Salary and Wages Reported for Graduates Employed in the Field

Calendar Year	Graduates Available for Employment	Graduates Employed in the Field	\$15,000.0 0 - \$20,000.0 0	0 -	\$25,0001.0 0 - \$30,000.00	0 -	No Salary Information Reported
2021	0	0	0	0	0	0	0
2020	0	0	0	0	0	0	0

A list of sources used to substantiate salary disclosures is available from the School. Please ask your enrollment representative for this information.

(Student Initial/Date)/
Initial only after you have had sufficient time
to read and understand the information.

9. <u>Cost of Educational Program</u>: Estimated Total charges for the program for students completing ontime in **2021 and 2020 = \$10,344.00**. Additional charges may be incurred if the program is not completed on-time.

> (Student Initial/Date)____/ Initial only after you have had sufficient time to read and understand the information.

10. Federal Student Loan Debt



School Performance Fact Sheet CALENDAR YEARS 2021 and 2020

Calendar Year	Most recent three year cohort default rate, as reported by the United States Department of Education. ⁽¹⁾	The percentage of enrolled students in Fall 2021 & Fall 2020 receiving federal student loans to pay for this program. ⁽²⁾	The average amount of federal student loan debt of 2021 & 2020 graduates who took out federal student loans at this institution. ⁽²⁾	The percentage of graduates in 2021 & 2020 who took out federal student loans to pay for this program. (2)
2021	1.4% (FY2019)	0%	\$11,745 (2021) All Undergraduate	0%
2020	1.4% (FY2019)	0%	\$10,332 (2020) All Undergraduate	0%

- (1) The percentage of students who defaulted on their federal student loans is called the Cohort Default Rate (CDR). It shows the percentage of this school's students who were more than 270 days (9 months) behind on their federal student loans within three years of when the first payment was due. This is the most recent CDR reported by the U.S. Department of Education.
- (2) Calculation and data are derived from NCES-IPEDS as reported in the Student Financial Aid Component in the Fall 2020 and Fall 2021 collections, Group 1 (All Undergraduates).

(Student Initial/Date)____/____/ Initial only after you have had sufficient time

to read and understand the information.

This fact sheet is filed with the Bureau for Private Postsecondary Education. Regardless of any information you may have relating to completion rates, placement rates, starting salaries, or license exam passage rates, this fact sheet contains the information as calculated pursuant to state law.

Any questions a student may have regarding this fact sheet that have not been satisfactorily answered by the institution may be directed to the Bureau for Private Postsecondary Education at 1747 N. Market Blvd, Suite 225, Sacramento, CA 95834, <u>www.bppe.ca.gov</u>., toll-free telephone number 888-370-7589 or by fax (916) 263-1897.


STUDENT NAME - PRINT

STUDENT e-SIGNATURE

DATE

SCHOOL OFFICIAL e-SIGNATURE

DATE



Definitions

- "Number of Students Who Began the Program" means the number of students who began a program who were scheduled to complete the program within 100% of the published program length within the reporting calendar year and excludes all students who cancelled during the cancellation period.
- "Students Available for Graduation" is the number of students who began the program minus the number of students who have died, been incarcerated, or been called to active military duty.
- "Number of On-time Graduates" is the number of students who completed the program within 100% of the published program length within the reporting calendar year.
- "On-time Completion Rate" is the number of on-time graduates divided by the number of students available for graduation.
- "150% Graduates" is the number of students who completed the program within 150% of the program length (includes on-time graduates).
- "150% Completion Rate" is the number of students who completed the program in the reported calendar year within 150% of the published program length, including on-time graduates, divided by the number of students available for graduation.
- "Graduates Available for Employment" means the number of graduates minus the number of graduates unavailable for employment.
- "Graduates Unavailable for Employment" means the graduates who, after graduation, die, become incarcerated, are called to active military duty, are international students that leave the United States or do not have a visa allowing employment in the United States, or are continuing their education in an accredited or bureau-approved postsecondary institution.
- "Graduates Employed in the Field" means graduates who beginning within six months after a student completes the applicable educational program are gainfully employed, whose employment has been reported, and for whom the institution has documented verification of employment. For occupations for which the state requires passing an examination, the six months period begins after the



announcement of the examination results for the first examination available after a student completes an applicable educational program.

- "Placement Rate Employed in the Field" is calculated by dividing the number of graduates gainfully employed in the field by the number of graduates available for employment.
- "Number of Graduates Taking Exam" is the number of graduates who took the first available exam in the reported calendar year.
- "First Available Exam Date" is the date for the first available exam after a student completed a program.
- "Passage Rate" is calculated by dividing the number of graduates who passed the exam by the number of graduates who took the reported licensing exam.
- "Number Who Passed First Available Exam" is the number of graduates who took and passed the first available licensing exam after completing the program.
- "Salary" is as reported by graduate or graduate's employer.
- "No Salary Information Reported" is the number of graduates for whom, after making reasonable attempts, the school was not able to obtain salary information.



SEPARATE STATEMENT: STUDENT'S RIGHT TO WITHDRAW/CANCEL

Withdrawal and Tuition Refund Policy - A withdrawal is considered to be a complete withdrawal from the university. The date of withdrawal is the earlier of:

- The date the student notifies the university; or
- The ending date of the previous term if the student fails to register for a new term/session; or
- The date the student specifies as the date of withdrawal if this date is after the date of notification.

The withdrawal can be written or verbal and sent directly to either the student's program office or communicated directly to the Registrar's Office. When a student withdraws from the university prior to the end of a term/session all incomplete courses for which the student is currently registered at the time of withdrawal will be recorded as W (withdrawn) on the student's transcript. If the withdrawal is effective at the end of the term/session, the grade as supplied by the evaluating faculty for each course will be posted to the student's transcript. A student who fails to notify Union Institute & University of withdrawal from the program is financially responsible for all tuition and fees charged for the complete term/session. Tuition is not prorated for coursework with earned academic credit. Refunds are determined by the effective date of a withdrawal. Tuition is adjusted when students withdraw completely from the program. The amount of the refund, if applicable, will be determined by the effective date of the withdrawal per the Schedule of Refunds. To view the appropriate refund and registration policies see this web page: https://myunion.edu/current-students/financial-resources/



Sacramento, CA 95834

800.861.6400 www.myunion.edu

School Performance Fact Sheet

CALENDAR YEARS 2021 and 2020

Credential/Program Level:	Bachelor of Science with a major in Business Management
Degree:	Bachelor of Science
Major:	Business Management
CIP Code:	52.0201
Credits Required:	120
Program Length:	160 Weeks

1. On-Time Completion Rates (Graduation Rates): Includes data for the two calendar years prior to reporting.

Calendar Year	Number of Students Who Began Program	Students Available for Graduation	Number of On-Time Graduates	On-Time Completion Rate
2021	1	1	0	0%
2020	0	0	0	0%

(Student Initial/Date)_____/____

Initial only after you have had sufficient time

to read and understand the information.

2. Job Placement Rates (Includes data for the two calendar years prior to reporting)

Calendar Year	Number of Students Who Began Program	Number of Graduates	Graduates Available for Employment	Graduates Employed in the Field	Placement Rate % Employed in the Field
2021	1	0	0	0	0
2020	0	0	0	0	0

You may obtain from the institution a list of the employment positions determined to be in the field for which a Student received education and training. Please ask your enrollment representative for this information.

(Student Initial/Date)_____/_

Initial only after you have had sufficient time

to read and understand the information.

3. <u>Gainfully Employed Categories (Includes data for the two calendar years prior to reporting)</u> Part-Time vs. Full-Time Employment

rure nine voir un nine Employment							
Graduates Employed in Calendar Year the Field 20-29 Hours Per Week		Graduates Employed in the Field at Least 30 Hours Per Week	Total Graduates Employed in the Field				
2021	0	0	0				
2020	0	0	0				

(Student Initial/Date)____

Initial only after you have had sufficient time to read and understand the information.



4. Single Position vs. Concurrent Aggregated Position

Calendar Year	Graduates Employed in the Field in a Single Position	Graduates Employed in the Field in Concurrent Aggregated Positions	Total Graduates Employed in the Field
2021	0	0	0
2020	0	0	0

(Student Initial/Date)

Initial only after you have had sufficient time to read and understand the information.

/

5. Self-Employed/Freelance Positions

Calendar Year	Graduates Employed who are Self- Employed or Working Freelance	Total Graduates Employed in the Field	
2021	0	0	
2020	0	0	

(Student Initial/Date)_____/__

Initial only after you have had sufficient time to read and understand the information.

6. Institutional Employment

Calendar Year Calendar Year Graduates Employed in the field who are Employed by the Institution, an Employer Owned by the Institution, or an Employer who Shares Ownership with the Institution.		Total Graduates	
2021	0	0	
2020	0	0	

(Student Initial/Date)_____

Initial only after you have had sufficient time

to read and understand the information.

7. License Examination Passage Rates (includes data for the two calendar years prior to reporting)



800.861.6400 www.myunion.edu

School Performance Fact Sheet

CALENDAR YEARS 2021 and 2020

** Not applicable. UI&U does not offer any programs that prepare for state registration or licensing exams. **

First Available Exam Date	Date Exam Results Announced	Total Graduates Employed in the Field	Number of Graduates in Calendar Year	Number of Graduates Taking Exam	Number Who Passed Exam	Number Who Failed Exam	Passage Rate
NA	NA	NA	NA	NA	NA	NA	NA

(Student Initial/Date)____/___ Initial only after you have had sufficient time to read and understand the information.

8. <u>Salary and Wage Information (Includes data for the two calendar years prior to reporting)</u> Annual Salary and Wages Reported for Graduates Employed in the Field

Calendar Year	Graduates Available for Employment	Graduates Employed in the Field	\$15,000.0 0 - \$20,000.0 0	0 -	\$25,0001.0 0 - \$30,000.00	0 -	No Salary Information Reported
2021	0	0	0	0	0	0	0
2020	0	0	0	0	0	0	0

A list of sources used to substantiate salary disclosures is available from the School. Please ask your enrollment representative for this information.

(Student Initial/Date)/
Initial only after you have had sufficient time
to read and understand the information.

9. <u>Cost of Educational Program</u>: Estimated Total charges for the program for students completing ontime in **2021 and 2020 = \$72,200.00.** Additional charges may be incurred if the program is not completed on-time.

> (Student Initial/Date)____/ Initial only after you have had sufficient time to read and understand the information.

10. Federal Student Loan Debt



School Performance Fact Sheet CALENDAR YEARS 2021 and 2020

Calendar Year	Most recent three year cohort default rate, as reported by the United States Department of Education. ⁽¹⁾	The percentage of enrolled students in Fall 2021 & Fall 2020 receiving federal student loans to pay for this program. ⁽²⁾	The average amount of federal student loan debt of 2021 & 2020 graduates who took out federal student loans at this institution. ⁽²⁾	The percentage of graduates in 2021 & 2020 who took out federal student loans to pay for this program. (2)
2021	1.4% (FY2019)	0%	\$11,745 (2021) All Undergraduate	0%
2020	1.4% (FY2019)	0%	\$10,332 (2020) All Undergraduate	0%

- (1) The percentage of students who defaulted on their federal student loans is called the Cohort Default Rate (CDR). It shows the percentage of this school's students who were more than 270 days (9 months) behind on their federal student loans within three years of when the first payment was due. This is the most recent CDR reported by the U.S. Department of Education.
- (2) Calculation and data are derived from NCES-IPEDS as reported in the Student Financial Aid Component in the Fall 2020 and Fall 2021 collections, Group 1 (All Undergraduates).

(Student Initial/Date)____/____/ Initial only after you have had sufficient time

to read and understand the information.

This fact sheet is filed with the Bureau for Private Postsecondary Education. Regardless of any information you may have relating to completion rates, placement rates, starting salaries, or license exam passage rates, this fact sheet contains the information as calculated pursuant to state law.

Any questions a student may have regarding this fact sheet that have not been satisfactorily answered by the institution may be directed to the Bureau for Private Postsecondary Education at 1747 N. Market Blvd, Suite 225, Sacramento, CA 95834, <u>www.bppe.ca.gov</u>., toll-free telephone number 888-370-7589 or by fax (916) 263-1897.


STUDENT NAME - PRINT

STUDENT e-SIGNATURE

DATE

SCHOOL OFFICIAL e-SIGNATURE

DATE



Definitions

- "Number of Students Who Began the Program" means the number of students who began a program who were scheduled to complete the program within 100% of the published program length within the reporting calendar year and excludes all students who cancelled during the cancellation period.
- "Students Available for Graduation" is the number of students who began the program minus the number of students who have died, been incarcerated, or been called to active military duty.
- "Number of On-time Graduates" is the number of students who completed the program within 100% of the published program length within the reporting calendar year.
- "On-time Completion Rate" is the number of on-time graduates divided by the number of students available for graduation.
- "150% Graduates" is the number of students who completed the program within 150% of the program length (includes on-time graduates).
- "150% Completion Rate" is the number of students who completed the program in the reported calendar year within 150% of the published program length, including on-time graduates, divided by the number of students available for graduation.
- "Graduates Available for Employment" means the number of graduates minus the number of graduates unavailable for employment.
- "Graduates Unavailable for Employment" means the graduates who, after graduation, die, become incarcerated, are called to active military duty, are international students that leave the United States or do not have a visa allowing employment in the United States, or are continuing their education in an accredited or bureau-approved postsecondary institution.
- "Graduates Employed in the Field" means graduates who beginning within six months after a student completes the applicable educational program are gainfully employed, whose employment has been reported, and for whom the institution has documented verification of employment. For occupations for which the state requires passing an examination, the six months period begins after the



announcement of the examination results for the first examination available after a student completes an applicable educational program.

- "Placement Rate Employed in the Field" is calculated by dividing the number of graduates gainfully employed in the field by the number of graduates available for employment.
- "Number of Graduates Taking Exam" is the number of graduates who took the first available exam in the reported calendar year.
- "First Available Exam Date" is the date for the first available exam after a student completed a program.
- "Passage Rate" is calculated by dividing the number of graduates who passed the exam by the number of graduates who took the reported licensing exam.
- "Number Who Passed First Available Exam" is the number of graduates who took and passed the first available licensing exam after completing the program.
- "Salary" is as reported by graduate or graduate's employer.
- "No Salary Information Reported" is the number of graduates for whom, after making reasonable attempts, the school was not able to obtain salary information.



SEPARATE STATEMENT: STUDENT'S RIGHT TO WITHDRAW/CANCEL

Withdrawal and Tuition Refund Policy - A withdrawal is considered to be a complete withdrawal from the university. The date of withdrawal is the earlier of:

- The date the student notifies the university; or
- The ending date of the previous term if the student fails to register for a new term/session; or
- The date the student specifies as the date of withdrawal if this date is after the date of notification.

The withdrawal can be written or verbal and sent directly to either the student's program office or communicated directly to the Registrar's Office. When a student withdraws from the university prior to the end of a term/session all incomplete courses for which the student is currently registered at the time of withdrawal will be recorded as W (withdrawn) on the student's transcript. If the withdrawal is effective at the end of the term/session, the grade as supplied by the evaluating faculty for each course will be posted to the student's transcript. A student who fails to notify Union Institute & University of withdrawal from the program is financially responsible for all tuition and fees charged for the complete term/session. Tuition is not prorated for coursework with earned academic credit. Refunds are determined by the effective date of a withdrawal. Tuition is adjusted when students withdraw completely from the program. The amount of the refund, if applicable, will be determined by the effective date of the withdrawal per the Schedule of Refunds. To view the appropriate refund and registration policies see this web page: https://myunion.edu/current-students/financial-resources/



School Performance Fact Sheet CALENDAR YEARS 2020 and 2021

Credential/Program Level:	Graduate Certificate in Cannabis Studies
Degree:	Certificate
Major:	Cannabis Studies
CIP Code:	01.0103
Credits Required:	12
Program Length:	32 Weeks

NEW PROGRAM: This program is new. Therefore, the number of students who graduate, the number of students who are placed, or the starting salary you can earn after finishing the educational program are unknown at this time. Information regarding general salary and placement statistics may be available from government sources or from the institution, but is not equivalent to actual performance data. CEC 94910(e), 5 CCR 74112(b)

The date the program began:	The estimated date of availability for two full years of data:
8/31/2020	4/12/2023

Student's Initial's: _____ Date: _____

Initial only after you have had sufficient time to read and understand the information

1. On-Time Completion Rates (Graduation Rates): Includes data for the two calendar years prior to reporting.

Calendar Year	Number of Students Who Began Program	Students Available for Graduation	Number of On-Time Graduates	On-Time Completion Rate
2021	0	0	0	0%
2020	0	0	0	0%

(Student Initial/Date)_____/

Initial only after you have had sufficient time

to read and understand the information.

2. Job Placement Rates (Includes data for the two calendar years prior to reporting)

Calendar Year	Number of Students Who Began Program	Number of Graduates	Graduates Available for Employment the Field		Placement Rate % Employed in the Field
2021	0	0	0	0	0
2020	0	0	0	0	0

You may obtain from the institution a list of the employment positions determined to be in the field for which a Student received education and training. Please ask your enrollment representative for this information.

(Student Initial/Date)_____/____

Initial only after you have had sufficient time

to read and understand the information.

3. <u>Gainfully Employed Categories (Includes data for the two calendar years prior to reporting)</u> Part-Time vs. Full-Time Employment

Calendar Year	Graduates Employed in the Field 20-29 Hours Per Week	Graduates Employed in the Field at Least 30 Hours Per Week	Total Graduates Employed in the Field	
2021	0	0	0	
2020	0	0	0	

(Student Initial/Date)_____/_

Initial only after you have had sufficient time to read and understand the information.

Revision Date: May 1, 2019 Certificate - CANS

4. Single Position vs. Concurrent Aggregated Position

Calendar Year	Graduates Employed in the Field in a Single Position	Graduates Employed in the Field in Concurrent Aggregated Positions	Total Graduates Employed in the Field
2021	0	0	0
2020	0	0	0

(Student Initial/Date)____/

Initial only after you have had sufficient time to read and understand the information.

5. Self-Employed/Freelance Positions

Calendar Year	Graduates Employed who are Self- Employed or Working Freelance	Total Graduates Employed in the Field		
2021	0	0		
2020	0	0		

(Student Initial/Date)_____/____

Initial only after you have had sufficient time to read and understand the information.

6. Institutional Employment

Calendar Year	Graduates Employed in the field who are Employed by the Institution, an Employer Owned by the Institution, or an Employer who Shares Ownership with the Institution.	Total Graduates Employed in the Field	
2021	0	0	
2020	0	0	

(Student Initial/Date)____/___ Initial only after you have had sufficient time

to read and understand the information.

7. License Examination Passage Rates (includes data for the two calendar years prior to reporting)

** Not applicable. UI&U does not offer any programs that prepare for state registration or licensing exams. **

First Available Exam Date	Date Exam Results Announced	Total Graduates Employed in the Field	Number of Graduates in Calendar Year	Number of Graduates Taking Exam	Number Who Passed Exam	Number Who Failed Exam	Passage Rate
NA	NA	NA	NA	NA	NA	NA	NA

Revision Date: May 1, 2019 Certificate - CANS

8. <u>Salary and Wage Information (Includes data for the two calendar years prior to reporting)</u> Annual Salary and Wages Reported for Graduates Employed in the Field

Calendar Year	Graduates Available for Employment	Graduates Employed in the Field	\$15,000.00 - \$20,000.00	\$20,0001.0 0 - \$25,000.00	\$25,0001.0 0 - \$30,000.00	\$30,0001.0 0 - \$35,000.00	No Salary Information Reported
2021	0	0	0	0	0	0	0
2020	0	0	0	0	0	0	0

A list of sources used to substantiate salary disclosures is available from the School. Please ask your enrollment representative for this information.

(Student Initial/Date) / / Initial only after you have had sufficient time to read and understand the information.

9. <u>Cost of Educational Program</u>: Estimated Total charges for the program for students completing ontime in **2021 and 2020 = .** Additional charges may be incurred if the program is not completed on-time.

> (Student Initial/Date)____/____ Initial only after you have had sufficient time to read and understand the information.

10. Federal Student Loan Debt

Calendar Year	Most recent three year cohort default rate, as reported by the United States Department of Education. ⁽¹⁾	The percentage of enrolled students in Fall 2021 & Fall 2020 receiving federal student loans to pay for this program. ⁽²⁾	The average amount of federal student loan debt of 2021 & 2020 graduates who took out federal student loans at this institution. ⁽²⁾	The percentage of graduates in 2021 & 2020 who took out federal student loans to pay for this program. (2)	
2021	1.4% (FY2019)	0%	\$11,745 (2021) All Undergraduate	0%	
2020	1.4% (FY2019)	0%	\$10,332 (2020) All Undergraduate	0%	

- (1) The percentage of students who defaulted on their federal student loans is called the Cohort Default Rate (CDR). It shows the percentage of this school's students who were more than 270 days (9 months) behind on their federal student loans within three years of when the first payment was due. This is the most recent CDR reported by the U.S. Department of Education.
- (2) Calculation and data are derived from NCES-IPEDS as reported in the Student Financial Aid Component in the Fall 2020 and Fall 2021 collections, Group 1 (All Undergraduates).

to read and understand the information

This fact sheet is filed with the Bureau for Private Postsecondary Education. Regardless of any information you may have relating to completion rates, placement rates, starting salaries, or license exam passage rates, this fact sheet contains the information as calculated pursuant to state law.

Revision Date: May 1, 2019 Certificate - CANS Any questions a student may have regarding this fact sheet that have not been satisfactorily answered by the institution may be directed to the Bureau for Private Postsecondary Education at 1747 N. Market Blvd, Suite 225, Sacramento, CA 95834, <u>www.bppe.ca.gov</u>., toll-free telephone number 888-370-7589 or by fax (916) 263-1897.

STUDENT NAME - PRINT

STUDENT e-SIGNATURE

DATE

SCHOOL OFFICIAL e-SIGNATURE

DATE

Definitions

- "Number of Students Who Began the Program" means the number of students who began a program who were scheduled to complete the program within 100% of the published program length within the reporting calendar year and excludes all students who cancelled during the cancellation period.
- "Students Available for Graduation" is the number of students who began the program minus the number of students who have died, been incarcerated, or been called to active military duty.
- "Number of On-time Graduates" is the number of students who completed the program within 100% of the published program length within the reporting calendar year.
- "On-time Completion Rate" is the number of on-time graduates divided by the number of students available for graduation.
- "150% Graduates" is the number of students who completed the program within 150% of the program length (includes on-time graduates).
- "150% Completion Rate" is the number of students who completed the program in the reported calendar year within 150% of the published program length, including on-time graduates, divided by the number of students available for graduation.
- "Graduates Available for Employment" means the number of graduates minus the number of graduates unavailable for employment.
- "Graduates Unavailable for Employment" means the graduates who, after graduation, die, become incarcerated, are called to active military duty, are international students that leave the United States or do not have a visa allowing employment in the United States, or are continuing their education in an accredited or bureau-approved postsecondary institution.
- "Graduates Employed in the Field" means graduates who beginning within six months after a student completes the applicable educational program are gainfully employed, whose employment has been reported, and for whom the institution has documented verification of employment. For occupations for which the state requires passing an examination, the six months period begins after the announcement of the examination results for the first examination available after a student completes an applicable educational program.
- "Placement Rate Employed in the Field" is calculated by dividing the number of graduates gainfully employed in the field by the number of graduates available for employment.

- "Number of Graduates Taking Exam" is the number of graduates who took the first available exam in the reported calendar year.
- "First Available Exam Date" is the date for the first available exam after a student completed a program.
- "Passage Rate" is calculated by dividing the number of graduates who passed the exam by the number of graduates who took the reported licensing exam.
- "Number Who Passed First Available Exam" is the number of graduates who took and passed the first available licensing exam after completing the program.
- "Salary" is as reported by graduate or graduate's employer.
- "No Salary Information Reported" is the number of graduates for whom, after making reasonable attempts, the school was not able to obtain salary information.

SEPARATE STATEMENT: STUDENT'S RIGHT TO WITHDRAW/CANCEL

Withdrawal and Tuition Refund Policy - A withdrawal is considered to be a complete withdrawal from the university. The date of withdrawal is the earlier of:

- The date the student notifies the university; or
- The ending date of the previous term if the student fails to register for a new term/session; or

• The date the student specifies as the date of withdrawal if this date is after the date of notification. The withdrawal can be written or verbal and sent directly to either the student's program office or communicated directly to the Registrar's Office. When a student withdraws from the university prior to the end of a term/session all incomplete courses for which the student is currently registered at the time of withdrawal will be recorded as W (withdrawn) on the student's transcript. If the withdrawal is effective at the end of the term/session, the grade as supplied by the evaluating faculty for each course will be posted to the student's transcript. A student who fails to notify Union Institute & University of withdrawal from the program is financially responsible for all tuition and fees charged for the complete term/session. Tuition is not prorated for coursework with earned academic credit. Refunds are determined by the effective date of a withdrawal. Tuition is adjusted when students withdraw completely from the program. The amount of the refund, if applicable, will be determined by the effective date of the withdrawal per the Schedule of Refunds. To view the appropriate refund and registration policies see this web page: <u>https://myunion.edu/current-</u> students/financial-resources/

Student Signature

Employee Signature:



School Performance Fact Sheet CALENDAR YEARS 2020 and 2021

Credential/Program Level:	Graduate Certificate in Creativity Studies
Degree:	Certificate
Major:	Creativity Studies
CIP Code:	05.0209
Credits Required:	18
Program Length:	32 Weeks

NEW PROGRAM: This program is new. Therefore, the number of students who graduate, the number of students who are placed, or the starting salary you can earn after finishing the educational program are unknown at this time. Information regarding general salary and placement statistics may be available from government sources or from the institution, but is not equivalent to actual performance data. CEC 94910(e), 5 CCR 74112(b)

The date the program began:	The estimated date of availability for two full years of data:
9/3/2019	4/14/2022

Student's Initial's: _____ Date: _____

Initial only after you have had sufficient time to read and understand the information

1. On-Time Completion Rates (Graduation Rates): Includes data for the two calendar years prior to reporting.

Calendar Year	Number of Students Who Began Program	Students Available for Graduation	Number of On-Time Graduates	On-Time Completion Rate
2021	0	0	0	0%
2020	0	0	0	0%

(Student Initial/Date)_____/____

Initial only after you have had sufficient time

to read and understand the information.

2. Job Placement Rates (Includes data for the two calendar years prior to reporting)

Calendar Year	Number of Students Who Began Program	Number of Graduates	Graduates Available for Employment	Graduates Employed in the Field	Placement Rate % Employed in the Field
2021	0	0	0	0	0
2020	0	0	0	0	0

You may obtain from the institution a list of the employment positions determined to be in the field for which a Student received education and training. Please ask your enrollment representative for this information.

(Student Initial/Date)_____/____

Initial only after you have had sufficient time

to read and understand the information.

3. <u>Gainfully Employed Categories (Includes data for the two calendar years prior to reporting)</u> Part-Time vs. Full-Time Employment

Calendar Year	Graduates Employed in the Field 20-29 Hours Per Week	Graduates Employed in the Field at Least 30 Hours Per Week	Total Graduates Employed in the Field
2021	0	0	0
2020	0	0	0

(Student Initial/Date)_____/_

Initial only after you have had sufficient time to read and understand the information.

to read and understand the information.

4. Single Position vs. Concurrent Aggregated Position

Calendar Year	Graduates Employed in the Field in a Single Position	Graduates Employed in the Field in Concurrent Aggregated Positions	Total Graduates Employed in the Field
2021	0	0	0
2020	0	0	0

(Student Initial/Date)____/___

Initial only after you have had sufficient time to read and understand the information.

5. Self-Employed/Freelance Positions

Calendar Year	Graduates Employed who are Self- Employed or Working Freelance	Total Graduates Employed in the Field
2021	0	0
2020	0	0

(Student Initial/Date)_____/____

Initial only after you have had sufficient time to read and understand the information.

6. Institutional Employment

Calendar Year	Graduates Employed in the field who are Employed by the Institution, an Employer Owned by the Institution, or an Employer who Shares Ownership with the Institution.	Total Graduates Employed in the Field
2021	0	0
2020	0	0

(Student Initial/Date)____/___ Initial only after you have had sufficient time

to read and understand the information.

7. License Examination Passage Rates (includes data for the two calendar years prior to reporting)

** Not applicable. UI&U does not offer any programs that prepare for state registration or licensing exams. **

First Available Exam Date	Date Exam Results Announced	Total Graduates Employed in the Field	Number of Graduates in Calendar Year	Number of Graduates Taking Exam	Number Who Passed Exam	Number Who Failed Exam	Passage Rate
NA	NA	NA	NA	NA	NA	NA	NA

(Student Initial/Date)____/___ Initial only after you have had sufficient time

to read and understand the information.

Revision Date: May 1, 2019 Certificate - CCS

8. <u>Salary and Wage Information (Includes data for the two calendar years prior to reporting)</u> Annual Salary and Wages Reported for Graduates Employed in the Field

Calendar Year	Graduates Available for Employment	Graduates Employed in the Field	\$15,000.00 - \$20,000.00	\$20,0001.0 0 - \$25,000.00	\$25,0001.0 0 - \$30,000.00	\$30,0001.0 0 - \$35,000.00	No Salary Information Reported
2021	0	0	0	0	0	0	0
2020	0	0	0	0	0	0	0

A list of sources used to substantiate salary disclosures is available from the School. Please ask your enrollment representative for this information.

(Student Initial/Date)____/____ Initial only after you have had sufficient time to read and understand the information.

9. <u>Cost of Educational Program</u>: Estimated Total charges for the program for students completing ontime in **2021 and 2020 = .** Additional charges may be incurred if the program is not completed on-time.

> (Student Initial/Date)____/____ Initial only after you have had sufficient time to read and understand the information.

10. Federal Student Loan Debt

Calendar Year	Most recent three year cohort default rate, as reported by the United States Department of Education. ⁽¹⁾	The percentage of enrolled students in Fall 2021 & Fall 2020 receiving federal student loans to pay for this program. ⁽²⁾	The average amount of federal student loan debt of 2021 & 2020 graduates who took out federal student loans at this institution. ⁽²⁾	The percentage of graduates in 2021 & 2020 who took out federal student loans to pay for this program. (2)
2021	1.4% (FY2019)	0%	\$11,745 (2021) All Undergraduate	0%
2020	1.4% (FY2019)	0%	\$10,332 (2020) All Undergraduate	0%

- (1) The percentage of students who defaulted on their federal student loans is called the Cohort Default Rate (CDR). It shows the percentage of this school's students who were more than 270 days (9 months) behind on their federal student loans within three years of when the first payment was due. This is the most recent CDR reported by the U.S. Department of Education.
- (2) Calculation and data are derived from NCES-IPEDS as reported in the Student Financial Aid Component in the Fall 2020 and Fall 2021 collections, Group 1 (All Undergraduates).

This fact sheet is filed with the Bureau for Private Postsecondary Education. Regardless of any information you may have relating to completion rates, placement rates, starting salaries, or license exam passage rates, this fact sheet contains the information as calculated pursuant to state law.

Revision Date: May 1, 2019 *Certificate - CCS* Any questions a student may have regarding this fact sheet that have not been satisfactorily answered by the institution may be directed to the Bureau for Private Postsecondary Education at 1747 N. Market Blvd, Suite 225, Sacramento, CA 95834, <u>www.bppe.ca.gov</u>., toll-free telephone number 888-370-7589 or by fax (916) 263-1897.

STUDENT NAME - PRINT

STUDENT e-SIGNATURE

DATE

SCHOOL OFFICIAL e-SIGNATURE

DATE

Definitions

- "Number of Students Who Began the Program" means the number of students who began a program who were scheduled to complete the program within 100% of the published program length within the reporting calendar year and excludes all students who cancelled during the cancellation period.
- "Students Available for Graduation" is the number of students who began the program minus the number of students who have died, been incarcerated, or been called to active military duty.
- "Number of On-time Graduates" is the number of students who completed the program within 100% of the published program length within the reporting calendar year.
- "On-time Completion Rate" is the number of on-time graduates divided by the number of students available for graduation.
- "150% Graduates" is the number of students who completed the program within 150% of the program length (includes on-time graduates).
- "150% Completion Rate" is the number of students who completed the program in the reported calendar year within 150% of the published program length, including on-time graduates, divided by the number of students available for graduation.
- "Graduates Available for Employment" means the number of graduates minus the number of graduates unavailable for employment.
- "Graduates Unavailable for Employment" means the graduates who, after graduation, die, become incarcerated, are called to active military duty, are international students that leave the United States or do not have a visa allowing employment in the United States, or are continuing their education in an accredited or bureau-approved postsecondary institution.
- "Graduates Employed in the Field" means graduates who beginning within six months after a student completes the applicable educational program are gainfully employed, whose employment has been reported, and for whom the institution has documented verification of employment. For occupations for which the state requires passing an examination, the six months period begins after the announcement of the examination results for the first examination available after a student completes an applicable educational program.
- "Placement Rate Employed in the Field" is calculated by dividing the number of graduates gainfully employed in the field by the number of graduates available for employment.

- "Number of Graduates Taking Exam" is the number of graduates who took the first available exam in the reported calendar year.
- "First Available Exam Date" is the date for the first available exam after a student completed a program.
- "Passage Rate" is calculated by dividing the number of graduates who passed the exam by the number of graduates who took the reported licensing exam.
- "Number Who Passed First Available Exam" is the number of graduates who took and passed the first available licensing exam after completing the program.
- "Salary" is as reported by graduate or graduate's employer.
- "No Salary Information Reported" is the number of graduates for whom, after making reasonable attempts, the school was not able to obtain salary information.

SEPARATE STATEMENT: STUDENT'S RIGHT TO WITHDRAW/CANCEL

Withdrawal and Tuition Refund Policy - A withdrawal is considered to be a complete withdrawal from the university. The date of withdrawal is the earlier of:

- The date the student notifies the university; or
- The ending date of the previous term if the student fails to register for a new term/session; or

• The date the student specifies as the date of withdrawal if this date is after the date of notification. The withdrawal can be written or verbal and sent directly to either the student's program office or communicated directly to the Registrar's Office. When a student withdraws from the university prior to the end of a term/session all incomplete courses for which the student is currently registered at the time of withdrawal will be recorded as W (withdrawn) on the student's transcript. If the withdrawal is effective at the end of the term/session, the grade as supplied by the evaluating faculty for each course will be posted to the student's transcript. A student who fails to notify Union Institute & University of withdrawal from the program is financially responsible for all tuition and fees charged for the complete term/session. Tuition is not prorated for coursework with earned academic credit. Refunds are determined by the effective date of a withdrawal. Tuition is adjusted when students withdraw completely from the program. The amount of the refund, if applicable, will be determined by the effective date of the withdrawal per the Schedule of Refunds. To view the appropriate refund and registration policies see this web page: <u>https://myunion.edu/current-</u> students/financial-resources/

Student Signature

Employee Signature:

Date

Date



School Performance Fact Sheet CALENDAR YEARS 2020 and 2021

Credential/Program Level:	Certificate in Early Childhood Studies/ Special Education
Degree:	Certificate
Major:	Early Childhood Studies Special Education
CIP Code:	19.0709
Credits Required:	24
Program Length:	48 Weeks

NEW PROGRAM: This program is new. Therefore, the number of students who graduate, the number of students who are placed, or the starting salary you can earn after finishing the educational program are unknown at this time. Information regarding general salary and placement statistics may be available from government sources or from the institution, but is not equivalent to actual performance data. CEC 94910(e), 5 CCR 74112(b)

The date the program began:	The estimated date of availability for two full years of data:
8/31/2020	8/2/2023

Student's Initial's: _____ Date: _____

Initial only after you have had sufficient time to read and understand the information

1. On-Time Completion Rates (Graduation Rates): Includes data for the two calendar years prior to reporting.

Calendar Year	Number of Students Who Began Program	Students Available for Graduation	Number of On-Time Graduates	On-Time Completion Rate
2021	0	0	0	0%
2020	0	0	0	0%

(Student Initial/Date)_____/____

Initial only after you have had sufficient time

to read and understand the information.

2. Job Placement Rates (Includes data for the two calendar years prior to reporting)

Calendar Year	Number of Students Who Began Program	Number of Graduates	Graduates Available for Employment	Graduates Employed in the Field	Placement Rate % Employed in the Field
2021	0	0	0	0	0
2020	0	0	0	0	0

You may obtain from the institution a list of the employment positions determined to be in the field for which a Student received education and training. Please ask your enrollment representative for this information.

(Student Initial/Date)_____/____

Initial only after you have had sufficient time

to read and understand the information.

3. <u>Gainfully Employed Categories (Includes data for the two calendar years prior to reporting)</u> Part-Time vs. Full-Time Employment

Calendar Year	Graduates Employed in the Field 20-29 Hours Per Week	Graduates Employed in the Field at Least 30 Hours Per Week	Total Graduates Employed in the Field
2021	0	0	0
2020	0	0	0

(Student Initial/Date)_____/_

Initial only after you have had sufficient time

to read and understand the information.

4. Single Position vs. Concurrent Aggregated Position

Calendar Year	Graduates Employed in the Field in a Single Position	Graduates Employed in the Field in Concurrent Aggregated Positions	Total Graduates Employed in the Field
2021	0	0	0
2020	0	0	0

(Student Initial/Date)____/

Initial only after you have had sufficient time to read and understand the information.

5. Self-Employed/Freelance Positions

Calendar Year	alendar Year Graduates Employed who are Self- Employed or Working Freelance Total Graduat	
2021	0	0
2020	0	0

(Student Initial/Date)_____/____

Initial only after you have had sufficient time to read and understand the information.

6. Institutional Employment

Calendar Year	Graduates Employed in the field who are Employed by the Institution, an Employer Owned by the Institution, or an Employer who Shares Ownership with the Institution.	Total Graduates Employed in the Field
2021	0	0
2020	0	0

(Student Initial/Date)____/____ Initial only after you have had sufficient time

to read and understand the information.

7. License Examination Passage Rates (includes data for the two calendar years prior to reporting)

** Not applicable. UI&U does not offer any programs that prepare for state registration or licensing exams. **

First Available Exam Date	Date Exam Results Announced	Total Graduates Employed in the Field	Number of Graduates in Calendar Year	Number of Graduates Taking Exam	Number Who Passed Exam	Number Who Failed Exam	Passage Rate
NA	NA	NA	NA	NA	NA	NA	NA

(Student Initial/Date)____/___ Initial only after you have had sufficien

Initial only after you have had sufficient time to read and understand the information.

8. <u>Salary and Wage Information (Includes data for the two calendar years prior to reporting)</u> Annual Salary and Wages Reported for Graduates Employed in the Field

Calendar Year	Graduates Available for Employment	Graduates Employed in the Field	\$15,000.00 - \$20,000.00	\$20,0001.0 0 - \$25,000.00	\$25,0001.0 0 - \$30,000.00	\$30,0001.0 0 - \$35,000.00	No Salary Information Reported
2021	0	0	0	0	0	0	0
2020	0	0	0	0	0	0	0

A list of sources used to substantiate salary disclosures is available from the School. Please ask your enrollment representative for this information.

(Student Initial/Date) / / / / Initial only after you have had sufficient time to read and understand the information.

9. <u>Cost of Educational Program</u>: Estimated Total charges for the program for students completing ontime in **2021 and 2020 = .** Additional charges may be incurred if the program is not completed on-time.

> (Student Initial/Date)____/____ Initial only after you have had sufficient time to read and understand the information.

10. Federal Student Loan Debt

Calendar Year	Most recent three year cohort default rate, as reported by the United States Department of Education. ⁽¹⁾	ar cohort default enrolled students in Fall 2021 & Fall 2020 receiving federal Department of student loans to pay		The percentage of graduates in 2021 & 2020 who took out federal student loans to pay for this program. (2)
2021	1.4% (FY2019)	0%	\$11,745 (2021) All Undergraduate	0%
2020	1.4% (FY2019)	0%	\$10,332 (2020) All Undergraduate	0%

- (1) The percentage of students who defaulted on their federal student loans is called the Cohort Default Rate (CDR). It shows the percentage of this school's students who were more than 270 days (9 months) behind on their federal student loans within three years of when the first payment was due. This is the most recent CDR reported by the U.S. Department of Education.
- (2) Calculation and data are derived from NCES-IPEDS as reported in the Student Financial Aid Component in the Fall 2020 and Fall 2021 collections, Group 1 (All Undergraduates).

This fact sheet is filed with the Bureau for Private Postsecondary Education. Regardless of any information you may have relating to completion rates, placement rates, starting salaries, or license exam passage rates, this fact sheet contains the information as calculated pursuant to state law.

Revision Date: May 1, 2019 *Certificate - CSE* Any questions a student may have regarding this fact sheet that have not been satisfactorily answered by the institution may be directed to the Bureau for Private Postsecondary Education at 1747 N. Market Blvd, Suite 225, Sacramento, CA 95834, <u>www.bppe.ca.gov</u>., toll-free telephone number 888-370-7589 or by fax (916) 263-1897.

STUDENT NAME - PRINT

STUDENT e-SIGNATURE

DATE

SCHOOL OFFICIAL e-SIGNATURE

DATE

Definitions

- "Number of Students Who Began the Program" means the number of students who began a program who were scheduled to complete the program within 100% of the published program length within the reporting calendar year and excludes all students who cancelled during the cancellation period.
- "Students Available for Graduation" is the number of students who began the program minus the number of students who have died, been incarcerated, or been called to active military duty.
- "Number of On-time Graduates" is the number of students who completed the program within 100% of the published program length within the reporting calendar year.
- "On-time Completion Rate" is the number of on-time graduates divided by the number of students available for graduation.
- "150% Graduates" is the number of students who completed the program within 150% of the program length (includes on-time graduates).
- "150% Completion Rate" is the number of students who completed the program in the reported calendar year within 150% of the published program length, including on-time graduates, divided by the number of students available for graduation.
- "Graduates Available for Employment" means the number of graduates minus the number of graduates unavailable for employment.
- "Graduates Unavailable for Employment" means the graduates who, after graduation, die, become incarcerated, are called to active military duty, are international students that leave the United States or do not have a visa allowing employment in the United States, or are continuing their education in an accredited or bureau-approved postsecondary institution.
- "Graduates Employed in the Field" means graduates who beginning within six months after a student completes the applicable educational program are gainfully employed, whose employment has been reported, and for whom the institution has documented verification of employment. For occupations for which the state requires passing an examination, the six months period begins after the announcement of the examination results for the first examination available after a student completes an applicable educational program.
- "Placement Rate Employed in the Field" is calculated by dividing the number of graduates gainfully employed in the field by the number of graduates available for employment.

- "Number of Graduates Taking Exam" is the number of graduates who took the first available exam in the reported calendar year.
- "First Available Exam Date" is the date for the first available exam after a student completed a program.
- "Passage Rate" is calculated by dividing the number of graduates who passed the exam by the number of graduates who took the reported licensing exam.
- "Number Who Passed First Available Exam" is the number of graduates who took and passed the first available licensing exam after completing the program.
- "Salary" is as reported by graduate or graduate's employer.
- "No Salary Information Reported" is the number of graduates for whom, after making reasonable attempts, the school was not able to obtain salary information.

SEPARATE STATEMENT: STUDENT'S RIGHT TO WITHDRAW/CANCEL

Withdrawal and Tuition Refund Policy - A withdrawal is considered to be a complete withdrawal from the university. The date of withdrawal is the earlier of:

- The date the student notifies the university; or
- The ending date of the previous term if the student fails to register for a new term/session; or

• The date the student specifies as the date of withdrawal if this date is after the date of notification. The withdrawal can be written or verbal and sent directly to either the student's program office or communicated directly to the Registrar's Office. When a student withdraws from the university prior to the end of a term/session all incomplete courses for which the student is currently registered at the time of withdrawal will be recorded as W (withdrawn) on the student's transcript. If the withdrawal is effective at the end of the term/session, the grade as supplied by the evaluating faculty for each course will be posted to the student's transcript. A student who fails to notify Union Institute & University of withdrawal from the program is financially responsible for all tuition and fees charged for the complete term/session. Tuition is not prorated for coursework with earned academic credit. Refunds are determined by the effective date of a withdrawal. Tuition is adjusted when students withdraw completely from the program. The amount of the refund, if applicable, will be determined by the effective date of the withdrawal per the Schedule of Refunds. To view the appropriate refund and registration policies see this web page: <u>https://myunion.edu/current-</u> students/financial-resources/

Student Signature

Employee Signature:

Date

Date



Sacramento, CA 95834

800.861.6400 www.myunion.edu

School Performance Fact Sheet

CALENDAR YEARS 2021 and 2020

Credential/Program Level:	Bachelor of Science with a major in Child & Adolescent		
	Development		
Degree:	Bachelor of Science		
Major:	Child & Adolescent Development		
CIP Code:	19.0708		
Credits Required:	120		
Program Length:	160 Weeks		

1. <u>On-Time Completion Rates (Graduation Rates)</u>: Includes data for the two calendar years prior to reporting.

Calendar Year	Number of Students Who Began Program	Students Available for Graduation	Number of On-Time Graduates	On-Time Completion Rate
2021	3	3	2	67%
2020	3	3	2	67%

(Student Initial/Date)_____

Initial only after you have had sufficient time

to read and understand the information.

2. Job Placement Rates (Includes data for the two calendar years prior to reporting)

Calendar Year	Number of Students Who Began Program	Number of Graduates	Graduates Available for Employment	Graduates Employed in the Field	Placement Rate % Employed in the Field
2021	3	2	2	0	0
2020	3	2	2	0	0

You may obtain from the institution a list of the employment positions determined to be in the field for which a Student received education and training. Please ask your enrollment representative for this information.

(Student Initial/Date)_____

Initial only after you have had sufficient time to read and understand the information.

3. <u>Gainfully Employed Categories (Includes data for the two calendar years prior to reporting)</u> Part-Time vs. Full-Time Employment

Calendar Year	Graduates Employed in the Field 20-29 Hours Per Week	Graduates Employed in the Field at Least 30 Hours Per Week	Total Graduates Employed in the Field			
2021	0	0	0			
2020	0	0	0			



CALENDAR YEARS 2021 and 2020

to read and understand the information.

4. Single Position vs. Concurrent Aggregated Position

Calendar Year	Graduates Employed in the Field in a Single Position	Graduates Employed in the Field in Concurrent Aggregated Positions	Total Graduates Employed in the Field
2021	0	0	0
2020	0	0	0

(Student Initial/Date)____/____

Initial only after you have had sufficient time

to read and understand the information.

5. <u>Self-Employed/Freelance Positions</u>

Calendar Year	Graduates Employed who are Self- Employed or Working Freelance	Total Graduates Employed in the Field	
2021	0	0	
2020	0	0	

(Student Initial/Date)_____/____

Initial only after you have had sufficient time to read and understand the information.

6. Institutional Employment

Calendar Year	Graduates Employed in the field who are Employed by the Institution, an Employer Owned by the Institution, or an Employer who Shares Ownership with the Institution.	Total Graduates Employed in the Field	
2021	0	0	
2020	0	0	

(Student Initial/Date)____/____ Initial only after you have had sufficient time to read and understand the information.



School Performance Fact Sheet

CALENDAR YEARS 2021 and 2020

7. License Examination Passage Rates (includes data for the two calendar years prior to reporting)

** Not applicable. UI&U does not offer any programs that prepare for state registration or licensing exams. **

First Available Exam Date	Date Exam Results Announced	Total Graduates Employed in the Field	Number of Graduates in Calendar Year	Number of Graduates Taking Exam	Number Who Passed Exam	Number Who Failed Exam	Passage Rate
NA	NA	NA	NA	NA	NA	NA	NA

(Student Initial/Date)____/___ Initial only after you have had sufficient time to read and understand the information.

8. <u>Salary and Wage Information (Includes data for the two calendar years prior to reporting)</u> Annual Salary and Wages Reported for Graduates Employed in the Field

Calendar Year	Graduates Available for Employment	Graduates Employed in the Field	\$15,000.0 0 - \$20,000.0 0	0 -	\$25,0001.0 0 - \$30,000.00	0 -	No Salary Information Reported
2021	2	0	0	0	0	0	0
2020	2	0	0	0	0	0	0

A list of sources used to substantiate salary disclosures is available from the School. Please ask your enrollment representative for this information.

(Student Initial/Date) / Initial only after you have had sufficient time to read and understand the information.

9. <u>Cost of Educational Program</u>: Estimated Total charges for the program for students completing ontime in **2021 and 2020 = \$72,200.00**. Additional charges may be incurred if the program is not completed on-time.

> (Student Initial/Date)____/___ Initial only after you have had sufficient time to read and understand the information.



CALENDAR YEARS 2021 and 2020

10. Federal Student Loan Debt

Calendar Year	Most recent three year cohort default rate, as reported by the United States Department of Education. ⁽¹⁾	The percentage of enrolled students in Fall 2021 & Fall 2020 receiving federal student loans to pay for this program. ⁽²⁾	The average amount of federal student loan debt of 2021 & 2020 graduates who took out federal student loans at this institution. ⁽²⁾	The percentage of graduates in 2021 & 2020 who took out federal student loans to pay for this program. (2)
2021	1.4% (FY2019)	67%	\$11,745 (2021) All Undergraduate	100%
2020	1.4% (FY2019)	66%	\$10,332 (2020) All Undergraduate	100%

- (1) The percentage of students who defaulted on their federal student loans is called the Cohort Default Rate (CDR). It shows the percentage of this school's students who were more than 270 days (9 months) behind on their federal student loans within three years of when the first payment was due. This is the most recent CDR reported by the U.S. Department of Education.
- (2) Calculation and data are derived from NCES-IPEDS as reported in the Student Financial Aid Component in the Fall 2020 and Fall 2021 collections, Group 1 (All Undergraduates).

(Student Initial/Date) / / Initial only after you have had sufficient time

to read and understand the information.

This fact sheet is filed with the Bureau for Private Postsecondary Education. Regardless of any information you may have relating to completion rates, placement rates, starting salaries, or license exam passage rates, this fact sheet contains the information as calculated pursuant to state law.

Any questions a student may have regarding this fact sheet that have not been satisfactorily answered by the institution may be directed to the Bureau for Private Postsecondary Education at 1747 N. Market Blvd, Suite 225, Sacramento, CA 95834, <u>www.bppe.ca.gov</u>., toll-free telephone number 888-370-7589 or by fax (916) 263-1897.


STUDENT NAME - PRINT

STUDENT e-SIGNATURE

DATE

DATE

SCHOOL OFFICIAL e-SIGNATURE



Definitions

- "Number of Students Who Began the Program" means the number of students who began a program who were scheduled to complete the program within 100% of the published program length within the reporting calendar year and excludes all students who cancelled during the cancellation period.
- "Students Available for Graduation" is the number of students who began the program minus the number of students who have died, been incarcerated, or been called to active military duty.
- "Number of On-time Graduates" is the number of students who completed the program within 100% of the published program length within the reporting calendar year.
- "On-time Completion Rate" is the number of on-time graduates divided by the number of students available for graduation.
- "150% Graduates" is the number of students who completed the program within 150% of the program length (includes on-time graduates).
- "150% Completion Rate" is the number of students who completed the program in the reported calendar year within 150% of the published program length, including on-time graduates, divided by the number of students available for graduation.
- "Graduates Available for Employment" means the number of graduates minus the number of graduates unavailable for employment.
- "Graduates Unavailable for Employment" means the graduates who, after graduation, die, become incarcerated, are called to active military duty, are international students that leave the United States or do not have a visa allowing employment in the United States, or are continuing their education in an accredited or bureau-approved postsecondary institution.
- "Graduates Employed in the Field" means graduates who beginning within six months after a student completes the applicable educational program are gainfully employed, whose employment has been reported, and for whom the institution has documented verification of employment. For occupations for which the state requires passing an examination, the six months period begins after the



announcement of the examination results for the first examination available after a student completes an applicable educational program.

- "Placement Rate Employed in the Field" is calculated by dividing the number of graduates gainfully employed in the field by the number of graduates available for employment.
- "Number of Graduates Taking Exam" is the number of graduates who took the first available exam in the reported calendar year.
- "First Available Exam Date" is the date for the first available exam after a student completed a program.
- "Passage Rate" is calculated by dividing the number of graduates who passed the exam by the number of graduates who took the reported licensing exam.
- "Number Who Passed First Available Exam" is the number of graduates who took and passed the first available licensing exam after completing the program.
- "Salary" is as reported by graduate or graduate's employer.
- "No Salary Information Reported" is the number of graduates for whom, after making reasonable attempts, the school was not able to obtain salary information.



SEPARATE STATEMENT: STUDENT'S RIGHT TO WITHDRAW/CANCEL

Withdrawal and Tuition Refund Policy - A withdrawal is considered to be a complete withdrawal from the university. The date of withdrawal is the earlier of:

- The date the student notifies the university; or
- The ending date of the previous term if the student fails to register for a new term/session; or
- The date the student specifies as the date of withdrawal if this date is after the date of notification.

The withdrawal can be written or verbal and sent directly to either the student's program office or communicated directly to the Registrar's Office. When a student withdraws from the university prior to the end of a term/session all incomplete courses for which the student is currently registered at the time of withdrawal will be recorded as W (withdrawn) on the student's transcript. If the withdrawal is effective at the end of the term/session, the grade as supplied by the evaluating faculty for each course will be posted to the student's transcript. A student who fails to notify Union Institute & University of withdrawal from the program is financially responsible for all tuition and fees charged for the complete term/session. Tuition is not prorated for coursework with earned academic credit. Refunds are determined by the effective date of a withdrawal. Tuition is adjusted when students withdraw completely from the program. The amount of the refund, if applicable, will be determined by the effective date of the withdrawal per the Schedule of Refunds. To view the appropriate refund and registration policies see this web page: https://myunion.edu/current-students/financial-resources/



School Performance Fact Sheet CALENDAR YEARS 2020 and 2021

Credential/Program Level:	Graduate Certificate in History and Culture
Degree:	Certificate
Major:	History and Culture
CIP Code:	30.2601
Credits Required:	18
Program Length:	32 Weeks

NEW PROGRAM: This program is new. Therefore, the number of students who graduate, the number of students who are placed, or the starting salary you can earn after finishing the educational program are unknown at this time. Information regarding general salary and placement statistics may be available from government sources or from the institution, but is not equivalent to actual performance data. CEC 94910(e), 5 CCR 74112(b)

The date the program began:	The estimated date of availability for two full years of data:	
9/3/2019	4/14/2022	

Student's Initial's: _____ Date: _____

Initial only after you have had sufficient time to read and understand the information

1. On-Time Completion Rates (Graduation Rates): Includes data for the two calendar years prior to reporting.

Calendar Year	Number of Students Who Began Program	Students Available for Graduation	Number of On-Time Graduates	On-Time Completion Rate
2021	0	0	0	0%
2020	0	0	0	0%

(Student Initial/Date)_____/____

Initial only after you have had sufficient time

to read and understand the information.

2. Job Placement Rates (Includes data for the two calendar years prior to reporting)

Calendar Year	Number of Students Who Began Program	Number of Graduates	Graduates Available for Employment	Graduates Employed in the Field	Placement Rate % Employed in the Field
2021	0	0	0	0	0
2020	0	0	0	0	0

You may obtain from the institution a list of the employment positions determined to be in the field for which a Student received education and training. Please ask your enrollment representative for this information.

(Student Initial/Date)_____/____

Initial only after you have had sufficient time

to read and understand the information.

3. <u>Gainfully Employed Categories (Includes data for the two calendar years prior to reporting)</u> Part-Time vs. Full-Time Employment

Calendar Year	Graduates Employed in the Field 20-29 Hours Per Week	Graduates Employed in the Field at Least 30 Hours Per Week	Total Graduates Employed in the Field
2021	0	0	0
2020	0	0	0

(Student Initial/Date)_____/_

Initial only after you have had sufficient time to read and understand the information.

to read and understand the information.

4. Single Position vs. Concurrent Aggregated Position

Calendar Year	Graduates Employed in the Field in a Single Position	Graduates Employed in the Field in Concurrent Aggregated Positions	Total Graduates Employed in the Field
2021	0	0	0
2020	0	0	0

(Student Initial/Date)____/

Initial only after you have had sufficient time to read and understand the information.

5. Self-Employed/Freelance Positions

Calendar Year	Graduates Employed who are Self- Employed or Working Freelance	Total Graduates Employed in the Field
2021	0	0
2020	0	0

(Student Initial/Date)_____/____

Initial only after you have had sufficient time to read and understand the information.

6. Institutional Employment

Calendar Year	Graduates Employed in the field who are Employed by the Institution, an Employer Owned by the Institution, or an Employer who Shares Ownership with the Institution.	Total Graduates Employed in the Field
2021	0	0
2020	0	0

(Student Initial/Date)____/____ Initial only after you have had sufficient time

to read and understand the information.

7. License Examination Passage Rates (includes data for the two calendar years prior to reporting)

** Not applicable. UI&U does not offer any programs that prepare for state registration or licensing exams. **

First Available Exam Date	Date Exam Results Announced	Total Graduates Employed in the Field	Number of Graduates in Calendar Year	Number of Graduates Taking Exam	Number Who Passed Exam	Number Who Failed Exam	Passage Rate
NA	NA	NA	NA	NA	NA	NA	NA

(Student Initial/Date)____/___ Initial only after you have had sufficier

Initial only after you have had sufficient time to read and understand the information.

8. <u>Salary and Wage Information (Includes data for the two calendar years prior to reporting)</u> Annual Salary and Wages Reported for Graduates Employed in the Field

Calendar Year	Graduates Available for Employment	Graduates Employed in the Field	\$15,000.00 - \$20,000.00	\$20,0001.0 0 - \$25,000.00	\$25,0001.0 0 - \$30,000.00	\$30,0001.0 0 - \$35,000.00	No Salary Information Reported
2021	0	0	0	0	0	0	0
2020	0	0	0	0	0	0	0

A list of sources used to substantiate salary disclosures is available from the School. Please ask your enrollment representative for this information.

(Student Initial/Date) / / / / Initial only after you have had sufficient time to read and understand the information.

9. <u>Cost of Educational Program</u>: Estimated Total charges for the program for students completing ontime in **2021 and 2020 = .** Additional charges may be incurred if the program is not completed on-time.

> (Student Initial/Date)____/____ Initial only after you have had sufficient time to read and understand the information.

10. Federal Student Loan Debt

Calendar Year	Most recent three year cohort default rate, as reported by the United States Department of Education. ⁽¹⁾	The percentage of enrolled students in Fall 2021 & Fall 2020 receiving federal student loans to pay for this program. ⁽²⁾	The average amount of federal student loan debt of 2021 & 2020 graduates who took out federal student loans at this institution. ⁽²⁾	The percentage of graduates in 2021 & 2020 who took out federal student loans to pay for this program. (2)
2021	1.4% (FY2019)	0%	\$11,745 (2021) All Undergraduate	0%
2020	1.4% (FY2019)	0%	\$10,332 (2020) All Undergraduate	0%

- (1) The percentage of students who defaulted on their federal student loans is called the Cohort Default Rate (CDR). It shows the percentage of this school's students who were more than 270 days (9 months) behind on their federal student loans within three years of when the first payment was due. This is the most recent CDR reported by the U.S. Department of Education.
- (2) Calculation and data are derived from NCES-IPEDS as reported in the Student Financial Aid Component in the Fall 2020 and Fall 2021 collections, Group 1 (All Undergraduates).

to read and understand the information

This fact sheet is filed with the Bureau for Private Postsecondary Education. Regardless of any information you may have relating to completion rates, placement rates, starting salaries, or license exam passage rates, this fact sheet contains the information as calculated pursuant to state law.

Revision Date: May 1, 2019 *Certificate - CHC* Any questions a student may have regarding this fact sheet that have not been satisfactorily answered by the institution may be directed to the Bureau for Private Postsecondary Education at 1747 N. Market Blvd, Suite 225, Sacramento, CA 95834, <u>www.bppe.ca.gov</u>., toll-free telephone number 888-370-7589 or by fax (916) 263-1897.

STUDENT NAME - PRINT

STUDENT e-SIGNATURE

DATE

SCHOOL OFFICIAL e-SIGNATURE

DATE

Definitions

- "Number of Students Who Began the Program" means the number of students who began a program who were scheduled to complete the program within 100% of the published program length within the reporting calendar year and excludes all students who cancelled during the cancellation period.
- "Students Available for Graduation" is the number of students who began the program minus the number of students who have died, been incarcerated, or been called to active military duty.
- "Number of On-time Graduates" is the number of students who completed the program within 100% of the published program length within the reporting calendar year.
- "On-time Completion Rate" is the number of on-time graduates divided by the number of students available for graduation.
- "150% Graduates" is the number of students who completed the program within 150% of the program length (includes on-time graduates).
- "150% Completion Rate" is the number of students who completed the program in the reported calendar year within 150% of the published program length, including on-time graduates, divided by the number of students available for graduation.
- "Graduates Available for Employment" means the number of graduates minus the number of graduates unavailable for employment.
- "Graduates Unavailable for Employment" means the graduates who, after graduation, die, become incarcerated, are called to active military duty, are international students that leave the United States or do not have a visa allowing employment in the United States, or are continuing their education in an accredited or bureau-approved postsecondary institution.
- "Graduates Employed in the Field" means graduates who beginning within six months after a student completes the applicable educational program are gainfully employed, whose employment has been reported, and for whom the institution has documented verification of employment. For occupations for which the state requires passing an examination, the six months period begins after the announcement of the examination results for the first examination available after a student completes an applicable educational program.
- "Placement Rate Employed in the Field" is calculated by dividing the number of graduates gainfully employed in the field by the number of graduates available for employment.

- "Number of Graduates Taking Exam" is the number of graduates who took the first available exam in the reported calendar year.
- "First Available Exam Date" is the date for the first available exam after a student completed a program.
- "Passage Rate" is calculated by dividing the number of graduates who passed the exam by the number of graduates who took the reported licensing exam.
- "Number Who Passed First Available Exam" is the number of graduates who took and passed the first available licensing exam after completing the program.
- "Salary" is as reported by graduate or graduate's employer.
- "No Salary Information Reported" is the number of graduates for whom, after making reasonable attempts, the school was not able to obtain salary information.

SEPARATE STATEMENT: STUDENT'S RIGHT TO WITHDRAW/CANCEL

Withdrawal and Tuition Refund Policy - A withdrawal is considered to be a complete withdrawal from the university. The date of withdrawal is the earlier of:

- The date the student notifies the university; or
- The ending date of the previous term if the student fails to register for a new term/session; or

• The date the student specifies as the date of withdrawal if this date is after the date of notification. The withdrawal can be written or verbal and sent directly to either the student's program office or communicated directly to the Registrar's Office. When a student withdraws from the university prior to the end of a term/session all incomplete courses for which the student is currently registered at the time of withdrawal will be recorded as W (withdrawn) on the student's transcript. If the withdrawal is effective at the end of the term/session, the grade as supplied by the evaluating faculty for each course will be posted to the student's transcript. A student who fails to notify Union Institute & University of withdrawal from the program is financially responsible for all tuition and fees charged for the complete term/session. Tuition is not prorated for coursework with earned academic credit. Refunds are determined by the effective date of a withdrawal. Tuition is adjusted when students withdraw completely from the program. The amount of the refund, if applicable, will be determined by the effective date of the withdrawal per the Schedule of Refunds. To view the appropriate refund and registration policies see this web page: <u>https://myunion.edu/current-</u> students/financial-resources/

Student Signature

Employee Signature:

Date

Date



Sacramento, CA 95834

800.861.6400 www.myunion.edu

School Performance Fact Sheet

CALENDAR YEARS 2021 and 2020

Credential/Program Level:	Bachelor of Science with a major in Criminal Justice
	Management
Degree:	Bachelor of Science
Major:	Criminal Justice Management
CIP Code:	43.0103
Credits Required:	120
Program Length:	160 Weeks

1. <u>On-Time Completion Rates (Graduation Rates)</u>: Includes data for the two calendar years prior to reporting.

Calendar Year	Number of Students Who Began Program	Students Available for Graduation	Number of On-Time Graduates	On-Time Completion Rate
2021	94	94	62	66%
2020	123	123	97	79%

(Student Initial/Date)_____

Initial only after you have had sufficient time

to read and understand the information.

2. Job Placement Rates (Includes data for the two calendar years prior to reporting)

Calendar Year	Number of Students Who Began Program	Number of Graduates	Graduates Available for Employment	Graduates Employed in the Field	Placement Rate % Employed in the Field
2021	94	62	62	0	0
2020	123	97	97	0	0

You may obtain from the institution a list of the employment positions determined to be in the field for which a Student received education and training. Please ask your enrollment representative for this information.

(Student Initial/Date)_____

Initial only after you have had sufficient time to read and understand the information.

3. <u>Gainfully Employed Categories (Includes data for the two calendar years prior to reporting)</u> Part-Time vs. Full-Time Employment

Calendar Year	Graduates Employed in the Field 20-29 Hours Per Week	Graduates Employed in the Field at Least 30 Hours Per Week	Total Graduates Employed in the Field
2021	0	0	0
2020	0	0	0



CALENDAR YEARS 2021 and 2020

to read and understand the information.

4. Single Position vs. Concurrent Aggregated Position

Calendar Year	Graduates Employed in the Field in a Single Position	Graduates Employed in the Field in Concurrent Aggregated Positions	Total Graduates Employed in the Field
2021	0	0	0
2020	0	0	0

(Student Initial/Date)____/____

Initial only after you have had sufficient time

to read and understand the information.

5. <u>Self-Employed/Freelance Positions</u>

Calendar Year	Graduates Employed who are Self- Employed or Working Freelance	Total Graduates Employed in the Field
2021	0	0
2020	0	0

(Student Initial/Date)_____/____

Initial only after you have had sufficient time to read and understand the information.

6. Institutional Employment

Calendar Year	Graduates Employed in the field who are Employed by the Institution, an Employer Owned by the Institution, or an Employer who Shares Ownership with the Institution.	Total Graduates Employed in the Field
2021	0	0
2020	0	0

(Student Initial/Date)____/____ Initial only after you have had sufficient time to read and understand the information.



School Performance Fact Sheet

CALENDAR YEARS 2021 and 2020

7. License Examination Passage Rates (includes data for the two calendar years prior to reporting)

** Not applicable. UI&U does not offer any programs that prepare for state registration or licensing exams. **

First Available Exam Date	Date Exam Results Announced	Total Graduates Employed in the Field	Number of Graduates in Calendar Year	Number of Graduates Taking Exam	Number Who Passed Exam	Number Who Failed Exam	Passage Rate
NA	NA	NA	NA	NA	NA	NA	NA

(Student Initial/Date)____/___ Initial only after you have had sufficient time to read and understand the information.

8. <u>Salary and Wage Information (Includes data for the two calendar years prior to reporting)</u> Annual Salary and Wages Reported for Graduates Employed in the Field

Calendar Year	Graduates Available for Employment	Graduates Employed in the Field	\$15,000.0 0 - \$20,000.0 0	0 -	\$25,0001.0 0 - \$30,000.00	0 -	No Salary Information Reported
2021	62	0	0	0	0	0	0
2020	97	0	0	0	0	0	0

A list of sources used to substantiate salary disclosures is available from the School. Please ask your enrollment representative for this information.

(Student Initial/Date) / Initial only after you have had sufficient time to read and understand the information.

9. <u>Cost of Educational Program</u>: Estimated Total charges for the program for students completing ontime in **2021 and 2020 = \$72,200.00**. Additional charges may be incurred if the program is not completed on-time.

> (Student Initial/Date)____/___ Initial only after you have had sufficient time to read and understand the information.



CALENDAR YEARS 2021 and 2020

10. Federal Student Loan Debt

Calendar Year	Most recent three year cohort default rate, as reported by the United States Department of Education. ⁽¹⁾	The percentage of enrolled students in Fall 2021 & Fall 2020 receiving federal student loans to pay for this program. ⁽²⁾	The average amount of federal student loan debt of 2021 & 2020 graduates who took out federal student loans at this institution. ⁽²⁾	The percentage of graduates in 2021 & 2020 who took out federal student loans to pay for this program. (2)
2021	1.4% (FY2019)	35%	\$11,745 (2021) All Undergraduate	48%
2020	1.4% (FY2019)	50%	\$10,332 (2020) All Undergraduate	55%

- (1) The percentage of students who defaulted on their federal student loans is called the Cohort Default Rate (CDR). It shows the percentage of this school's students who were more than 270 days (9 months) behind on their federal student loans within three years of when the first payment was due. This is the most recent CDR reported by the U.S. Department of Education.
- (2) Calculation and data are derived from NCES-IPEDS as reported in the Student Financial Aid Component in the Fall 2020 and Fall 2021 collections, Group 1 (All Undergraduates).

(Student Initial/Date) / / Initial only after you have had sufficient time

to read and understand the information.

This fact sheet is filed with the Bureau for Private Postsecondary Education. Regardless of any information you may have relating to completion rates, placement rates, starting salaries, or license exam passage rates, this fact sheet contains the information as calculated pursuant to state law.

Any questions a student may have regarding this fact sheet that have not been satisfactorily answered by the institution may be directed to the Bureau for Private Postsecondary Education at 1747 N. Market Blvd, Suite 225, Sacramento, CA 95834, <u>www.bppe.ca.gov</u>., toll-free telephone number 888-370-7589 or by fax (916) 263-1897.


STUDENT NAME - PRINT

STUDENT e-SIGNATURE

DATE

DATE

SCHOOL OFFICIAL e-SIGNATURE



Definitions

- "Number of Students Who Began the Program" means the number of students who began a program who were scheduled to complete the program within 100% of the published program length within the reporting calendar year and excludes all students who cancelled during the cancellation period.
- "Students Available for Graduation" is the number of students who began the program minus the number of students who have died, been incarcerated, or been called to active military duty.
- "Number of On-time Graduates" is the number of students who completed the program within 100% of the published program length within the reporting calendar year.
- "On-time Completion Rate" is the number of on-time graduates divided by the number of students available for graduation.
- "150% Graduates" is the number of students who completed the program within 150% of the program length (includes on-time graduates).
- "150% Completion Rate" is the number of students who completed the program in the reported calendar year within 150% of the published program length, including on-time graduates, divided by the number of students available for graduation.
- "Graduates Available for Employment" means the number of graduates minus the number of graduates unavailable for employment.
- "Graduates Unavailable for Employment" means the graduates who, after graduation, die, become incarcerated, are called to active military duty, are international students that leave the United States or do not have a visa allowing employment in the United States, or are continuing their education in an accredited or bureau-approved postsecondary institution.
- "Graduates Employed in the Field" means graduates who beginning within six months after a student completes the applicable educational program are gainfully employed, whose employment has been reported, and for whom the institution has documented verification of employment. For occupations for which the state requires passing an examination, the six months period begins after the



announcement of the examination results for the first examination available after a student completes an applicable educational program.

- "Placement Rate Employed in the Field" is calculated by dividing the number of graduates gainfully employed in the field by the number of graduates available for employment.
- "Number of Graduates Taking Exam" is the number of graduates who took the first available exam in the reported calendar year.
- "First Available Exam Date" is the date for the first available exam after a student completed a program.
- "Passage Rate" is calculated by dividing the number of graduates who passed the exam by the number of graduates who took the reported licensing exam.
- "Number Who Passed First Available Exam" is the number of graduates who took and passed the first available licensing exam after completing the program.
- "Salary" is as reported by graduate or graduate's employer.
- "No Salary Information Reported" is the number of graduates for whom, after making reasonable attempts, the school was not able to obtain salary information.



SEPARATE STATEMENT: STUDENT'S RIGHT TO WITHDRAW/CANCEL

Withdrawal and Tuition Refund Policy - A withdrawal is considered to be a complete withdrawal from the university. The date of withdrawal is the earlier of:

- The date the student notifies the university; or
- The ending date of the previous term if the student fails to register for a new term/session; or
- The date the student specifies as the date of withdrawal if this date is after the date of notification.

The withdrawal can be written or verbal and sent directly to either the student's program office or communicated directly to the Registrar's Office. When a student withdraws from the university prior to the end of a term/session all incomplete courses for which the student is currently registered at the time of withdrawal will be recorded as W (withdrawn) on the student's transcript. If the withdrawal is effective at the end of the term/session, the grade as supplied by the evaluating faculty for each course will be posted to the student's transcript. A student who fails to notify Union Institute & University of withdrawal from the program is financially responsible for all tuition and fees charged for the complete term/session. Tuition is not prorated for coursework with earned academic credit. Refunds are determined by the effective date of a withdrawal. Tuition is adjusted when students withdraw completely from the program. The amount of the refund, if applicable, will be determined by the effective date of the withdrawal per the Schedule of Refunds. To view the appropriate refund and registration policies see this web page: https://myunion.edu/current-students/financial-resources/



Sacramento, CA 95834

800.861.6400 www.myunion.edu

School Performance Fact Sheet

CALENDAR YEARS 2021 and 2020

Credential/Program Level:	Certificate in Leadership in Public Service	
Degree:	Certificate	
Major:	Leadership in Public Service	
CIP Code:	52.0213	
Credits Required:	18	
Program Length:	32 Weeks	

1. On-Time Completion Rates (Graduation Rates): Includes data for the two calendar years prior to reporting.

Calendar Year	Number of Students Who Began Program	Students Available for Graduation	Number of On-Time Graduates	On-Time Completion Rate
2021	0	0	0	0%
2020	0	0	0	0%

(Student Initial/Date)_____/____

Initial only after you have had sufficient time

to read and understand the information.

2. Job Placement Rates (Includes data for the two calendar years prior to reporting)

Calendar Year	Number of Students Who Began Program	Number of Graduates	Graduates Available for Employment	Graduates Employed in the Field	Placement Rate % Employed in the Field
2021	0	0	0	0	0
2020	0	0	0	0	0

You may obtain from the institution a list of the employment positions determined to be in the field for which a Student received education and training. Please ask your enrollment representative for this information.

(Student Initial/Date)_____/_

Initial only after you have had sufficient time

to read and understand the information.

3. <u>Gainfully Employed Categories (Includes data for the two calendar years prior to reporting)</u> Part-Time vs. Full-Time Employment

Calendar Year	Graduates Employed in the Field 20-29 Hours Per Week	Graduates Employed in the Field at Least 30 Hours Per Week	Total Graduates Employed in the Field
2021	0	0	0
2020	0	0	0

(Student Initial/Date)____

Initial only after you have had sufficient time to read and understand the information.



4. Single Position vs. Concurrent Aggregated Position

Calendar Year	Graduates Employed in the Field in a Single Position	Graduates Employed in the Field in Concurrent Aggregated Positions	Total Graduates Employed in the Field
2021	0	0	0
2020	0	0	0

(Student Initial/Date)

Initial only after you have had sufficient time to read and understand the information.

5. Self-Employed/Freelance Positions

Calendar Year	Graduates Employed who are Self- Employed or Working Freelance	Total Graduates Employed in the Field
2021	0	0
2020	0	0

(Student Initial/Date)_____/__

Initial only after you have had sufficient time to read and understand the information.

6. Institutional Employment

Calendar Year	Graduates Employed in the field who are Employed by the Institution, an Employer Owned by the Institution, or an Employer who Shares Ownership with the Institution.	Total Graduates Employed in the Field
2021	0	0
2020	0	0

(Student Initial/Date)_____

Initial only after you have had sufficient time

to read and understand the information.

7. License Examination Passage Rates (includes data for the two calendar years prior to reporting)



800.861.6400 www.myunion.edu

School Performance Fact Sheet

CALENDAR YEARS 2021 and 2020

** Not applicable. UI&U does not offer any programs that prepare for state registration or licensing exams. **

First Available Exam Date	Date Exam Results Announced	Total Graduates Employed in the Field	Number of Graduates in Calendar Year	Number of Graduates Taking Exam	Number Who Passed Exam	Number Who Failed Exam	Passage Rate
NA	NA	NA	NA	NA	NA	NA	NA

(Student Initial/Date)____/___ Initial only after you have had sufficient time to read and understand the information.

8. <u>Salary and Wage Information (Includes data for the two calendar years prior to reporting)</u> Annual Salary and Wages Reported for Graduates Employed in the Field

Calendar Year	Graduates Available for Employment	Graduates Employed in the Field	\$15,000.0 0 - \$20,000.0 0	0 -	\$25,0001.0 0 - \$30,000.00	0 -	No Salary Information Reported
2021	0	0	0	0	0	0	0
2020	0	0	0	0	0	0	0

A list of sources used to substantiate salary disclosures is available from the School. Please ask your enrollment representative for this information.

(Student Initial/Date)/
Initial only after you have had sufficient time
to read and understand the information.

9. <u>Cost of Educational Program</u>: Estimated Total charges for the program for students completing ontime in **2021 and 2020 = \$9,680.00**. Additional charges may be incurred if the program is not completed on-time.

> (Student Initial/Date)____/ Initial only after you have had sufficient time to read and understand the information.

10. Federal Student Loan Debt



School Performance Fact Sheet CALENDAR YEARS 2021 and 2020

Calendar Year	Most recent three year cohort default rate, as reported by the United States Department of Education. ⁽¹⁾	The percentage of enrolled students in Fall 2021 & Fall 2020 receiving federal student loans to pay for this program. ⁽²⁾	The average amount of federal student loan debt of 2021 & 2020 graduates who took out federal student loans at this institution. ⁽²⁾	The percentage of graduates in 2021 & 2020 who took out federal student loans to pay for this program. (2)
2021	1.4% (FY2019)	0%	\$11,745 (2021) All Undergraduate	0%
2020	1.4% (FY2019)	0%	\$10,332 (2020) All Undergraduate	0%

- (1) The percentage of students who defaulted on their federal student loans is called the Cohort Default Rate (CDR). It shows the percentage of this school's students who were more than 270 days (9 months) behind on their federal student loans within three years of when the first payment was due. This is the most recent CDR reported by the U.S. Department of Education.
- (2) Calculation and data are derived from NCES-IPEDS as reported in the Student Financial Aid Component in the Fall 2020 and Fall 2021 collections, Group 1 (All Undergraduates).

(Student Initial/Date)____/____/ Initial only after you have had sufficient time

to read and understand the information.

This fact sheet is filed with the Bureau for Private Postsecondary Education. Regardless of any information you may have relating to completion rates, placement rates, starting salaries, or license exam passage rates, this fact sheet contains the information as calculated pursuant to state law.

Any questions a student may have regarding this fact sheet that have not been satisfactorily answered by the institution may be directed to the Bureau for Private Postsecondary Education at 1747 N. Market Blvd, Suite 225, Sacramento, CA 95834, <u>www.bppe.ca.gov</u>., toll-free telephone number 888-370-7589 or by fax (916) 263-1897.


STUDENT NAME - PRINT

STUDENT e-SIGNATURE

DATE

SCHOOL OFFICIAL e-SIGNATURE

DATE



Definitions

- "Number of Students Who Began the Program" means the number of students who began a program who were scheduled to complete the program within 100% of the published program length within the reporting calendar year and excludes all students who cancelled during the cancellation period.
- "Students Available for Graduation" is the number of students who began the program minus the number of students who have died, been incarcerated, or been called to active military duty.
- "Number of On-time Graduates" is the number of students who completed the program within 100% of the published program length within the reporting calendar year.
- "On-time Completion Rate" is the number of on-time graduates divided by the number of students available for graduation.
- "150% Graduates" is the number of students who completed the program within 150% of the program length (includes on-time graduates).
- "150% Completion Rate" is the number of students who completed the program in the reported calendar year within 150% of the published program length, including on-time graduates, divided by the number of students available for graduation.
- "Graduates Available for Employment" means the number of graduates minus the number of graduates unavailable for employment.
- "Graduates Unavailable for Employment" means the graduates who, after graduation, die, become incarcerated, are called to active military duty, are international students that leave the United States or do not have a visa allowing employment in the United States, or are continuing their education in an accredited or bureau-approved postsecondary institution.
- "Graduates Employed in the Field" means graduates who beginning within six months after a student completes the applicable educational program are gainfully employed, whose employment has been reported, and for whom the institution has documented verification of employment. For occupations for which the state requires passing an examination, the six months period begins after the



announcement of the examination results for the first examination available after a student completes an applicable educational program.

- "Placement Rate Employed in the Field" is calculated by dividing the number of graduates gainfully employed in the field by the number of graduates available for employment.
- "Number of Graduates Taking Exam" is the number of graduates who took the first available exam in the reported calendar year.
- "First Available Exam Date" is the date for the first available exam after a student completed a program.
- "Passage Rate" is calculated by dividing the number of graduates who passed the exam by the number of graduates who took the reported licensing exam.
- "Number Who Passed First Available Exam" is the number of graduates who took and passed the first available licensing exam after completing the program.
- "Salary" is as reported by graduate or graduate's employer.
- "No Salary Information Reported" is the number of graduates for whom, after making reasonable attempts, the school was not able to obtain salary information.



SEPARATE STATEMENT: STUDENT'S RIGHT TO WITHDRAW/CANCEL

Withdrawal and Tuition Refund Policy - A withdrawal is considered to be a complete withdrawal from the university. The date of withdrawal is the earlier of:

- The date the student notifies the university; or
- The ending date of the previous term if the student fails to register for a new term/session; or
- The date the student specifies as the date of withdrawal if this date is after the date of notification.

The withdrawal can be written or verbal and sent directly to either the student's program office or communicated directly to the Registrar's Office. When a student withdraws from the university prior to the end of a term/session all incomplete courses for which the student is currently registered at the time of withdrawal will be recorded as W (withdrawn) on the student's transcript. If the withdrawal is effective at the end of the term/session, the grade as supplied by the evaluating faculty for each course will be posted to the student's transcript. A student who fails to notify Union Institute & University of withdrawal from the program is financially responsible for all tuition and fees charged for the complete term/session. Tuition is not prorated for coursework with earned academic credit. Refunds are determined by the effective date of a withdrawal. Tuition is adjusted when students withdraw completely from the program. The amount of the refund, if applicable, will be determined by the effective date of the withdrawal per the Schedule of Refunds. To view the appropriate refund and registration policies see this web page: https://myunion.edu/current-students/financial-resources/



School Performance Fact Sheet CALENDAR YEARS 2020 and 2021

Credential/Program Level:	Graduate Certificate in Literature and Writing
Degree: Certificate	
Major:	Literature and Writing
CIP Code:	23.1401
Credits Required:	18
Program Length:	32 Weeks

NEW PROGRAM: This program is new. Therefore, the number of students who graduate, the number of students who are placed, or the starting salary you can earn after finishing the educational program are unknown at this time. Information regarding general salary and placement statistics may be available from government sources or from the institution, but is not equivalent to actual performance data. CEC 94910(e), 5 CCR 74112(b)

The date the program began:	The estimated date of availability for two full years of data:
9/3/2019	4/14/2022

Student's Initial's: _____ Date: _____

Initial only after you have had sufficient time to read and understand the information

1. On-Time Completion Rates (Graduation Rates): Includes data for the two calendar years prior to reporting.

Calendar Year	Number of Students Who Began Program	Students Available for Graduation	Number of On-Time Graduates	On-Time Completion Rate
2021	0	0	0	0%
2020	0	0	0	0%

(Student Initial/Date)_____/____

Initial only after you have had sufficient time

to read and understand the information.

2. Job Placement Rates (Includes data for the two calendar years prior to reporting)

Calendar Year	Number of Students Who Began Program	Number of Graduates	Graduates Available for Employment	Graduates Employed in the Field	Placement Rate % Employed in the Field
2021	0	0	0	0	0
2020	0	0	0	0	0

You may obtain from the institution a list of the employment positions determined to be in the field for which a Student received education and training. Please ask your enrollment representative for this information.

(Student Initial/Date)_____/_____

Initial only after you have had sufficient time

to read and understand the information.

3. <u>Gainfully Employed Categories (Includes data for the two calendar years prior to reporting)</u> Part-Time vs. Full-Time Employment

Calendar Year	Graduates Employed in the Field 20-29 Hours Per Week	Graduates Employed in the Field at Least 30 Hours Per Week	Total Graduates Employed in the Field
2021	0	0	0
2020	0	0	0

(Student Initial/Date)_____/_

Initial only after you have had sufficient time to read and understand the information.

Revision Date: May 1, 2019 Certificate - CLW

4. Single Position vs. Concurrent Aggregated Position

Calendar Year	Graduates Employed in the Field in a Single Position	Graduates Employed in the Field in Concurrent Aggregated Positions	Total Graduates Employed in the Field
2021	0	0	0
2020	0	0	0

(Student Initial/Date)

Initial only after you have had sufficient time to read and understand the information.

5. Self-Employed/Freelance Positions

Calendar Year	Graduates Employed who are Self- Employed or Working Freelance	Total Graduates Employed in the Field
2021	0	0
2020	0	0

(Student Initial/Date)_____/____

Initial only after you have had sufficient time to read and understand the information.

6. Institutional Employment

Calendar Year	Graduates Employed in the field who are Employed by the Institution, an Employer Owned by the Institution, or an Employer who Shares Ownership with the Institution.	Total Graduates Employed in the Field
2021	0	0
2020	0	0

(Student Initial/Date)_____ / Initial only after you have had sufficient time

to read and understand the information.

7. License Examination Passage Rates (includes data for the two calendar years prior to reporting)

** Not applicable. UI&U does not offer any programs that prepare for state registration or licensing exams. **

First Available Exam Date	Date Exam Results Announced	Total Graduates Employed in the Field	Number of Graduates in Calendar Year	Number of Graduates Taking Exam	Number Who Passed Exam	Number Who Failed Exam	Passage Rate
NA	NA	NA	NA	NA	NA	NA	NA

(Student Initial/Date)_____/__

Initial only after you have had sufficient time to read and understand the information.

8. <u>Salary and Wage Information (Includes data for the two calendar years prior to reporting)</u> Annual Salary and Wages Reported for Graduates Employed in the Field

Calendar Year	Graduates Available for Employment	Graduates Employed in the Field	\$15,000.00 - \$20,000.00	\$20,0001.0 0 - \$25,000.00	\$25,0001.0 0 - \$30,000.00	\$30,0001.0 0 - \$35,000.00	No Salary Information Reported
2021	0	0	0	0	0	0	0
2020	0	0	0	0	0	0	0

A list of sources used to substantiate salary disclosures is available from the School. Please ask your enrollment representative for this information.

(Student Initial/Date) / / / / Initial only after you have had sufficient time to read and understand the information.

9. <u>Cost of Educational Program</u>: Estimated Total charges for the program for students completing ontime in **2021 and 2020 = .** Additional charges may be incurred if the program is not completed on-time.

> (Student Initial/Date)____/____ Initial only after you have had sufficient time to read and understand the information.

10. Federal Student Loan Debt

Calendar Year	Most recent three year cohort default rate, as reported by the United States Department of Education. ⁽¹⁾	The percentage of enrolled students in Fall 2021 & Fall 2020 receiving federal student loans to pay for this program. ⁽²⁾	The average amount of federal student loan debt of 2021 & 2020 graduates who took out federal student loans at this institution. ⁽²⁾	The percentage of graduates in 2021 & 2020 who took out federal student loans to pay for this program. (2)
2021	1.4% (FY2019)	0%	\$11,745 (2021) All Undergraduate	0%
2020	2020 1.4% (FY2019)		\$10,332 (2020) All Undergraduate	0%

- (1) The percentage of students who defaulted on their federal student loans is called the Cohort Default Rate (CDR). It shows the percentage of this school's students who were more than 270 days (9 months) behind on their federal student loans within three years of when the first payment was due. This is the most recent CDR reported by the U.S. Department of Education.
- (2) Calculation and data are derived from NCES-IPEDS as reported in the Student Financial Aid Component in the Fall 2020 and Fall 2021 collections, Group 1 (All Undergraduates).

This fact sheet is filed with the Bureau for Private Postsecondary Education. Regardless of any information you may have relating to completion rates, placement rates, starting salaries, or license exam passage rates, this fact sheet contains the information as calculated pursuant to state law.

Revision Date: May 1, 2019 *Certificate - CLW* Any questions a student may have regarding this fact sheet that have not been satisfactorily answered by the institution may be directed to the Bureau for Private Postsecondary Education at 1747 N. Market Blvd, Suite 225, Sacramento, CA 95834, <u>www.bppe.ca.gov</u>., toll-free telephone number 888-370-7589 or by fax (916) 263-1897.

STUDENT NAME - PRINT

STUDENT e-SIGNATURE

DATE

SCHOOL OFFICIAL e-SIGNATURE

DATE

Definitions

- "Number of Students Who Began the Program" means the number of students who began a program who were scheduled to complete the program within 100% of the published program length within the reporting calendar year and excludes all students who cancelled during the cancellation period.
- "Students Available for Graduation" is the number of students who began the program minus the number of students who have died, been incarcerated, or been called to active military duty.
- "Number of On-time Graduates" is the number of students who completed the program within 100% of the published program length within the reporting calendar year.
- "On-time Completion Rate" is the number of on-time graduates divided by the number of students available for graduation.
- "150% Graduates" is the number of students who completed the program within 150% of the program length (includes on-time graduates).
- "150% Completion Rate" is the number of students who completed the program in the reported calendar year within 150% of the published program length, including on-time graduates, divided by the number of students available for graduation.
- "Graduates Available for Employment" means the number of graduates minus the number of graduates unavailable for employment.
- "Graduates Unavailable for Employment" means the graduates who, after graduation, die, become incarcerated, are called to active military duty, are international students that leave the United States or do not have a visa allowing employment in the United States, or are continuing their education in an accredited or bureau-approved postsecondary institution.
- "Graduates Employed in the Field" means graduates who beginning within six months after a student completes the applicable educational program are gainfully employed, whose employment has been reported, and for whom the institution has documented verification of employment. For occupations for which the state requires passing an examination, the six months period begins after the announcement of the examination results for the first examination available after a student completes an applicable educational program.
- "Placement Rate Employed in the Field" is calculated by dividing the number of graduates gainfully employed in the field by the number of graduates available for employment.

- "Number of Graduates Taking Exam" is the number of graduates who took the first available exam in the reported calendar year.
- "First Available Exam Date" is the date for the first available exam after a student completed a program.
- "Passage Rate" is calculated by dividing the number of graduates who passed the exam by the number of graduates who took the reported licensing exam.
- "Number Who Passed First Available Exam" is the number of graduates who took and passed the first available licensing exam after completing the program.
- "Salary" is as reported by graduate or graduate's employer.
- "No Salary Information Reported" is the number of graduates for whom, after making reasonable attempts, the school was not able to obtain salary information.

SEPARATE STATEMENT: STUDENT'S RIGHT TO WITHDRAW/CANCEL

Withdrawal and Tuition Refund Policy - A withdrawal is considered to be a complete withdrawal from the university. The date of withdrawal is the earlier of:

- The date the student notifies the university; or
- The ending date of the previous term if the student fails to register for a new term/session; or

• The date the student specifies as the date of withdrawal if this date is after the date of notification. The withdrawal can be written or verbal and sent directly to either the student's program office or communicated directly to the Registrar's Office. When a student withdraws from the university prior to the end of a term/session all incomplete courses for which the student is currently registered at the time of withdrawal will be recorded as W (withdrawn) on the student's transcript. If the withdrawal is effective at the end of the term/session, the grade as supplied by the evaluating faculty for each course will be posted to the student's transcript. A student who fails to notify Union Institute & University of withdrawal from the program is financially responsible for all tuition and fees charged for the complete term/session. Tuition is not prorated for coursework with earned academic credit. Refunds are determined by the effective date of a withdrawal. Tuition is adjusted when students withdraw completely from the program. The amount of the refund, if applicable, will be determined by the effective date of the withdrawal per the Schedule of Refunds. To view the appropriate refund and registration policies see this web page: <u>https://myunion.edu/current-</u> students/financial-resources/

Student Signature

Employee Signature:



Sacramento, CA 95834

800.861.6400 www.myunion.edu

School Performance Fact Sheet

CALENDAR YEARS 2021 and 2020

Credential/Program Level:	Master of Arts in Clinical Mental Health Counseling
Degree:	Master of Arts
Major:	Clinical Mental Health Counseling
CIP Code:	51.1508
Credits Required:	60
Program Length:	107 Weeks

1. On-Time Completion Rates (Graduation Rates): Includes data for the two calendar years prior to reporting.

Calendar Year	Number of Students Who Began Program	Students Available for Graduation	Number of On-Time Graduates	On-Time Completion Rate
2021	2	2	2	100%
2020	1	1	0	0%

(Student Initial/Date)_____/____

Initial only after you have had sufficient time

to read and understand the information.

2. Job Placement Rates (Includes data for the two calendar years prior to reporting)

Calendar Year	Number of Students Who Began Program	Number of Graduates	Graduates Available for Employment	Graduates Employed in the Field	Placement Rate % Employed in the Field
2021	2	2	2	0	0
2020	1	0	0	0	0

You may obtain from the institution a list of the employment positions determined to be in the field for which a Student received education and training. Please ask your enrollment representative for this information.

(Student Initial/Date)_____/_

Initial only after you have had sufficient time

to read and understand the information.

3. <u>Gainfully Employed Categories (Includes data for the two calendar years prior to reporting)</u> Part-Time vs. Full-Time Employment

Calendar Year	Graduates Employed in the Field 20-29 Hours Per Week	Graduates Employed in the Field at Least 30 Hours Per Week		
2021	0	0	0	
2020	0	0	0	

(Student Initial/Date)____

Initial only after you have had sufficient time to read and understand the information.



4. Single Position vs. Concurrent Aggregated Position

Calendar Year	Graduates Employed in the Field in a Single Position	Graduates Employed in the Field in Concurrent Aggregated Positions	Total Graduates Employed in the Field
2021	0	0	0
2020	0	0	0

(Student Initial/Date)

Initial only after you have had sufficient time to read and understand the information.

5. Self-Employed/Freelance Positions

Calendar Year	Graduates Employed who are Self- Employed or Working Freelance	Total Graduates Employed in the Field
2021	0	0
2020	0	0

(Student Initial/Date)_____/__

Initial only after you have had sufficient time to read and understand the information.

6. Institutional Employment

Calendar Year	Graduates Employed in the field who are Employed by the Institution, an Employer Owned by the Institution, or an Employer who Shares Ownership with the Institution.	Total Graduates Employed in the Field
2021	0	0
2020	0	0

(Student Initial/Date)_____

Initial only after you have had sufficient time

to read and understand the information.

7. License Examination Passage Rates (includes data for the two calendar years prior to reporting)



800.861.6400 www.myunion.edu

School Performance Fact Sheet

CALENDAR YEARS 2021 and 2020

** Not applicable. UI&U does not offer any programs that prepare for state registration or licensing exams. **

First Available Exam Date	Date Exam Results Announced	Total Graduates Employed in the Field	Number of Graduates in Calendar Year	Number of Graduates Taking Exam	Number Who Passed Exam	Number Who Failed Exam	Passage Rate
NA	NA	NA	NA	NA	NA	NA	NA

(Student Initial/Date)____/___ Initial only after you have had sufficient time to read and understand the information.

8. <u>Salary and Wage Information (Includes data for the two calendar years prior to reporting)</u> Annual Salary and Wages Reported for Graduates Employed in the Field

Calendar Year	Graduates Available for Employment	Graduates Employed in the Field	\$15,000.0 0 - \$20,000.0 0	0 -	\$25,0001.0 0 - \$30,000.00	0 -	No Salary Information Reported
2021	2	0	0	0	0	0	0
2020	0	0	0	0	0	0	0

A list of sources used to substantiate salary disclosures is available from the School. Please ask your enrollment representative for this information.

(Student Initial/Date)/
Initial only after you have had sufficient time
to read and understand the information.

9. <u>Cost of Educational Program</u>: Estimated Total charges for the program for students completing ontime in **2021 and 2020 = \$53,920.00.** Additional charges may be incurred if the program is not completed on-time.

> (Student Initial/Date)____/ Initial only after you have had sufficient time to read and understand the information.

10. Federal Student Loan Debt



School Performance Fact Sheet CALENDAR YEARS 2021 and 2020

Calendar Year	Calendar Year Most recent three year cohort default rate, as reported by the United States Department of Education. ⁽¹⁾		The average amount of federal student loan debt of 2021 & 2020 graduates who took out federal student loans at this institution. ⁽²⁾	The percentage of graduates in 2021 & 2020 who took out federal student loans to pay for this program. (2)	
2021	1.4% (FY2019)	100%	\$11,745 (2021) All Undergraduate	100%	
2020	1.4% (FY2019)	100%	\$10,332 (2020) All Undergraduate	0%	

- (1) The percentage of students who defaulted on their federal student loans is called the Cohort Default Rate (CDR). It shows the percentage of this school's students who were more than 270 days (9 months) behind on their federal student loans within three years of when the first payment was due. This is the most recent CDR reported by the U.S. Department of Education.
- (2) Calculation and data are derived from NCES-IPEDS as reported in the Student Financial Aid Component in the Fall 2020 and Fall 2021 collections, Group 1 (All Undergraduates).

(Student Initial/Date)____/____/ Initial only after you have had sufficient time

to read and understand the information.

This fact sheet is filed with the Bureau for Private Postsecondary Education. Regardless of any information you may have relating to completion rates, placement rates, starting salaries, or license exam passage rates, this fact sheet contains the information as calculated pursuant to state law.

Any questions a student may have regarding this fact sheet that have not been satisfactorily answered by the institution may be directed to the Bureau for Private Postsecondary Education at 1747 N. Market Blvd, Suite 225, Sacramento, CA 95834, <u>www.bppe.ca.gov</u>., toll-free telephone number 888-370-7589 or by fax (916) 263-1897.


STUDENT NAME - PRINT

STUDENT e-SIGNATURE

DATE

SCHOOL OFFICIAL e-SIGNATURE

DATE



Definitions

- "Number of Students Who Began the Program" means the number of students who began a program who were scheduled to complete the program within 100% of the published program length within the reporting calendar year and excludes all students who cancelled during the cancellation period.
- "Students Available for Graduation" is the number of students who began the program minus the number of students who have died, been incarcerated, or been called to active military duty.
- "Number of On-time Graduates" is the number of students who completed the program within 100% of the published program length within the reporting calendar year.
- "On-time Completion Rate" is the number of on-time graduates divided by the number of students available for graduation.
- "150% Graduates" is the number of students who completed the program within 150% of the program length (includes on-time graduates).
- "150% Completion Rate" is the number of students who completed the program in the reported calendar year within 150% of the published program length, including on-time graduates, divided by the number of students available for graduation.
- "Graduates Available for Employment" means the number of graduates minus the number of graduates unavailable for employment.
- "Graduates Unavailable for Employment" means the graduates who, after graduation, die, become incarcerated, are called to active military duty, are international students that leave the United States or do not have a visa allowing employment in the United States, or are continuing their education in an accredited or bureau-approved postsecondary institution.
- "Graduates Employed in the Field" means graduates who beginning within six months after a student completes the applicable educational program are gainfully employed, whose employment has been reported, and for whom the institution has documented verification of employment. For occupations for which the state requires passing an examination, the six months period begins after the



announcement of the examination results for the first examination available after a student completes an applicable educational program.

- "Placement Rate Employed in the Field" is calculated by dividing the number of graduates gainfully employed in the field by the number of graduates available for employment.
- "Number of Graduates Taking Exam" is the number of graduates who took the first available exam in the reported calendar year.
- "First Available Exam Date" is the date for the first available exam after a student completed a program.
- "Passage Rate" is calculated by dividing the number of graduates who passed the exam by the number of graduates who took the reported licensing exam.
- "Number Who Passed First Available Exam" is the number of graduates who took and passed the first available licensing exam after completing the program.
- "Salary" is as reported by graduate or graduate's employer.
- "No Salary Information Reported" is the number of graduates for whom, after making reasonable attempts, the school was not able to obtain salary information.



SEPARATE STATEMENT: STUDENT'S RIGHT TO WITHDRAW/CANCEL

Withdrawal and Tuition Refund Policy - A withdrawal is considered to be a complete withdrawal from the university. The date of withdrawal is the earlier of:

- The date the student notifies the university; or
- The ending date of the previous term if the student fails to register for a new term/session; or
- The date the student specifies as the date of withdrawal if this date is after the date of notification.

The withdrawal can be written or verbal and sent directly to either the student's program office or communicated directly to the Registrar's Office. When a student withdraws from the university prior to the end of a term/session all incomplete courses for which the student is currently registered at the time of withdrawal will be recorded as W (withdrawn) on the student's transcript. If the withdrawal is effective at the end of the term/session, the grade as supplied by the evaluating faculty for each course will be posted to the student's transcript. A student who fails to notify Union Institute & University of withdrawal from the program is financially responsible for all tuition and fees charged for the complete term/session. Tuition is not prorated for coursework with earned academic credit. Refunds are determined by the effective date of a withdrawal. Tuition is adjusted when students withdraw completely from the program. The amount of the refund, if applicable, will be determined by the effective date of the withdrawal per the Schedule of Refunds. To view the appropriate refund and registration policies see this web page: https://myunion.edu/current-students/financial-resources/



School Performance Fact Sheet CALENDAR YEARS 2020 and 2021

Credential/Program Level:	California Teacher Permit Certificate
Degree:	Certificate
Major:	California Teacher Permit
CIP Code:	19.0709
Credits Required:	28
Program Length:	40 Weeks

NEW PROGRAM: This program is new. Therefore, the number of students who graduate, the number of students who are placed, or the starting salary you can earn after finishing the educational program are unknown at this time. Information regarding general salary and placement statistics may be available from government sources or from the institution, but is not equivalent to actual performance data. CEC 94910(e), 5 CCR 74112(b)

The date the program began:	The estimated date of availability for two full years of data:
3/2/2020	12/7/2022

Student's Initial's: _____ Date: _____

Initial only after you have had sufficient time to read and understand the information

1. On-Time Completion Rates (Graduation Rates): Includes data for the two calendar years prior to reporting.

Calendar Year	Number of Students Who Began Program	Students Available for Graduation	Number of On-Time Graduates	On-Time Completion Rate	
2021	15	0	0	0%	
2020	2	0	0	0%	

(Student Initial/Date)_____/____/

Initial only after you have had sufficient time

to read and understand the information.

2. Job Placement Rates (Includes data for the two calendar years prior to reporting)

Calendar Year	Number of Students Who Began Program	Number of Graduates	Graduates Available for Employment	Graduates Employed in the Field	Placement Rate % Employed in the Field
2021	15	0	0	0	0
2020	2	0	0	0	0

You may obtain from the institution a list of the employment positions determined to be in the field for which a Student received education and training. Please ask your enrollment representative for this information.

(Student Initial/Date)_____/_____

Initial only after you have had sufficient time

to read and understand the information.

3. <u>Gainfully Employed Categories (Includes data for the two calendar years prior to reporting)</u> Part-Time vs. Full-Time Employment

Calendar Year	Graduates Employed in the Field 20-29 Hours Per Week	Graduates Employed in the Field at Least 30 Hours Per Week	Total Graduates Employed in the Field	
2021	0	0	0	
2020	0	0	0	

(Student Initial/Date)_____/_

Initial only after you have had sufficient time to read and understand the information.

Revision Date: May 1, 2019 Certificate - CTP

4. Single Position vs. Concurrent Aggregated Position

Calendar Year	Graduates Employed in the Field in a Single Position	Graduates Employed in the Field in Concurrent Aggregated Positions	Total Graduates Employed in the Field
2021	0	0	0
2020	0	0	0

(Student Initial/Date)____/___

Initial only after you have had sufficient time to read and understand the information.

5. Self-Employed/Freelance Positions

Calendar Year	Graduates Employed who are Self- Employed or Working Freelance	Total Graduates Employed in the Field		
2021	0	0		
2020	0	0		

(Student Initial/Date)_____/____

Initial only after you have had sufficient time to read and understand the information.

6. Institutional Employment

Calendar Year	Calendar Year Graduates Employed in the field who are Employed by the Institution, an Employer Owned by the Institution, or an Employer who Shares Ownership with the Institution.	
2021	0	0
2020	0	0

(Student Initial/Date)____/___ Initial only after you have had sufficient time

to read and understand the information.

7. License Examination Passage Rates (includes data for the two calendar years prior to reporting)

** Not applicable. UI&U does not offer any programs that prepare for state registration or licensing exams. **

First Available Exam Date	Date Exam Results Announced	Total Graduates Employed in the Field	Number of Graduates in Calendar Year	Number of Graduates Taking Exam	Number Who Passed Exam	Number Who Failed Exam	Passage Rate
NA	NA	NA	NA	NA	NA	NA	NA

(Student Initial/Date)____/___/ Initial only after you have had sufficient

Initial only after you have had sufficient time to read and understand the information.

8. <u>Salary and Wage Information (Includes data for the two calendar years prior to reporting)</u> Annual Salary and Wages Reported for Graduates Employed in the Field

Calendar Year	Graduates Available for Employment	Graduates Employed in the Field	\$15,000.00 - \$20,000.00	\$20,0001.0 0 - \$25,000.00	\$25,0001.0 0 - \$30,000.00	\$30,0001.0 0 - \$35,000.00	No Salary Information Reported
2021	0	0	0	0	0	0	0
2020	0	0	0	0	0	0	0

A list of sources used to substantiate salary disclosures is available from the School. Please ask your enrollment representative for this information.

(Student Initial/Date) / / / / Initial only after you have had sufficient time to read and understand the information.

9. <u>Cost of Educational Program</u>: Estimated Total charges for the program for students completing ontime in **2021 and 2020 = .** Additional charges may be incurred if the program is not completed on-time.

> (Student Initial/Date)____/____ Initial only after you have had sufficient time to read and understand the information.

10. Federal Student Loan Debt

Calendar Year	Most recent three year cohort default rate, as reported by the United States Department of Education. ⁽¹⁾	The percentage of enrolled students in Fall 2021 & Fall 2020 receiving federal student loans to pay for this program. ⁽²⁾	The average amount of federal student loan debt of 2021 & 2020 graduates who took out federal student loans at this institution. ⁽²⁾	The percentage of graduates in 2021 & 2020 who took out federal student loans to pay for this program. (2)
2021	1.4% (FY2019)	0%	\$11,745 (2021) All Undergraduate	0%
2020	1.4% (FY2019)	0%	\$10,332 (2020) All Undergraduate	0%

- (1) The percentage of students who defaulted on their federal student loans is called the Cohort Default Rate (CDR). It shows the percentage of this school's students who were more than 270 days (9 months) behind on their federal student loans within three years of when the first payment was due. This is the most recent CDR reported by the U.S. Department of Education.
- (2) Calculation and data are derived from NCES-IPEDS as reported in the Student Financial Aid Component in the Fall 2020 and Fall 2021 collections, Group 1 (All Undergraduates).

This fact sheet is filed with the Bureau for Private Postsecondary Education. Regardless of any information you may have relating to completion rates, placement rates, starting salaries, or license exam passage rates, this fact sheet contains the information as calculated pursuant to state law.

Revision Date: May 1, 2019 *Certificate - CTP* Any questions a student may have regarding this fact sheet that have not been satisfactorily answered by the institution may be directed to the Bureau for Private Postsecondary Education at 1747 N. Market Blvd, Suite 225, Sacramento, CA 95834, <u>www.bppe.ca.gov</u>., toll-free telephone number 888-370-7589 or by fax (916) 263-1897.

STUDENT NAME - PRINT

STUDENT e-SIGNATURE

DATE

SCHOOL OFFICIAL e-SIGNATURE

DATE

Definitions

- "Number of Students Who Began the Program" means the number of students who began a program who were scheduled to complete the program within 100% of the published program length within the reporting calendar year and excludes all students who cancelled during the cancellation period.
- "Students Available for Graduation" is the number of students who began the program minus the number of students who have died, been incarcerated, or been called to active military duty.
- "Number of On-time Graduates" is the number of students who completed the program within 100% of the published program length within the reporting calendar year.
- "On-time Completion Rate" is the number of on-time graduates divided by the number of students available for graduation.
- "150% Graduates" is the number of students who completed the program within 150% of the program length (includes on-time graduates).
- "150% Completion Rate" is the number of students who completed the program in the reported calendar year within 150% of the published program length, including on-time graduates, divided by the number of students available for graduation.
- "Graduates Available for Employment" means the number of graduates minus the number of graduates unavailable for employment.
- "Graduates Unavailable for Employment" means the graduates who, after graduation, die, become incarcerated, are called to active military duty, are international students that leave the United States or do not have a visa allowing employment in the United States, or are continuing their education in an accredited or bureau-approved postsecondary institution.
- "Graduates Employed in the Field" means graduates who beginning within six months after a student completes the applicable educational program are gainfully employed, whose employment has been reported, and for whom the institution has documented verification of employment. For occupations for which the state requires passing an examination, the six months period begins after the announcement of the examination results for the first examination available after a student completes an applicable educational program.
- "Placement Rate Employed in the Field" is calculated by dividing the number of graduates gainfully employed in the field by the number of graduates available for employment.

- "Number of Graduates Taking Exam" is the number of graduates who took the first available exam in the reported calendar year.
- "First Available Exam Date" is the date for the first available exam after a student completed a program.
- "Passage Rate" is calculated by dividing the number of graduates who passed the exam by the number of graduates who took the reported licensing exam.
- "Number Who Passed First Available Exam" is the number of graduates who took and passed the first available licensing exam after completing the program.
- "Salary" is as reported by graduate or graduate's employer.
- "No Salary Information Reported" is the number of graduates for whom, after making reasonable attempts, the school was not able to obtain salary information.

SEPARATE STATEMENT: STUDENT'S RIGHT TO WITHDRAW/CANCEL

Withdrawal and Tuition Refund Policy - A withdrawal is considered to be a complete withdrawal from the university. The date of withdrawal is the earlier of:

- The date the student notifies the university; or
- The ending date of the previous term if the student fails to register for a new term/session; or

• The date the student specifies as the date of withdrawal if this date is after the date of notification. The withdrawal can be written or verbal and sent directly to either the student's program office or communicated directly to the Registrar's Office. When a student withdraws from the university prior to the end of a term/session all incomplete courses for which the student is currently registered at the time of withdrawal will be recorded as W (withdrawn) on the student's transcript. If the withdrawal is effective at the end of the term/session, the grade as supplied by the evaluating faculty for each course will be posted to the student's transcript. A student who fails to notify Union Institute & University of withdrawal from the program is financially responsible for all tuition and fees charged for the complete term/session. Tuition is not prorated for coursework with earned academic credit. Refunds are determined by the effective date of a withdrawal. Tuition is adjusted when students withdraw completely from the program. The amount of the refund, if applicable, will be determined by the effective date of the withdrawal per the Schedule of Refunds. To view the appropriate refund and registration policies see this web page: <u>https://myunion.edu/current-</u> students/financial-resources/

Student Signature

Employee Signature:

Date

Date



School Performance Fact Sheet CALENDAR YEARS 2020 and 2021

Credential/Program Level:	Graduate Certificate in Social Justice
Degree:	Certificate
Major:	Social Justice
CIP Code:	30.0000
Credits Required:	18
Program Length:	32 Weeks

NEW PROGRAM: This program is new. Therefore, the number of students who graduate, the number of students who are placed, or the starting salary you can earn after finishing the educational program are unknown at this time. Information regarding general salary and placement statistics may be available from government sources or from the institution, but is not equivalent to actual performance data. CEC 94910(e), 5 CCR 74112(b)

The date the program began:	The estimated date of availability for two full years of data:
9/3/2019	4/14/2022

Student's Initial's: _____ Date: _____

Initial only after you have had sufficient time to read and understand the information

1. On-Time Completion Rates (Graduation Rates): Includes data for the two calendar years prior to reporting.

Calendar Year	Number of Students Who Began Program	Students Available for Graduation	Number of On-Time Graduates	On-Time Completion Rate
2021	1	0	0	0%
2020	0	0	0	0%

(Student Initial/Date)_____/____

Initial only after you have had sufficient time

to read and understand the information.

2. Job Placement Rates (Includes data for the two calendar years prior to reporting)

Calendar Year	Number of Students Who Began Program	Number of Graduates	Graduates Available for Employment	Graduates Employed in the Field	Placement Rate % Employed in the Field
2021	1	0	0	0	0
2020	0	0	0	0	0

You may obtain from the institution a list of the employment positions determined to be in the field for which a Student received education and training. Please ask your enrollment representative for this information.

(Student Initial/Date)_____/_____

Initial only after you have had sufficient time

to read and understand the information.

3. <u>Gainfully Employed Categories (Includes data for the two calendar years prior to reporting)</u> Part-Time vs. Full-Time Employment

Calendar Year	Graduates Employed in the Field 20-29 Hours Per Week	Graduates Employed in the Field at Least 30 Hours Per Week	Total Graduates Employed in the Field	
2021	0	0	0	
2020	0	0	0	

(Student Initial/Date)_____/_

Initial only after you have had sufficient time to read and understand the information.

to read and understand the information.

4. Single Position vs. Concurrent Aggregated Position

Calendar Year	Graduates Employed in the Field in a Single Position	Graduates Employed in the Field in Concurrent Aggregated Positions	Total Graduates Employed in the Field
2021	0	0	0
2020	0	0	0

(Student Initial/Date)____/

Initial only after you have had sufficient time to read and understand the information.

5. Self-Employed/Freelance Positions

Calendar Year	Graduates Employed who are Self- Employed or Working Freelance	Total Graduates Employed in the Field
2021	0	0
2020	0	0

(Student Initial/Date)_____/____

Initial only after you have had sufficient time to read and understand the information.

6. Institutional Employment

Calendar Year	Graduates Employed in the field who are Employed by the Institution, an Employer Owned by the Institution, or an Employer who Shares Ownership with the Institution.	Total Graduates Employed in the Field
2021	0	0
2020	0	0

(Student Initial/Date)____/____ Initial only after you have had sufficient time

to read and understand the information.

7. License Examination Passage Rates (includes data for the two calendar years prior to reporting)

** Not applicable. UI&U does not offer any programs that prepare for state registration or licensing exams. **

First Available Exam Date	Date Exam Results Announced	Total Graduates Employed in the Field	Number of Graduates in Calendar Year	Number of Graduates Taking Exam	Number Who Passed Exam	Number Who Failed Exam	Passage Rate
NA	NA	NA	NA	NA	NA	NA	NA

(Student Initial/Date)____/___ Initial only after you have had sufficient time

to read and understand the information.

Revision Date: May 1, 2019 *Certificate - CSJ*

8. <u>Salary and Wage Information (Includes data for the two calendar years prior to reporting)</u> Annual Salary and Wages Reported for Graduates Employed in the Field

Calendar Year	Graduates Available for Employment	Graduates Employed in the Field	\$15,000.00 - \$20,000.00	\$20,0001.0 0 - \$25,000.00	\$25,0001.0 0 - \$30,000.00	\$30,0001.0 0 - \$35,000.00	No Salary Information Reported
2021	0	0	0	0	0	0	0
2020	0	0	0	0	0	0	0

A list of sources used to substantiate salary disclosures is available from the School. Please ask your enrollment representative for this information.

(Student Initial/Date)____/____ Initial only after you have had sufficient time to read and understand the information.

9. <u>Cost of Educational Program</u>: Estimated Total charges for the program for students completing ontime in **2021 and 2020 = .** Additional charges may be incurred if the program is not completed on-time.

> (Student Initial/Date)____/____ Initial only after you have had sufficient time to read and understand the information.

10. Federal Student Loan Debt

Calendar Year	Most recent three year cohort default rate, as reported by the United States Department of Education. ⁽¹⁾	The percentage of enrolled students in Fall 2021 & Fall 2020 receiving federal student loans to pay for this program. ⁽²⁾	The average amount of federal student loan debt of 2021 & 2020 graduates who took out federal student loans at this institution. ⁽²⁾	The percentage of graduates in 2021 & 2020 who took out federal student loans to pay for this program. (2)
2021	1.4% (FY2019)	0%	\$11,745 (2021) All Undergraduate	0%
2020	1.4% (FY2019)	0%	\$10,332 (2020) All Undergraduate	0%

- (1) The percentage of students who defaulted on their federal student loans is called the Cohort Default Rate (CDR). It shows the percentage of this school's students who were more than 270 days (9 months) behind on their federal student loans within three years of when the first payment was due. This is the most recent CDR reported by the U.S. Department of Education.
- (2) Calculation and data are derived from NCES-IPEDS as reported in the Student Financial Aid Component in the Fall 2020 and Fall 2021 collections, Group 1 (All Undergraduates).

This fact sheet is filed with the Bureau for Private Postsecondary Education. Regardless of any information you may have relating to completion rates, placement rates, starting salaries, or license exam passage rates, this fact sheet contains the information as calculated pursuant to state law.

Revision Date: May 1, 2019 *Certificate - CSJ* Any questions a student may have regarding this fact sheet that have not been satisfactorily answered by the institution may be directed to the Bureau for Private Postsecondary Education at 1747 N. Market Blvd, Suite 225, Sacramento, CA 95834, <u>www.bppe.ca.gov</u>., toll-free telephone number 888-370-7589 or by fax (916) 263-1897.

STUDENT NAME - PRINT

STUDENT e-SIGNATURE

DATE

SCHOOL OFFICIAL e-SIGNATURE

DATE

Definitions

- "Number of Students Who Began the Program" means the number of students who began a program who were scheduled to complete the program within 100% of the published program length within the reporting calendar year and excludes all students who cancelled during the cancellation period.
- "Students Available for Graduation" is the number of students who began the program minus the number of students who have died, been incarcerated, or been called to active military duty.
- "Number of On-time Graduates" is the number of students who completed the program within 100% of the published program length within the reporting calendar year.
- "On-time Completion Rate" is the number of on-time graduates divided by the number of students available for graduation.
- "150% Graduates" is the number of students who completed the program within 150% of the program length (includes on-time graduates).
- "150% Completion Rate" is the number of students who completed the program in the reported calendar year within 150% of the published program length, including on-time graduates, divided by the number of students available for graduation.
- "Graduates Available for Employment" means the number of graduates minus the number of graduates unavailable for employment.
- "Graduates Unavailable for Employment" means the graduates who, after graduation, die, become incarcerated, are called to active military duty, are international students that leave the United States or do not have a visa allowing employment in the United States, or are continuing their education in an accredited or bureau-approved postsecondary institution.
- "Graduates Employed in the Field" means graduates who beginning within six months after a student completes the applicable educational program are gainfully employed, whose employment has been reported, and for whom the institution has documented verification of employment. For occupations for which the state requires passing an examination, the six months period begins after the announcement of the examination results for the first examination available after a student completes an applicable educational program.
- "Placement Rate Employed in the Field" is calculated by dividing the number of graduates gainfully employed in the field by the number of graduates available for employment.

- "Number of Graduates Taking Exam" is the number of graduates who took the first available exam in the reported calendar year.
- "First Available Exam Date" is the date for the first available exam after a student completed a program.
- "Passage Rate" is calculated by dividing the number of graduates who passed the exam by the number of graduates who took the reported licensing exam.
- "Number Who Passed First Available Exam" is the number of graduates who took and passed the first available licensing exam after completing the program.
- "Salary" is as reported by graduate or graduate's employer.
- "No Salary Information Reported" is the number of graduates for whom, after making reasonable attempts, the school was not able to obtain salary information.

SEPARATE STATEMENT: STUDENT'S RIGHT TO WITHDRAW/CANCEL

Withdrawal and Tuition Refund Policy - A withdrawal is considered to be a complete withdrawal from the university. The date of withdrawal is the earlier of:

- The date the student notifies the university; or
- The ending date of the previous term if the student fails to register for a new term/session; or

• The date the student specifies as the date of withdrawal if this date is after the date of notification. The withdrawal can be written or verbal and sent directly to either the student's program office or communicated directly to the Registrar's Office. When a student withdraws from the university prior to the end of a term/session all incomplete courses for which the student is currently registered at the time of withdrawal will be recorded as W (withdrawn) on the student's transcript. If the withdrawal is effective at the end of the term/session, the grade as supplied by the evaluating faculty for each course will be posted to the student's transcript. A student who fails to notify Union Institute & University of withdrawal from the program is financially responsible for all tuition and fees charged for the complete term/session. Tuition is not prorated for coursework with earned academic credit. Refunds are determined by the effective date of a withdrawal. Tuition is adjusted when students withdraw completely from the program. The amount of the refund, if applicable, will be determined by the effective date of the withdrawal per the Schedule of Refunds. To view the appropriate refund and registration policies see this web page: <u>https://myunion.edu/current-</u> students/financial-resources/

Student Signature

Employee Signature:

Date

Date



School Performance Fact Sheet CALENDAR YEARS 2020 and 2021

Credential/Program Level:	Master of Art with a major in Applied Nutrition & Dietetics - Specialization in Human Lactation Studies
Degree:	MA
Major:	Applied Nutrition & Dietetics - Specialization in Human Lactation
CIP Code:	51.3101
Credits Required:	62
Program Length:	110 Weeks

NEW PROGRAM: This program is new. Therefore, the number of students who graduate, the number of students who are placed, or the starting salary you can earn after finishing the educational program are unknown at this time. Information regarding general salary and placement statistics may be available from government sources or from the institution, but is not equivalent to actual performance data. CEC 94910(e), 5 CCR 74112(b)

The date the program began:	The estimated date of availability for two full years of data:
3/1/2021	4/9/2025

Student's Initial's: _____ Date: ___

Initial only after you have had sufficient time to read and understand the information

Calendar Year	Number of Students Who Began Program	Students Available for Graduation	Number of On-Time Graduates	On-Time Completion Rate
2021	0	0	0	0%
2020	0	0	0	0%

1. On-Time Completion Rates (Graduation Rates): Includes data for the two calendar years prior to reporting.

(Student Initial/Date)_____

Initial only after you have had sufficient time to read and understand the information.

2. Job Placement Rates (Includes data for the two calendar years prior to reporting)

Calendar Year	Number of Students Who Began Program	Number of Graduates	Graduates Available for Employment	Graduates Employed in the Field	Placement Rate % Employed in the Field
2021	0	0	0	0	0
2020	0	0	0	0	0

You may obtain from the institution a list of the employment positions determined to be in the field for which a Student received education and training. Please ask your enrollment representative for this information.

(Student Initial/Date)_____/____

Initial only after you have had sufficient time to read and understand the information.

3. <u>Gainfully Employed Categories (Includes data for the two calendar years prior to reporting)</u> <u>Part-Time vs. Full-Time Employment</u>

Calendar Year	Graduates Employed in the Field 20-29 Hours Per Week	Graduates Employed in the Field at Least 30 Hours Per Week	Total Graduates Employed in the Field
2021	0	0	0
2020	0	0	0

(Student Initial/Date)_____/__

Initial only after you have had sufficient time to read and understand the information.

4. Single Position vs. Concurrent Aggregated Position

Calendar Year	Graduates Employed in the Field in a Single Position	Graduates Employed in the Field in Concurrent Aggregated Positions	Total Graduates Employed in the Field
2021	0	0	0
2020	0	0	0

(Student Initial/Date)____/____ Initial only after you have had sufficient time

to read and understand the information.

5. <u>Self-Employed/Freelance Positions</u>

Calendar Year	Graduates Employed who are Self- Employed or Working Freelance	Total Graduates Employed in the Field
2021	0	0
2020	0	0

(Student Initial/Date)_____/___

Initial only after you have had sufficient time

to read and understand the information.

6. Institutional Employment

Calendar Year	Graduates Employed in the field who are Employed by the Institution, an Employer Owned by the Institution, or an Employer who Shares Ownership with the Institution.	Total Graduates Employed in the Field
2021	0	0
2020	0	0

(Student Initial/Date)_____/____

Initial only after you have had sufficient time

to read and understand the information.

7. License Examination Passage Rates (includes data for the two calendar years prior to reporting)

** Not applicable. UI&U does not offer any programs that prepare for state registration or licensing exams. **

First Available Exam Date	Date Exam Results Announced	Total Graduates Employed in the Field	Number of Graduates in Calendar Year	Number of Graduates Taking Exam	Number Who Passed Exam	Number Who Failed Exam	Passage Rate
NA	NA	NA	NA	NA	NA	NA	NA

(Student Initial/Date)_____/____

Initial only after you have had sufficient time

to read and understand the information.

8. <u>Salary and Wage Information (Includes data for the two calendar years prior to reporting)</u> Annual Salary and Wages Reported for Graduates Employed in the Field

Calendar Year	Graduates Available for Employment	Graduates Employed in the Field	\$15,000.00 - \$20,000.00	\$20,0001.0 0 - \$25,000.00	\$25,0001.0 0 - \$30,000.00	\$30,0001.0 0 - \$35,000.00	No Salary Information Reported
2021	0	0	0	0	0	0	0
2020	0	0	0	0	0	0	0

A list of sources used to substantiate salary disclosures is available from the School. Please ask your enrollment representative for this information.

(Student Initial/Date)_____/ Initial only after you have had sufficient time to read and understand the information.

9. **Cost of Educational Program:** Estimated Total charges for the program for students completing ontime in **2021 and 2020 = .** Additional charges may be incurred if the program is not completed on-time.

(Student Initial/Date)_____/____

Initial only after you have had sufficient time to read and understand the information.

10. Federal Student Loan Debt

Calendar Year	Most recent three year cohort default rate, as reported by the United States Department of Education. ⁽¹⁾	The percentage of enrolled students in Fall 2021 & Fall 2020 receiving federal student loans to pay for this program. ⁽²⁾	The average amount of federal student loan debt of 2021 & 2020 graduates who took out federal student loans at this institution. ⁽²⁾	The percentage of graduates in 2021 & 2020 who took out federal student loans to pay for this program. (2)
2021	1.4% (FY2019)	0%	\$11,745 (2021) All Undergraduate	0%
2020	1.4% (FY2019)	0%	\$10,332 (2020) All Undergraduate	0%

- (1) The percentage of students who defaulted on their federal student loans is called the Cohort Default Rate (CDR). It shows the percentage of this school's students who were more than 270 days (9 months) behind on their federal student loans within three years of when the first payment was due. This is the most recent CDR reported by the U.S. Department of Education.
- (2) Calculation and data are derived from NCES-IPEDS as reported in the Student Financial Aid Component in the Fall 2020 and Fall 2021 collections, Group 1 (All Undergraduates).

 This fact sheet is filed with the Bureau for Private Postsecondary Education. Regardless of any information you may have relating to completion rates, placement rates, starting salaries, or license exam passage rates, this fact sheet contains the information as calculated pursuant to state law.

Any questions a student may have regarding this fact sheet that have not been satisfactorily answered by the institution may be directed to the Bureau for Private Postsecondary Education at 1747 N. Market Blvd, Suite 225, Sacramento, CA 95834, <u>www.bppe.ca.gov</u>., toll-free telephone number 888-370-7589 or by fax (916) 263-1897.

STUDENT NAME - PRINT

STUDENT e-SIGNATURE

DATE

SCHOOL OFFICIAL e-SIGNATURE

DATE

Definitions

- "Number of Students Who Began the Program" means the number of students who began a program who were scheduled to complete the program within 100% of the published program length within the reporting calendar year and excludes all students who cancelled during the cancellation period.
- "Students Available for Graduation" is the number of students who began the program minus the number of students who have died, been incarcerated, or been called to active military duty.
- "Number of On-time Graduates" is the number of students who completed the program within 100% of the published program length within the reporting calendar year.
- "On-time Completion Rate" is the number of on-time graduates divided by the number of students available for graduation.
- "150% Graduates" is the number of students who completed the program within 150% of the program length (includes on-time graduates).
- "150% Completion Rate" is the number of students who completed the program in the reported calendar year within 150% of the published program length, including on-time graduates, divided by the number of students available for graduation.
- "Graduates Available for Employment" means the number of graduates minus the number of graduates unavailable for employment.
- "Graduates Unavailable for Employment" means the graduates who, after graduation, die, become incarcerated, are called to active military duty, are international students that leave the United States or do not have a visa allowing employment in the United States, or are continuing their education in an accredited or bureau-approved postsecondary institution.
- "Graduates Employed in the Field" means graduates who beginning within six months after a student completes the applicable educational program are gainfully employed, whose employment has been reported, and for whom the institution has documented verification of employment. For occupations for which the state requires passing an examination, the six months period begins after the announcement of the examination results for the first examination available after a student completes an applicable educational program.
- "Placement Rate Employed in the Field" is calculated by dividing the number of graduates gainfully employed in the field by the number of graduates available for employment.

- "Number of Graduates Taking Exam" is the number of graduates who took the first available exam in the reported calendar year.
- "First Available Exam Date" is the date for the first available exam after a student completed a program.
- "Passage Rate" is calculated by dividing the number of graduates who passed the exam by the number of graduates who took the reported licensing exam.
- "Number Who Passed First Available Exam" is the number of graduates who took and passed the first available licensing exam after completing the program.
- "Salary" is as reported by graduate or graduate's employer.
- "No Salary Information Reported" is the number of graduates for whom, after making reasonable attempts, the school was not able to obtain salary information.

SEPARATE STATEMENT: STUDENT'S RIGHT TO WITHDRAW/CANCEL

Withdrawal and Tuition Refund Policy - A withdrawal is considered to be a complete withdrawal from the university. The date of withdrawal is the earlier of:

- The date the student notifies the university; or
- The ending date of the previous term if the student fails to register for a new term/session; or

• The date the student specifies as the date of withdrawal if this date is after the date of notification. The withdrawal can be written or verbal and sent directly to either the student's program office or communicated directly to the Registrar's Office. When a student withdraws from the university prior to the end of a term/session all incomplete courses for which the student is currently registered at the time of withdrawal will be recorded as W (withdrawn) on the student's transcript. If the withdrawal is effective at the end of the term/session, the grade as supplied by the evaluating faculty for each course will be posted to the student's transcript. A student who fails to notify Union Institute & University of withdrawal from the program is financially responsible for all tuition and fees charged for the complete term/session. Tuition is not prorated for coursework with earned academic credit. Refunds are determined by the effective date of a withdrawal. Tuition is adjusted when students withdraw completely from the program. The amount of the refund, if applicable, will be determined by the effective date of the withdrawal per the Schedule of Refunds. To view the appropriate refund and registration policies see this web page: <u>https://myunion.edu/current-</u> students/financial-resources/

Student Signature

Employee Signature:

Date



School Performance Fact Sheet CALENDAR YEARS 2020 and 2021

Credential/Program Level:	Master of Arts with majors in Applied Nutrition & Dietetics
Degree:	MA
Major:	Applied Nutrition & Dietetics
CIP Code:	24.0101
Credits Required:	47
Program Length:	84 Weeks

NEW PROGRAM: This program is new. Therefore, the number of students who graduate, the number of students who are placed, or the starting salary you can earn after finishing the educational program are unknown at this time. Information regarding general salary and placement statistics may be available from government sources or from the institution, but is not equivalent to actual performance data. CEC 94910(e), 5 CCR 74112(b)

The date the program began:	The estimated date of availability for two full years of data:
8/31/2020	4/10/2024

Student's Initial's: _____ Date: _____

Initial only after you have had sufficient time to read and understand the information

1. On-Time Completion Rates (Graduation Rates): Includes data for the two calendar years prior to reporting.

Calendar Year	Number of Students Who Began Program	Students Available for Graduation	Number of On-Time Graduates	On-Time Completion Rate
2021	0	0	0	0%
2020	0	0	0	0%

(Student Initial/Date)_____/____

Initial only after you have had sufficient time

to read and understand the information.

2. Job Placement Rates (Includes data for the two calendar years prior to reporting)

Calendar Year	Number of Students Who Began Program	Number of Graduates	Graduates Available for Employment	Graduates Employed in the Field	Placement Rate % Employed in the Field
2021	0	0	0	0	0
2020	0	0	0	0	0

You may obtain from the institution a list of the employment positions determined to be in the field for which a Student received education and training. Please ask your enrollment representative for this information.

(Student Initial/Date)_____/____

Initial only after you have had sufficient time

to read and understand the information.

3. <u>Gainfully Employed Categories (Includes data for the two calendar years prior to reporting)</u> Part-Time vs. Full-Time Employment

Calendar Year	Graduates Employed in the Field 20-29 Hours Per Week	Graduates Employed in the Field at Least 30 Hours Per Week	Total Graduates Employed in the Field	
2021	0	0	0	
2020	0	0	0	

(Student Initial/Date)_____/_

Initial only after you have had sufficient time to read and understand the information.

to read and understand the information.

4. Single Position vs. Concurrent Aggregated Position

Calendar Year	Graduates Employed in the Field in a Single Position	Graduates Employed in the Field in Concurrent Aggregated Positions	Total Graduates Employed in the Field
2021	0	0	0
2020	0	0	0

(Student Initial/Date)____/

Initial only after you have had sufficient time to read and understand the information.

5. Self-Employed/Freelance Positions

Calendar Year	Graduates Employed who are Self- Employed or Working Freelance	Total Graduates Employed in the Field
2021	0	0
2020	0	0

(Student Initial/Date)_____/____

Initial only after you have had sufficient time to read and understand the information.

6. Institutional Employment

Calendar Year	Graduates Employed in the field who are Employed by the Institution, an Employer Owned by the Institution, or an Employer who Shares Ownership with the Institution.	Total Graduates Employed in the Field
2021	0	0
2020	0	0

(Student Initial/Date)____/___ Initial only after you have had sufficient time

to read and understand the information.

7. License Examination Passage Rates (includes data for the two calendar years prior to reporting)

** Not applicable. UI&U does not offer any programs that prepare for state registration or licensing exams. **

First Available Exam Date	Date Exam Results Announced	Total Graduates Employed in the Field	Number of Graduates in Calendar Year	Number of Graduates Taking Exam	Number Who Passed Exam	Number Who Failed Exam	Passage Rate
NA	NA	NA	NA	NA	NA	NA	NA

(Student Initial/Date)____/____ Initial only after you have had sufficient time

to read and understand the information.

8. <u>Salary and Wage Information (Includes data for the two calendar years prior to reporting)</u> Annual Salary and Wages Reported for Graduates Employed in the Field

Calendar Year	Graduates Available for Employment	Graduates Employed in the Field	\$15,000.00 - \$20,000.00	\$20,0001.0 0 - \$25,000.00	\$25,0001.0 0 - \$30,000.00	\$30,0001.0 0 - \$35,000.00	No Salary Information Reported
2021	0	0	0	0	0	0	0
2020	0	0	0	0	0	0	0

A list of sources used to substantiate salary disclosures is available from the School. Please ask your enrollment representative for this information.

(Student Initial/Date) / / / / Initial only after you have had sufficient time to read and understand the information.

9. <u>Cost of Educational Program</u>: Estimated Total charges for the program for students completing ontime in **2021 and 2020 = .** Additional charges may be incurred if the program is not completed on-time.

> (Student Initial/Date)____/____ Initial only after you have had sufficient time to read and understand the information.

10. Federal Student Loan Debt

Calendar Year	Most recent three year cohort default rate, as reported by the United States Department of Education. ⁽¹⁾	The percentage of enrolled students in Fall 2021 & Fall 2020 receiving federal student loans to pay for this program. ⁽²⁾	The average amount of federal student loan debt of 2021 & 2020 graduates who took out federal student loans at this institution. ⁽²⁾	The percentage of graduates in 2021 & 2020 who took out federal student loans to pay for this program. (2)
2021	1.4% (FY2019)	0%	\$11,745 (2021) All Undergraduate	0%
2020	1.4% (FY2019)	0%	\$10,332 (2020) All Undergraduate	0%

- (1) The percentage of students who defaulted on their federal student loans is called the Cohort Default Rate (CDR). It shows the percentage of this school's students who were more than 270 days (9 months) behind on their federal student loans within three years of when the first payment was due. This is the most recent CDR reported by the U.S. Department of Education.
- (2) Calculation and data are derived from NCES-IPEDS as reported in the Student Financial Aid Component in the Fall 2020 and Fall 2021 collections, Group 1 (All Undergraduates).

(Student Initial/Date)____/___ Initial only after you have had sufficient time

to read and understand the information.

This fact sheet is filed with the Bureau for Private Postsecondary Education. Regardless of any information you may have relating to completion rates, placement rates, starting salaries, or license exam passage rates, this fact sheet contains the information as calculated pursuant to state law.

Any questions a student may have regarding this fact sheet that have not been satisfactorily answered by the institution may be directed to the Bureau for Private Postsecondary Education at 1747 N. Market Blvd, Suite 225, Sacramento, CA 95834, <u>www.bppe.ca.gov</u>., toll-free telephone number 888-370-7589 or by fax (916) 263-1897.

STUDENT NAME - PRINT

STUDENT e-SIGNATURE

DATE

SCHOOL OFFICIAL e-SIGNATURE

DATE

Definitions

- "Number of Students Who Began the Program" means the number of students who began a program who were scheduled to complete the program within 100% of the published program length within the reporting calendar year and excludes all students who cancelled during the cancellation period.
- "Students Available for Graduation" is the number of students who began the program minus the number of students who have died, been incarcerated, or been called to active military duty.
- "Number of On-time Graduates" is the number of students who completed the program within 100% of the published program length within the reporting calendar year.
- "On-time Completion Rate" is the number of on-time graduates divided by the number of students available for graduation.
- "150% Graduates" is the number of students who completed the program within 150% of the program length (includes on-time graduates).
- "150% Completion Rate" is the number of students who completed the program in the reported calendar year within 150% of the published program length, including on-time graduates, divided by the number of students available for graduation.
- "Graduates Available for Employment" means the number of graduates minus the number of graduates unavailable for employment.
- "Graduates Unavailable for Employment" means the graduates who, after graduation, die, become incarcerated, are called to active military duty, are international students that leave the United States or do not have a visa allowing employment in the United States, or are continuing their education in an accredited or bureau-approved postsecondary institution.
- "Graduates Employed in the Field" means graduates who beginning within six months after a student completes the applicable educational program are gainfully employed, whose employment has been reported, and for whom the institution has documented verification of employment. For occupations for which the state requires passing an examination, the six months period begins after the announcement of the examination results for the first examination available after a student completes an applicable educational program.
- "Placement Rate Employed in the Field" is calculated by dividing the number of graduates gainfully employed in the field by the number of graduates available for employment.

- "Number of Graduates Taking Exam" is the number of graduates who took the first available exam in the reported calendar year.
- "First Available Exam Date" is the date for the first available exam after a student completed a program.
- "Passage Rate" is calculated by dividing the number of graduates who passed the exam by the number of graduates who took the reported licensing exam.
- "Number Who Passed First Available Exam" is the number of graduates who took and passed the first available licensing exam after completing the program.
- "Salary" is as reported by graduate or graduate's employer.
- "No Salary Information Reported" is the number of graduates for whom, after making reasonable attempts, the school was not able to obtain salary information.

SEPARATE STATEMENT: STUDENT'S RIGHT TO WITHDRAW/CANCEL

Withdrawal and Tuition Refund Policy - A withdrawal is considered to be a complete withdrawal from the university. The date of withdrawal is the earlier of:

- The date the student notifies the university; or
- The ending date of the previous term if the student fails to register for a new term/session; or

• The date the student specifies as the date of withdrawal if this date is after the date of notification. The withdrawal can be written or verbal and sent directly to either the student's program office or communicated directly to the Registrar's Office. When a student withdraws from the university prior to the end of a term/session all incomplete courses for which the student is currently registered at the time of withdrawal will be recorded as W (withdrawn) on the student's transcript. If the withdrawal is effective at the end of the term/session, the grade as supplied by the evaluating faculty for each course will be posted to the student's transcript. A student who fails to notify Union Institute & University of withdrawal from the program is financially responsible for all tuition and fees charged for the complete term/session. Tuition is not prorated for coursework with earned academic credit. Refunds are determined by the effective date of a withdrawal. Tuition is adjusted when students withdraw completely from the program. The amount of the refund, if applicable, will be determined by the effective date of the withdrawal per the Schedule of Refunds. To view the appropriate refund and registration policies see this web page: <u>https://myunion.edu/current-</u> students/financial-resources/

Student Signature

Employee Signature:

Date

Date



School Performance Fact Sheet CALENDAR YEARS 2020 and 2021

Credential/Program Level:	Doctor of Education with majors in Educational Leadership (Pre K-12) and Higher Education.		
Degree:	Ed.D.		
Major:	Educational Leadership (Pre K-12) and Higher Education.		
CIP Code:	13.0406/13.0401		
Credits Required:	66		
Program Length:	117 Weeks		

NEW PROGRAM: This program is new. Therefore, the number of students who graduate, the number of students who are placed, or the starting salary you can earn after finishing the educational program are unknown at this time. Information regarding general salary and placement statistics may be available from government sources or from the institution, but is not equivalent to actual performance data. CEC 94910(e), 5 CCR 74112(b)

The date the program began:	The estimated date of availability for two full years of data:
3/1/2021	5/28/2025

Student's Initial's: _____ Date: _____

Initial only after you have had sufficient time to read and understand the information

1. On-Time Completion Rates (Graduation Rates): Includes data for the two calendar years prior to reporting.

Calendar Year	Number of Students Who Began Program	Students Available for Graduation	Number of On-Time Graduates	On-Time Completion Rate
2021	0	0	0	0%
2020	0	0	0	0%

(Student Initial/Date)_____/____

Initial only after you have had sufficient time

to read and understand the information.

2. Job Placement Rates (Includes data for the two calendar years prior to reporting)

Calendar Year	Number of Students Who Began Program	Number of Graduates	Graduates Available for Employment	Graduates Employed in the Field	Placement Rate % Employed in the Field
2021	0	0	0	0	0
2020	0	0	0	0	0

You may obtain from the institution a list of the employment positions determined to be in the field for which a Student received education and training. Please ask your enrollment representative for this information.

(Student Initial/Date)_____/____

Initial only after you have had sufficient time

to read and understand the information.

3. <u>Gainfully Employed Categories (Includes data for the two calendar years prior to reporting)</u> Part-Time vs. Full-Time Employment

Calendar Year	Graduates Employed in the Field 20-29 Hours Per Week	Graduates Employed in the Field at Least 30 Hours Per Week	Total Graduates Employed in the Field
2021	0	0	0
2020	0	0	0

(Student Initial/Date)_____/_

Initial only after you have had sufficient time to read and understand the information.

to read and understand the information.

4. Single Position vs. Concurrent Aggregated Position

Calendar Year	Graduates Employed in the Field in a Single Position	Graduates Employed in the Field in Concurrent Aggregated Positions	Total Graduates Employed in the Field
2021	0	0	0
2020	0	0	0

(Student Initial/Date)____/

Initial only after you have had sufficient time to read and understand the information.

5. Self-Employed/Freelance Positions

Calendar Year	Graduates Employed who are Self- Employed or Working Freelance	Total Graduates Employed in the Field
2021	0	0
2020	0	0

(Student Initial/Date)_____/____

Initial only after you have had sufficient time to read and understand the information.

6. Institutional Employment

Calendar Year	Graduates Employed in the field who are Employed by the Institution, an Employer Owned by the Institution, or an Employer who Shares Ownership with the Institution.	Total Graduates Employed in the Field
2021	0	0
2020	0	0

(Student Initial/Date)____/____ Initial only after you have had sufficient time

to read and understand the information.

7. License Examination Passage Rates (includes data for the two calendar years prior to reporting)

** Not applicable. UI&U does not offer any programs that prepare for state registration or licensing exams. **

First Available Exam Date	Date Exam Results Announced	Total Graduates Employed in the Field	Number of Graduates in Calendar Year	Number of Graduates Taking Exam	Number Who Passed Exam	Number Who Failed Exam	Passage Rate
NA	NA	NA	NA	NA	NA	NA	NA

(Student Initial/Date)____/___ Initial only after you have had sufficie

Initial only after you have had sufficient time to read and understand the information.

8. <u>Salary and Wage Information (Includes data for the two calendar years prior to reporting)</u> Annual Salary and Wages Reported for Graduates Employed in the Field

Calendar Year	Graduates Available for Employment	Graduates Employed in the Field	\$15,000.00 - \$20,000.00	\$20,0001.0 0 - \$25,000.00	\$25,0001.0 0 - \$30,000.00	\$30,0001.0 0 - \$35,000.00	No Salary Information Reported
2021	0	0	0	0	0	0	0
2020	0	0	0	0	0	0	0

A list of sources used to substantiate salary disclosures is available from the School. Please ask your enrollment representative for this information.

(Student Initial/Date) / / / / Initial only after you have had sufficient time to read and understand the information.

9. <u>Cost of Educational Program</u>: Estimated Total charges for the program for students completing ontime in **2021 and 2020 = .** Additional charges may be incurred if the program is not completed on-time.

> (Student Initial/Date)____/____ Initial only after you have had sufficient time to read and understand the information.

10. Federal Student Loan Debt

Calendar Year	Most recent three year cohort default rate, as reported by the United States Department of Education. ⁽¹⁾	The percentage of enrolled students in Fall 2021 & Fall 2020 receiving federal student loans to pay for this program. ⁽²⁾	The average amount of federal student loan debt of 2021 & 2020 graduates who took out federal student loans at this institution. ⁽²⁾	The percentage of graduates in 2021 & 2020 who took out federal student loans to pay for this program. (2)
2021	1.4% (FY2019)	0%	\$11,745 (2021) All Undergraduate	0%
2020	1.4% (FY2019)	0%	\$10,332 (2020) All Undergraduate	0%

- (1) The percentage of students who defaulted on their federal student loans is called the Cohort Default Rate (CDR). It shows the percentage of this school's students who were more than 270 days (9 months) behind on their federal student loans within three years of when the first payment was due. This is the most recent CDR reported by the U.S. Department of Education.
- (2) Calculation and data are derived from NCES-IPEDS as reported in the Student Financial Aid Component in the Fall 2020 and Fall 2021 collections, Group 1 (All Undergraduates).

to read and understand the information

This fact sheet is filed with the Bureau for Private Postsecondary Education. Regardless of any information you may have relating to completion rates, placement rates, starting salaries, or license exam passage rates, this fact sheet contains the information as calculated pursuant to state law.

Revision Date: May 1, 2019 Ed.D. - EDL Any questions a student may have regarding this fact sheet that have not been satisfactorily answered by the institution may be directed to the Bureau for Private Postsecondary Education at 1747 N. Market Blvd, Suite 225, Sacramento, CA 95834, <u>www.bppe.ca.gov</u>., toll-free telephone number 888-370-7589 or by fax (916) 263-1897.

STUDENT NAME - PRINT

STUDENT e-SIGNATURE

DATE

SCHOOL OFFICIAL e-SIGNATURE

DATE

Definitions

- "Number of Students Who Began the Program" means the number of students who began a program who were scheduled to complete the program within 100% of the published program length within the reporting calendar year and excludes all students who cancelled during the cancellation period.
- "Students Available for Graduation" is the number of students who began the program minus the number of students who have died, been incarcerated, or been called to active military duty.
- "Number of On-time Graduates" is the number of students who completed the program within 100% of the published program length within the reporting calendar year.
- "On-time Completion Rate" is the number of on-time graduates divided by the number of students available for graduation.
- "150% Graduates" is the number of students who completed the program within 150% of the program length (includes on-time graduates).
- "150% Completion Rate" is the number of students who completed the program in the reported calendar year within 150% of the published program length, including on-time graduates, divided by the number of students available for graduation.
- "Graduates Available for Employment" means the number of graduates minus the number of graduates unavailable for employment.
- "Graduates Unavailable for Employment" means the graduates who, after graduation, die, become incarcerated, are called to active military duty, are international students that leave the United States or do not have a visa allowing employment in the United States, or are continuing their education in an accredited or bureau-approved postsecondary institution.
- "Graduates Employed in the Field" means graduates who beginning within six months after a student completes the applicable educational program are gainfully employed, whose employment has been reported, and for whom the institution has documented verification of employment. For occupations for which the state requires passing an examination, the six months period begins after the announcement of the examination results for the first examination available after a student completes an applicable educational program.
- "Placement Rate Employed in the Field" is calculated by dividing the number of graduates gainfully employed in the field by the number of graduates available for employment.

- "Number of Graduates Taking Exam" is the number of graduates who took the first available exam in the reported calendar year.
- "First Available Exam Date" is the date for the first available exam after a student completed a program.
- "Passage Rate" is calculated by dividing the number of graduates who passed the exam by the number of graduates who took the reported licensing exam.
- "Number Who Passed First Available Exam" is the number of graduates who took and passed the first available licensing exam after completing the program.
- "Salary" is as reported by graduate or graduate's employer.
- "No Salary Information Reported" is the number of graduates for whom, after making reasonable attempts, the school was not able to obtain salary information.

SEPARATE STATEMENT: STUDENT'S RIGHT TO WITHDRAW/CANCEL

Withdrawal and Tuition Refund Policy - A withdrawal is considered to be a complete withdrawal from the university. The date of withdrawal is the earlier of:

- The date the student notifies the university; or
- The ending date of the previous term if the student fails to register for a new term/session; or

• The date the student specifies as the date of withdrawal if this date is after the date of notification. The withdrawal can be written or verbal and sent directly to either the student's program office or communicated directly to the Registrar's Office. When a student withdraws from the university prior to the end of a term/session all incomplete courses for which the student is currently registered at the time of withdrawal will be recorded as W (withdrawn) on the student's transcript. If the withdrawal is effective at the end of the term/session, the grade as supplied by the evaluating faculty for each course will be posted to the student's transcript. A student who fails to notify Union Institute & University of withdrawal from the program is financially responsible for all tuition and fees charged for the complete term/session. Tuition is not prorated for coursework with earned academic credit. Refunds are determined by the effective date of a withdrawal. Tuition is adjusted when students withdraw completely from the program. The amount of the refund, if applicable, will be determined by the effective date of the withdrawal per the Schedule of Refunds. To view the appropriate refund and registration policies see this web page: <u>https://myunion.edu/current-</u> students/financial-resources/

Student Signature

Employee Signature:

Date

Date



Sacramento, CA 95834

800.861.6400 www.myunion.edu

School Performance Fact Sheet

CALENDAR YEARS 2021 and 2020

Credential/Program Level:	Bachelor of Science with a major in Emergency Services			
Credential/Program Level.	Management			
Degree:	Bachelor of Science			
Major:	Emergency Services Management			
CIP Code:	43.0302			
Credits Required:	120			
Program Length:	160 Weeks			

1. <u>On-Time Completion Rates (Graduation Rates)</u>: Includes data for the two calendar years prior to reporting.

Calendar Year	Number of Students Who Began Program	Students Available for Graduation	Number of On-Time Graduates	On-Time Completion Rate
2021	54	54	47	87%
2020	41	41	34	83%

(Student Initial/Date)_____

Initial only after you have had sufficient time

to read and understand the information.

2. Job Placement Rates (Includes data for the two calendar years prior to reporting)

Calendar Year	Number of Students Who Began Program	Number of Graduates	Graduates Available for Employment	Graduates Employed in the Field	Placement Rate % Employed in the Field
2021	54	47	47	0	0
2020	41	34	34	0	0

You may obtain from the institution a list of the employment positions determined to be in the field for which a Student received education and training. Please ask your enrollment representative for this information.

(Student Initial/Date)_____

Initial only after you have had sufficient time to read and understand the information.

3. <u>Gainfully Employed Categories (Includes data for the two calendar years prior to reporting)</u> Part-Time vs. Full-Time Employment

Calendar Year	Graduates Employed in the Field 20-29 Hours Per Week	Graduates Employed in the Field at Least 30 Hours Per Week	Total Graduates Employed in the Field
2021	0	0	0
2020	0	0	0



CALENDAR YEARS 2021 and 2020

to read and understand the information.

4. Single Position vs. Concurrent Aggregated Position

Calendar Year	Graduates Employed in the Field in a Single Position	Graduates Employed in the Field in Concurrent Aggregated Positions	Total Graduates Employed in the Field	
2021	0	0	0	
2020	0	0	0	

(Student Initial/Date)____/____

Initial only after you have had sufficient time

to read and understand the information.

5. <u>Self-Employed/Freelance Positions</u>

Calendar Year	Graduates Employed who are Self- Employed or Working Freelance	Total Graduates Employed in the Field		
2021	0	0		
2020	0	0		

(Student Initial/Date)_____/____

Initial only after you have had sufficient time to read and understand the information.

6. Institutional Employment

Calendar Year	Graduates Employed in the field who are Employed by the Institution, an Employer Owned by the Institution, or an Employer who Shares Ownership with the Institution.	Total Graduates Employed in the Field	
2021	0	0	
2020	0	0	

(Student Initial/Date)____/____ Initial only after you have had sufficient time to read and understand the information.



School Performance Fact Sheet

CALENDAR YEARS 2021 and 2020

7. License Examination Passage Rates (includes data for the two calendar years prior to reporting)

** Not applicable. UI&U does not offer any programs that prepare for state registration or licensing exams. **

First Available Exam Date	Date Exam Results Announced	Total Graduates Employed in the Field	Number of Graduates in Calendar Year	Number of Graduates Taking Exam	Number Who Passed Exam	Number Who Failed Exam	Passage Rate
NA	NA	NA	NA	NA	NA	NA	NA

(Student Initial/Date)____/___ Initial only after you have had sufficient time to read and understand the information.

8. <u>Salary and Wage Information (Includes data for the two calendar years prior to reporting)</u> Annual Salary and Wages Reported for Graduates Employed in the Field

Calendar Year	Graduates Available for Employment	Graduates Employed in the Field	\$15,000.0 0 - \$20,000.0 0	0 -	\$25,0001.0 0 - \$30,000.00	0 -	No Salary Information Reported
2021	47	0	0	0	0	0	0
2020	34	0	0	0	0	0	0

A list of sources used to substantiate salary disclosures is available from the School. Please ask your enrollment representative for this information.

(Student Initial/Date) / Initial only after you have had sufficient time to read and understand the information.

9. <u>Cost of Educational Program</u>: Estimated Total charges for the program for students completing ontime in **2021 and 2020 = \$72,200.00**. Additional charges may be incurred if the program is not completed on-time.

> (Student Initial/Date)____/___ Initial only after you have had sufficient time to read and understand the information.



CALENDAR YEARS 2021 and 2020

10. Federal Student Loan Debt

Calendar Year	Most recent three year cohort default rate, as reported by the United States Department of Education. ⁽¹⁾	The percentage of enrolled students in Fall 2021 & Fall 2020 receiving federal student loans to pay for this program. ⁽²⁾	The average amount of federal student loan debt of 2021 & 2020 graduates who took out federal student loans at this institution. ⁽²⁾	The percentage of graduates in 2021 & 2020 who took out federal student loans to pay for this program. (2)	
2021	1.4% (FY2019)	41%	\$11,745 (2021) All Undergraduate	42%	
2020	1.4% (FY2019) 44%		\$10,332 (2020) All Undergraduate	44%	

- (1) The percentage of students who defaulted on their federal student loans is called the Cohort Default Rate (CDR). It shows the percentage of this school's students who were more than 270 days (9 months) behind on their federal student loans within three years of when the first payment was due. This is the most recent CDR reported by the U.S. Department of Education.
- (2) Calculation and data are derived from NCES-IPEDS as reported in the Student Financial Aid Component in the Fall 2020 and Fall 2021 collections, Group 1 (All Undergraduates).

(Student Initial/Date) / / Initial only after you have had sufficient time

to read and understand the information.

This fact sheet is filed with the Bureau for Private Postsecondary Education. Regardless of any information you may have relating to completion rates, placement rates, starting salaries, or license exam passage rates, this fact sheet contains the information as calculated pursuant to state law.

Any questions a student may have regarding this fact sheet that have not been satisfactorily answered by the institution may be directed to the Bureau for Private Postsecondary Education at 1747 N. Market Blvd, Suite 225, Sacramento, CA 95834, <u>www.bppe.ca.gov</u>., toll-free telephone number 888-370-7589 or by fax (916) 263-1897.


STUDENT NAME - PRINT

STUDENT e-SIGNATURE

DATE

DATE

SCHOOL OFFICIAL e-SIGNATURE



Definitions

- "Number of Students Who Began the Program" means the number of students who began a program who were scheduled to complete the program within 100% of the published program length within the reporting calendar year and excludes all students who cancelled during the cancellation period.
- "Students Available for Graduation" is the number of students who began the program minus the number of students who have died, been incarcerated, or been called to active military duty.
- "Number of On-time Graduates" is the number of students who completed the program within 100% of the published program length within the reporting calendar year.
- "On-time Completion Rate" is the number of on-time graduates divided by the number of students available for graduation.
- "150% Graduates" is the number of students who completed the program within 150% of the program length (includes on-time graduates).
- "150% Completion Rate" is the number of students who completed the program in the reported calendar year within 150% of the published program length, including on-time graduates, divided by the number of students available for graduation.
- "Graduates Available for Employment" means the number of graduates minus the number of graduates unavailable for employment.
- "Graduates Unavailable for Employment" means the graduates who, after graduation, die, become incarcerated, are called to active military duty, are international students that leave the United States or do not have a visa allowing employment in the United States, or are continuing their education in an accredited or bureau-approved postsecondary institution.
- "Graduates Employed in the Field" means graduates who beginning within six months after a student completes the applicable educational program are gainfully employed, whose employment has been reported, and for whom the institution has documented verification of employment. For occupations for which the state requires passing an examination, the six months period begins after the



announcement of the examination results for the first examination available after a student completes an applicable educational program.

- "Placement Rate Employed in the Field" is calculated by dividing the number of graduates gainfully employed in the field by the number of graduates available for employment.
- "Number of Graduates Taking Exam" is the number of graduates who took the first available exam in the reported calendar year.
- "First Available Exam Date" is the date for the first available exam after a student completed a program.
- "Passage Rate" is calculated by dividing the number of graduates who passed the exam by the number of graduates who took the reported licensing exam.
- "Number Who Passed First Available Exam" is the number of graduates who took and passed the first available licensing exam after completing the program.
- "Salary" is as reported by graduate or graduate's employer.
- "No Salary Information Reported" is the number of graduates for whom, after making reasonable attempts, the school was not able to obtain salary information.



SEPARATE STATEMENT: STUDENT'S RIGHT TO WITHDRAW/CANCEL

Withdrawal and Tuition Refund Policy - A withdrawal is considered to be a complete withdrawal from the university. The date of withdrawal is the earlier of:

- The date the student notifies the university; or
- The ending date of the previous term if the student fails to register for a new term/session; or
- The date the student specifies as the date of withdrawal if this date is after the date of notification.

The withdrawal can be written or verbal and sent directly to either the student's program office or communicated directly to the Registrar's Office. When a student withdraws from the university prior to the end of a term/session all incomplete courses for which the student is currently registered at the time of withdrawal will be recorded as W (withdrawn) on the student's transcript. If the withdrawal is effective at the end of the term/session, the grade as supplied by the evaluating faculty for each course will be posted to the student's transcript. A student who fails to notify Union Institute & University of withdrawal from the program is financially responsible for all tuition and fees charged for the complete term/session. Tuition is not prorated for coursework with earned academic credit. Refunds are determined by the effective date of a withdrawal. Tuition is adjusted when students withdraw completely from the program. The amount of the refund, if applicable, will be determined by the effective date of the withdrawal per the Schedule of Refunds. To view the appropriate refund and registration policies see this web page: https://myunion.edu/current-students/financial-resources/



School Performance Fact Sheet CALENDAR YEARS 2020 and 2021

Credential/Program Level:	Master of Science in Health Care Leadership
Degree:	MS
Major:	Health Care Leadership
CIP Code:	51.0701
Credits Required:	36
Program Length:	48 Weeks

NEW PROGRAM: This program is new. Therefore, the number of students who graduate, the number of students who are placed, or the starting salary you can earn after finishing the educational program are unknown at this time. Information regarding general salary and placement statistics may be available from government sources or from the institution, but is not equivalent to actual performance data. CEC 94910(e), 5 CCR 74112(b)

The date the program began:	The estimated date of availability for two full years of data:
9/3/2019	8/4/2022

Student's Initial's: _____ Date: _____

Initial only after you have had sufficient time to read and understand the information

1. On-Time Completion Rates (Graduation Rates): Includes data for the two calendar years prior to reporting.

Calendar Year	Number of Students Who Began Program	Students Available for Graduation	Number of On-Time Graduates	On-Time Completion Rate
2021	1	0	0	0%
2020	0	0	0	0%

(Student Initial/Date)_____/____

Initial only after you have had sufficient time

to read and understand the information.

2. Job Placement Rates (Includes data for the two calendar years prior to reporting)

Calendar Year	Number of Students Who Began Program	Number of Graduates	Graduates Available for Employment	Graduates Employed in the Field	Placement Rate % Employed in the Field
2021	1	0	0	0	0
2020	0	0	0	0	0

You may obtain from the institution a list of the employment positions determined to be in the field for which a Student received education and training. Please ask your enrollment representative for this information.

(Student Initial/Date)_____/____

Initial only after you have had sufficient time

to read and understand the information.

3. <u>Gainfully Employed Categories (Includes data for the two calendar years prior to reporting)</u> Part-Time vs. Full-Time Employment

Calendar Year	Graduates Employed in the Field 20-29 Hours Per Week	Graduates Employed in the Field at Least 30 Hours Per Week	Total Graduates Employed in the Field	
2021	0	0	0	
2020	0	0	0	

(Student Initial/Date)_____/_

Initial only after you have had sufficient time to read and understand the information.

to read and understand the information.

4. Single Position vs. Concurrent Aggregated Position

Calendar Year	Graduates Employed in the Field in a Single Position	Graduates Employed in the Field in Concurrent Aggregated Positions	Total Graduates Employed in the Field
2021	0	0	0
2020	0	0	0

(Student Initial/Date)____/___

Initial only after you have had sufficient time to read and understand the information.

5. Self-Employed/Freelance Positions

Calendar Year	Graduates Employed who are Self- Employed or Working Freelance	Total Graduates Employed in the Field
2021	0	0
2020	0	0

(Student Initial/Date)_____/____

Initial only after you have had sufficient time to read and understand the information.

6. Institutional Employment

Calendar Year	Graduates Employed in the field who are Employed by the Institution, an Employer Owned by the Institution, or an Employer who Shares Ownership with the Institution.	Total Graduates Employed in the Field
2021	0	0
2020	0	0

(Student Initial/Date)____/____ Initial only after you have had sufficient time

to read and understand the information.

7. License Examination Passage Rates (includes data for the two calendar years prior to reporting)

** Not applicable. UI&U does not offer any programs that prepare for state registration or licensing exams. **

First Available Exam Date	Date Exam Results Announced	Total Graduates Employed in the Field	Number of Graduates in Calendar Year	Number of Graduates Taking Exam	Number Who Passed Exam	Number Who Failed Exam	Passage Rate
NA	NA	NA	NA	NA	NA	NA	NA

(Student Initial/Date)____/____ Initial only after you have had sufficient time

to read and understand the information.

8. <u>Salary and Wage Information (Includes data for the two calendar years prior to reporting)</u> Annual Salary and Wages Reported for Graduates Employed in the Field

Calendar Year	Graduates Available for Employment	Graduates Employed in the Field	\$15,000.00 - \$20,000.00	\$20,0001.0 0 - \$25,000.00	\$25,0001.0 0 - \$30,000.00	\$30,0001.0 0 - \$35,000.00	No Salary Information Reported
2021	0	0	0	0	0	0	0
2020	0	0	0	0	0	0	0

A list of sources used to substantiate salary disclosures is available from the School. Please ask your enrollment representative for this information.

(Student Initial/Date)____/____ Initial only after you have had sufficient time to read and understand the information.

9. <u>Cost of Educational Program</u>: Estimated Total charges for the program for students completing ontime in **2021 and 2020 = .** Additional charges may be incurred if the program is not completed on-time.

> (Student Initial/Date)____/____ Initial only after you have had sufficient time to read and understand the information.

10. Federal Student Loan Debt

Calendar Year	Most recent three year cohort default rate, as reported by the United States Department of Education. ⁽¹⁾	The percentage of enrolled students in Fall 2021 & Fall 2020 receiving federal student loans to pay for this program. ⁽²⁾	The average amount of federal student loan debt of 2021 & 2020 graduates who took out federal student loans at this institution. ⁽²⁾	The percentage of graduates in 2021 & 2020 who took out federal student loans to pay for this program. (2)
2021	1.4% (FY2019)	0%	\$11,745 (2021) All Undergraduate	0%
2020	1.4% (FY2019)	0%	\$10,332 (2020) All Undergraduate	0%

- (1) The percentage of students who defaulted on their federal student loans is called the Cohort Default Rate (CDR). It shows the percentage of this school's students who were more than 270 days (9 months) behind on their federal student loans within three years of when the first payment was due. This is the most recent CDR reported by the U.S. Department of Education.
- (2) Calculation and data are derived from NCES-IPEDS as reported in the Student Financial Aid Component in the Fall 2020 and Fall 2021 collections, Group 1 (All Undergraduates).

This fact sheet is filed with the Bureau for Private Postsecondary Education. Regardless of any information you may have relating to completion rates, placement rates, starting salaries, or license exam passage rates, this fact sheet contains the information as calculated pursuant to state law.

Any questions a student may have regarding this fact sheet that have not been satisfactorily answered by the institution may be directed to the Bureau for Private Postsecondary Education at 1747 N. Market Blvd, Suite 225, Sacramento, CA 95834, <u>www.bppe.ca.gov</u>., toll-free telephone number 888-370-7589 or by fax (916) 263-1897.

STUDENT NAME - PRINT

STUDENT e-SIGNATURE

DATE

SCHOOL OFFICIAL e-SIGNATURE

DATE

Definitions

- "Number of Students Who Began the Program" means the number of students who began a program who were scheduled to complete the program within 100% of the published program length within the reporting calendar year and excludes all students who cancelled during the cancellation period.
- "Students Available for Graduation" is the number of students who began the program minus the number of students who have died, been incarcerated, or been called to active military duty.
- "Number of On-time Graduates" is the number of students who completed the program within 100% of the published program length within the reporting calendar year.
- "On-time Completion Rate" is the number of on-time graduates divided by the number of students available for graduation.
- "150% Graduates" is the number of students who completed the program within 150% of the program length (includes on-time graduates).
- "150% Completion Rate" is the number of students who completed the program in the reported calendar year within 150% of the published program length, including on-time graduates, divided by the number of students available for graduation.
- "Graduates Available for Employment" means the number of graduates minus the number of graduates unavailable for employment.
- "Graduates Unavailable for Employment" means the graduates who, after graduation, die, become incarcerated, are called to active military duty, are international students that leave the United States or do not have a visa allowing employment in the United States, or are continuing their education in an accredited or bureau-approved postsecondary institution.
- "Graduates Employed in the Field" means graduates who beginning within six months after a student completes the applicable educational program are gainfully employed, whose employment has been reported, and for whom the institution has documented verification of employment. For occupations for which the state requires passing an examination, the six months period begins after the announcement of the examination results for the first examination available after a student completes an applicable educational program.
- "Placement Rate Employed in the Field" is calculated by dividing the number of graduates gainfully employed in the field by the number of graduates available for employment.

- "Number of Graduates Taking Exam" is the number of graduates who took the first available exam in the reported calendar year.
- "First Available Exam Date" is the date for the first available exam after a student completed a program.
- "Passage Rate" is calculated by dividing the number of graduates who passed the exam by the number of graduates who took the reported licensing exam.
- "Number Who Passed First Available Exam" is the number of graduates who took and passed the first available licensing exam after completing the program.
- "Salary" is as reported by graduate or graduate's employer.
- "No Salary Information Reported" is the number of graduates for whom, after making reasonable attempts, the school was not able to obtain salary information.

SEPARATE STATEMENT: STUDENT'S RIGHT TO WITHDRAW/CANCEL

Withdrawal and Tuition Refund Policy - A withdrawal is considered to be a complete withdrawal from the university. The date of withdrawal is the earlier of:

- The date the student notifies the university; or
- The ending date of the previous term if the student fails to register for a new term/session; or

• The date the student specifies as the date of withdrawal if this date is after the date of notification. The withdrawal can be written or verbal and sent directly to either the student's program office or communicated directly to the Registrar's Office. When a student withdraws from the university prior to the end of a term/session all incomplete courses for which the student is currently registered at the time of withdrawal will be recorded as W (withdrawn) on the student's transcript. If the withdrawal is effective at the end of the term/session, the grade as supplied by the evaluating faculty for each course will be posted to the student's transcript. A student who fails to notify Union Institute & University of withdrawal from the program is financially responsible for all tuition and fees charged for the complete term/session. Tuition is not prorated for coursework with earned academic credit. Refunds are determined by the effective date of a withdrawal. Tuition is adjusted when students withdraw completely from the program. The amount of the refund, if applicable, will be determined by the effective date of the withdrawal per the Schedule of Refunds. To view the appropriate refund and registration policies see this web page: <u>https://myunion.edu/current-</u> students/financial-resources/

Student Signature

Employee Signature:

Date

Date



Sacramento, CA 95834

800.861.6400 www.myunion.edu

School Performance Fact Sheet

CALENDAR YEARS 2021 and 2020

Credential/Program Level:	Health Education Certificate
Degree:	Certificate
Major:	Health Education
CIP Code:	51.2207
Credits Required:	15
Program Length:	40 Weeks

1. On-Time Completion Rates (Graduation Rates): Includes data for the two calendar years prior to reporting.

Calendar Year	Number of Students Who Began Program	Students Available for Graduation	Number of On-Time Graduates	On-Time Completion Rate
2021	0	0	0	0%
2020	0	0	0	0%

(Student Initial/Date)_____/____

Initial only after you have had sufficient time

to read and understand the information.

2. Job Placement Rates (Includes data for the two calendar years prior to reporting)

Calendar Year	Number of Students Who Began Program	Number of Graduates	Graduates Available for Employment	Graduates Employed in the Field	Placement Rate % Employed in the Field
2021	0	0	0	0	0
2020	0	0	0	0	0

You may obtain from the institution a list of the employment positions determined to be in the field for which a Student received education and training. Please ask your enrollment representative for this information.

(Student Initial/Date)_____/_

Initial only after you have had sufficient time

to read and understand the information.

3. <u>Gainfully Employed Categories (Includes data for the two calendar years prior to reporting)</u> Part-Time vs. Full-Time Employment

Calendar Year	Graduates Employed in the Field 20-29 Hours Per Week	Graduates Employed in the Field at Least 30 Hours Per Week	Total Graduates Employed in the Field		
2021	0	0	0		
2020	0	0	0		

(Student Initial/Date)____

Initial only after you have had sufficient time to read and understand the information.



4. Single Position vs. Concurrent Aggregated Position

Calendar Year	Graduates Employed in the Field in a Single Position	Graduates Employed in the Field in Concurrent Aggregated Positions	Total Graduates Employed in the Field
2021	0	0	0
2020	0	0	0

(Student Initial/Date)

Initial only after you have had sufficient time to read and understand the information.

5. Self-Employed/Freelance Positions

Calendar Year	Graduates Employed who are Self- Employed or Working Freelance	Total Graduates Employed in the Field	
2021	0	0	
2020	0	0	

(Student Initial/Date)_____/__

Initial only after you have had sufficient time to read and understand the information.

6. Institutional Employment

Calendar Year	Graduates Employed in the field who are Employed by the Institution, an Employer Owned by the Institution, or an Employer who Shares Ownership with the Institution.	Total Graduates Employed in the Field
2021	0	0
2020	0	0

(Student Initial/Date)_____

Initial only after you have had sufficient time

to read and understand the information.

7. License Examination Passage Rates (includes data for the two calendar years prior to reporting)



800.861.6400 www.myunion.edu

School Performance Fact Sheet

CALENDAR YEARS 2021 and 2020

** Not applicable. UI&U does not offer any programs that prepare for state registration or licensing exams. **

First Available Exam Date	Date Exam Results Announced	Total Graduates Employed in the Field	Number of Graduates in Calendar Year	Number of Graduates Taking Exam	Number Who Passed Exam	Number Who Failed Exam	Passage Rate
NA	NA	NA	NA	NA	NA	NA	NA

(Student Initial/Date)____/___ Initial only after you have had sufficient time to read and understand the information.

8. <u>Salary and Wage Information (Includes data for the two calendar years prior to reporting)</u> Annual Salary and Wages Reported for Graduates Employed in the Field

Calendar Year	Graduates Available for Employment	Graduates Employed in the Field	\$15,000.0 0 - \$20,000.0 0	0 -	\$25,0001.0 0 - \$30,000.00	0 -	No Salary Information Reported
2021	0	0	0	0	0	0	0
2020	0	0	0	0	0	0	0

A list of sources used to substantiate salary disclosures is available from the School. Please ask your enrollment representative for this information.

(Student Initial/Date)/
Initial only after you have had sufficient time
to read and understand the information.

9. <u>Cost of Educational Program</u>: Estimated Total charges for the program for students completing ontime in **2021 and 2020 = \$8,964.00**. Additional charges may be incurred if the program is not completed on-time.

> (Student Initial/Date)____/___ Initial only after you have had sufficient time to read and understand the information.

10. Federal Student Loan Debt



School Performance Fact Sheet CALENDAR YEARS 2021 and 2020

Calendar Year	Most recent three year cohort default rate, as reported by the United States Department of Education. ⁽¹⁾	The percentage of enrolled students in Fall 2021 & Fall 2020 receiving federal student loans to pay for this program. ⁽²⁾	The average amount of federal student loan debt of 2021 & 2020 graduates who took out federal student loans at this institution. ⁽²⁾	The percentage of graduates in 2021 & 2020 who took out federal student loans to pay for this program. (2)
2021	1.4% (FY2019)	0%	\$11,745 (2021) All Undergraduate	0%
2020	1.4% (FY2019)	0%	\$10,332 (2020) All Undergraduate	0%

- (1) The percentage of students who defaulted on their federal student loans is called the Cohort Default Rate (CDR). It shows the percentage of this school's students who were more than 270 days (9 months) behind on their federal student loans within three years of when the first payment was due. This is the most recent CDR reported by the U.S. Department of Education.
- (2) Calculation and data are derived from NCES-IPEDS as reported in the Student Financial Aid Component in the Fall 2020 and Fall 2021 collections, Group 1 (All Undergraduates).

(Student Initial/Date)____/____/ Initial only after you have had sufficient time

to read and understand the information.

This fact sheet is filed with the Bureau for Private Postsecondary Education. Regardless of any information you may have relating to completion rates, placement rates, starting salaries, or license exam passage rates, this fact sheet contains the information as calculated pursuant to state law.

Any questions a student may have regarding this fact sheet that have not been satisfactorily answered by the institution may be directed to the Bureau for Private Postsecondary Education at 1747 N. Market Blvd, Suite 225, Sacramento, CA 95834, <u>www.bppe.ca.gov</u>., toll-free telephone number 888-370-7589 or by fax (916) 263-1897.


STUDENT NAME - PRINT

STUDENT e-SIGNATURE

DATE

SCHOOL OFFICIAL e-SIGNATURE

DATE



Definitions

- "Number of Students Who Began the Program" means the number of students who began a program who were scheduled to complete the program within 100% of the published program length within the reporting calendar year and excludes all students who cancelled during the cancellation period.
- "Students Available for Graduation" is the number of students who began the program minus the number of students who have died, been incarcerated, or been called to active military duty.
- "Number of On-time Graduates" is the number of students who completed the program within 100% of the published program length within the reporting calendar year.
- "On-time Completion Rate" is the number of on-time graduates divided by the number of students available for graduation.
- "150% Graduates" is the number of students who completed the program within 150% of the program length (includes on-time graduates).
- "150% Completion Rate" is the number of students who completed the program in the reported calendar year within 150% of the published program length, including on-time graduates, divided by the number of students available for graduation.
- "Graduates Available for Employment" means the number of graduates minus the number of graduates unavailable for employment.
- "Graduates Unavailable for Employment" means the graduates who, after graduation, die, become incarcerated, are called to active military duty, are international students that leave the United States or do not have a visa allowing employment in the United States, or are continuing their education in an accredited or bureau-approved postsecondary institution.
- "Graduates Employed in the Field" means graduates who beginning within six months after a student completes the applicable educational program are gainfully employed, whose employment has been reported, and for whom the institution has documented verification of employment. For occupations for which the state requires passing an examination, the six months period begins after the



announcement of the examination results for the first examination available after a student completes an applicable educational program.

- "Placement Rate Employed in the Field" is calculated by dividing the number of graduates gainfully employed in the field by the number of graduates available for employment.
- "Number of Graduates Taking Exam" is the number of graduates who took the first available exam in the reported calendar year.
- "First Available Exam Date" is the date for the first available exam after a student completed a program.
- "Passage Rate" is calculated by dividing the number of graduates who passed the exam by the number of graduates who took the reported licensing exam.
- "Number Who Passed First Available Exam" is the number of graduates who took and passed the first available licensing exam after completing the program.
- "Salary" is as reported by graduate or graduate's employer.
- "No Salary Information Reported" is the number of graduates for whom, after making reasonable attempts, the school was not able to obtain salary information.



SEPARATE STATEMENT: STUDENT'S RIGHT TO WITHDRAW/CANCEL

Withdrawal and Tuition Refund Policy - A withdrawal is considered to be a complete withdrawal from the university. The date of withdrawal is the earlier of:

- The date the student notifies the university; or
- The ending date of the previous term if the student fails to register for a new term/session; or
- The date the student specifies as the date of withdrawal if this date is after the date of notification.

The withdrawal can be written or verbal and sent directly to either the student's program office or communicated directly to the Registrar's Office. When a student withdraws from the university prior to the end of a term/session all incomplete courses for which the student is currently registered at the time of withdrawal will be recorded as W (withdrawn) on the student's transcript. If the withdrawal is effective at the end of the term/session, the grade as supplied by the evaluating faculty for each course will be posted to the student's transcript. A student who fails to notify Union Institute & University of withdrawal from the program is financially responsible for all tuition and fees charged for the complete term/session. Tuition is not prorated for coursework with earned academic credit. Refunds are determined by the effective date of a withdrawal. Tuition is adjusted when students withdraw completely from the program. The amount of the refund, if applicable, will be determined by the effective date of the withdrawal per the Schedule of Refunds. To view the appropriate refund and registration policies see this web page: https://myunion.edu/current-students/financial-resources/



Sacramento, CA 95834

800.861.6400 www.myunion.edu

School Performance Fact Sheet

CALENDAR YEARS 2021 and 2020

Credential/Program Level:	Master of Arts with a major in Health & Wellness
Degree:	Master of Arts
Major:	Health & Wellness
CIP Code:	24.0101
Credits Required:	36
Program Length:	64 Weeks

1. On-Time Completion Rates (Graduation Rates): Includes data for the two calendar years prior to reporting.

Calendar Year	Number of Students Who Began Program	Students Available for Graduation	Number of On-Time Graduates	On-Time Completion Rate
2021	1	1	0	0%
2020	1	1	0	0%

(Student Initial/Date)_____/____

Initial only after you have had sufficient time

to read and understand the information.

2. Job Placement Rates (Includes data for the two calendar years prior to reporting)

Calendar Year	Number of Students Who Began Program	Number of Graduates	Graduates Available for Employment	Graduates Employed in the Field	Placement Rate % Employed in the Field
2021	1	0	0	0	0
2020	1	0	0	0	0

You may obtain from the institution a list of the employment positions determined to be in the field for which a Student received education and training. Please ask your enrollment representative for this information.

(Student Initial/Date)_____/_

Initial only after you have had sufficient time

to read and understand the information.

3. <u>Gainfully Employed Categories (Includes data for the two calendar years prior to reporting)</u> Part-Time vs. Full-Time Employment

Calendar Year	Graduates Employed in the Field 20-29 Hours Per Week	Graduates Employed in the Field at Least 30 Hours Per Week	Total Graduates Employed in the Field
2021	0	0	0
2020	0	0	0

(Student Initial/Date)____

Initial only after you have had sufficient time to read and understand the information.



4. Single Position vs. Concurrent Aggregated Position

Calendar Year	Graduates Employed in the Field in a Single Position	Graduates Employed in the Field in Concurrent Aggregated Positions	Total Graduates Employed in the Field
2021	0	0	0
2020	0	0	0

(Student Initial/Date)

Initial only after you have had sufficient time to read and understand the information.

5. Self-Employed/Freelance Positions

Calendar Year	Graduates Employed who are Self- Employed or Working Freelance	Total Graduates Employed in the Field
2021	0	0
2020	0	0

(Student Initial/Date)_____/__

Initial only after you have had sufficient time to read and understand the information.

6. Institutional Employment

Calendar Year	Graduates Employed in the field who are Employed by the Institution, an Employer Owned by the Institution, or an Employer who Shares Ownership with the Institution.	Total Graduates Employed in the Field
2021	0	0
2020	0	0

(Student Initial/Date)_____

Initial only after you have had sufficient time

to read and understand the information.

7. License Examination Passage Rates (includes data for the two calendar years prior to reporting)



800.861.6400 www.myunion.edu

School Performance Fact Sheet

CALENDAR YEARS 2021 and 2020

** Not applicable. UI&U does not offer any programs that prepare for state registration or licensing exams. **

First Available Exam Date	Date Exam Results Announced	Total Graduates Employed in the Field	Number of Graduates in Calendar Year	Number of Graduates Taking Exam	Number Who Passed Exam	Number Who Failed Exam	Passage Rate
NA	NA	NA	NA	NA	NA	NA	NA

(Student Initial/Date)____/___ Initial only after you have had sufficient time to read and understand the information.

8. <u>Salary and Wage Information (Includes data for the two calendar years prior to reporting)</u> Annual Salary and Wages Reported for Graduates Employed in the Field

Calendar Year	Graduates Available for Employment	Graduates Employed in the Field	\$15,000.0 0 - \$20,000.0 0	0 -	\$25,0001.0 0 - \$30,000.00	0 -	No Salary Information Reported
2021	0	0	0	0	0	0	0
2020	0	0	0	0	0	0	0

A list of sources used to substantiate salary disclosures is available from the School. Please ask your enrollment representative for this information.

(Student Initial/Date)/	
Initial only after you have had suff	icient time
to read and understand the in	formation.

9. <u>Cost of Educational Program</u>: Estimated Total charges for the program for students completing ontime in **2021 and 2020 = \$29,680.00**. Additional charges may be incurred if the program is not completed on-time.

> (Student Initial/Date)____/ Initial only after you have had sufficient time to read and understand the information.

10. Federal Student Loan Debt



School Performance Fact Sheet

CALENDAR YEARS 2021 and 2020

Calendar Year	Most recent three year cohort default rate, as reported by the United States Department of Education. ⁽¹⁾	The percentage of enrolled students in Fall 2021 & Fall 2020 receiving federal student loans to pay for this program. ⁽²⁾	The average amount of federal student loan debt of 2021 & 2020 graduates who took out federal student loans at this institution. ⁽²⁾	The percentage of graduates in 2021 & 2020 who took out federal student loans to pay for this program. (2)
2021	1.4% (FY2019)	100%	\$11,745 (2021) All Undergraduate	100%
2020	1.4% (FY2019)	0%	\$10,332 (2020) All Undergraduate	0%

- (1) The percentage of students who defaulted on their federal student loans is called the Cohort Default Rate (CDR). It shows the percentage of this school's students who were more than 270 days (9 months) behind on their federal student loans within three years of when the first payment was due. This is the most recent CDR reported by the U.S. Department of Education.
- (2) Calculation and data are derived from NCES-IPEDS as reported in the Student Financial Aid Component in the Fall 2020 and Fall 2021 collections, Group 1 (All Undergraduates).

(Student Initial/Date)____/____ Initial only after you have had sufficient time

to read and understand the information.

This fact sheet is filed with the Bureau for Private Postsecondary Education. Regardless of any information you may have relating to completion rates, placement rates, starting salaries, or license exam passage rates, this fact sheet contains the information as calculated pursuant to state law.

Any questions a student may have regarding this fact sheet that have not been satisfactorily answered by the institution may be directed to the Bureau for Private Postsecondary Education at 1747 N. Market Blvd, Suite 225, Sacramento, CA 95834, <u>www.bppe.ca.gov</u>., toll-free telephone number 888-370-7589 or by fax (916) 263-1897.


STUDENT NAME - PRINT

STUDENT e-SIGNATURE

DATE

SCHOOL OFFICIAL e-SIGNATURE

DATE



Definitions

- "Number of Students Who Began the Program" means the number of students who began a program who were scheduled to complete the program within 100% of the published program length within the reporting calendar year and excludes all students who cancelled during the cancellation period.
- "Students Available for Graduation" is the number of students who began the program minus the number of students who have died, been incarcerated, or been called to active military duty.
- "Number of On-time Graduates" is the number of students who completed the program within 100% of the published program length within the reporting calendar year.
- "On-time Completion Rate" is the number of on-time graduates divided by the number of students available for graduation.
- "150% Graduates" is the number of students who completed the program within 150% of the program length (includes on-time graduates).
- "150% Completion Rate" is the number of students who completed the program in the reported calendar year within 150% of the published program length, including on-time graduates, divided by the number of students available for graduation.
- "Graduates Available for Employment" means the number of graduates minus the number of graduates unavailable for employment.
- "Graduates Unavailable for Employment" means the graduates who, after graduation, die, become incarcerated, are called to active military duty, are international students that leave the United States or do not have a visa allowing employment in the United States, or are continuing their education in an accredited or bureau-approved postsecondary institution.
- "Graduates Employed in the Field" means graduates who beginning within six months after a student completes the applicable educational program are gainfully employed, whose employment has been reported, and for whom the institution has documented verification of employment. For occupations for which the state requires passing an examination, the six months period begins after the



announcement of the examination results for the first examination available after a student completes an applicable educational program.

- "Placement Rate Employed in the Field" is calculated by dividing the number of graduates gainfully employed in the field by the number of graduates available for employment.
- "Number of Graduates Taking Exam" is the number of graduates who took the first available exam in the reported calendar year.
- "First Available Exam Date" is the date for the first available exam after a student completed a program.
- "Passage Rate" is calculated by dividing the number of graduates who passed the exam by the number of graduates who took the reported licensing exam.
- "Number Who Passed First Available Exam" is the number of graduates who took and passed the first available licensing exam after completing the program.
- "Salary" is as reported by graduate or graduate's employer.
- "No Salary Information Reported" is the number of graduates for whom, after making reasonable attempts, the school was not able to obtain salary information.



SEPARATE STATEMENT: STUDENT'S RIGHT TO WITHDRAW/CANCEL

Withdrawal and Tuition Refund Policy - A withdrawal is considered to be a complete withdrawal from the university. The date of withdrawal is the earlier of:

- The date the student notifies the university; or
- The ending date of the previous term if the student fails to register for a new term/session; or
- The date the student specifies as the date of withdrawal if this date is after the date of notification.

The withdrawal can be written or verbal and sent directly to either the student's program office or communicated directly to the Registrar's Office. When a student withdraws from the university prior to the end of a term/session all incomplete courses for which the student is currently registered at the time of withdrawal will be recorded as W (withdrawn) on the student's transcript. If the withdrawal is effective at the end of the term/session, the grade as supplied by the evaluating faculty for each course will be posted to the student's transcript. A student who fails to notify Union Institute & University of withdrawal from the program is financially responsible for all tuition and fees charged for the complete term/session. Tuition is not prorated for coursework with earned academic credit. Refunds are determined by the effective date of a withdrawal. Tuition is adjusted when students withdraw completely from the program. The amount of the refund, if applicable, will be determined by the effective date of the withdrawal per the Schedule of Refunds. To view the appropriate refund and registration policies see this web page: https://myunion.edu/current-students/financial-resources/



School Performance Fact Sheet CALENDAR YEARS 2020 and 2021

Credential/Program Level:	Master of Arts with a major in Human Lactation Studies
Degree:	MA
Major:	Human Lactation Studies
CIP Code:	51.0815
Credits Required:	36
Program Length:	64 Weeks

NEW PROGRAM: This program is new. Therefore, the number of students who graduate, the number of students who are placed, or the starting salary you can earn after finishing the educational program are unknown at this time. Information regarding general salary and placement statistics may be available from government sources or from the institution, but is not equivalent to actual performance data. CEC 94910(e), 5 CCR 74112(b)

The date the program began:	The estimated date of availability for
The date the program began	two full years of data:
8/31/2020	11/22/2023

Student's Initial's: _____ Date: _____

Initial only after you have had sufficient time to read and understand the information

1. On-Time Completion Rates (Graduation Rates): Includes data for the two calendar years prior to reporting.

Calendar Year	Number of Students Who Began Program	Students Available for Graduation	Number of On-Time Graduates	On-Time Completion Rate
2021	0	0	0	0%
2020	2	2	0	0%

(Student Initial/Date)_____/____

Initial only after you have had sufficient time to read and understand the information.

2. Job Placement Rates (Includes data for the two calendar years prior to reporting)

Calendar Year	Number of Students Who Began Program	Number of Graduates	Graduates Available for Employment	Graduates Employed in the Field	Placement Rate % Employed in the Field
2021	0	0	0	0	0
2020	2	0	0	0	0

You may obtain from the institution a list of the employment positions determined to be in the field for which a Student received education and training. Please ask your enrollment representative for this information.

(Student Initial/Date)_____/____

Initial only after you have had sufficient time

to read and understand the information.

3. <u>Gainfully Employed Categories (Includes data for the two calendar years prior to reporting)</u> Part-Time vs. Full-Time Employment

Calendar Year	Graduates Employed in the Field 20-29 Hours Per Week	Graduates Employed in the Field at Least 30 Hours Per Week	Total Graduates Employed in the Field
2021	0	0	0
2020	0	0	0

(Student Initial/Date)_____/_

Initial only after you have had sufficient time to read and understand the information.

to read and understand the information.

4. Single Position vs. Concurrent Aggregated Position

Calendar Year	Graduates Employed in the Field in a Single Position	Graduates Employed in the Field in Concurrent Aggregated Positions	Total Graduates Employed in the Field
2021	0	0	0
2020	0	0	0

(Student Initial/Date)____/___

Initial only after you have had sufficient time to read and understand the information.

5. Self-Employed/Freelance Positions

Calendar Year	Graduates Employed who are Self- Employed or Working Freelance	Total Graduates Employed in the Field
2021	0	0
2020	0	0

(Student Initial/Date)_____/____

Initial only after you have had sufficient time to read and understand the information.

6. Institutional Employment

Calendar Year	Graduates Employed in the field who are Employed by the Institution, an Employer Owned by the Institution, or an Employer who Shares Ownership with the Institution.	Total Graduates Employed in the Field	
2021	0	0	
2020	0	0	

(Student Initial/Date)____/____ Initial only after you have had sufficient time

to read and understand the information.

7. License Examination Passage Rates (includes data for the two calendar years prior to reporting)

** Not applicable. UI&U does not offer any programs that prepare for state registration or licensing exams. **

First Available Exam Date	Date Exam Results Announced	Total Graduates Employed in the Field	Number of Graduates in Calendar Year	Number of Graduates Taking Exam	Number Who Passed Exam	Number Who Failed Exam	Passage Rate
NA	NA	NA	NA	NA	NA	NA	NA

(Student Initial/Date)____/____ Initial only after you have had sufficient time

to read and understand the information.

8. <u>Salary and Wage Information (Includes data for the two calendar years prior to reporting)</u> Annual Salary and Wages Reported for Graduates Employed in the Field

Calendar Year	Graduates Available for Employment	Graduates Employed in the Field	\$15,000.00 - \$20,000.00	\$20,0001.0 0 - \$25,000.00	\$25,0001.0 0 - \$30,000.00	\$30,0001.0 0 - \$35,000.00	No Salary Information Reported
2021	0	0	0	0	0	0	0
2020	0	0	0	0	0	0	0

A list of sources used to substantiate salary disclosures is available from the School. Please ask your enrollment representative for this information.

(Student Initial/Date)____/____ Initial only after you have had sufficient time to read and understand the information.

9. <u>Cost of Educational Program</u>: Estimated Total charges for the program for students completing ontime in **2021 and 2020 = .** Additional charges may be incurred if the program is not completed on-time.

> (Student Initial/Date)____/____ Initial only after you have had sufficient time to read and understand the information.

10. Federal Student Loan Debt

Calendar Year	Most recent three year cohort default rate, as reported by the United States Department of Education. ⁽¹⁾	The percentage of enrolled students in Fall 2021 & Fall 2020 receiving federal student loans to pay for this program. ⁽²⁾	The average amount of federal student loan debt of 2021 & 2020 graduates who took out federal student loans at this institution. ⁽²⁾	The percentage of graduates in 2021 & 2020 who took out federal student loans to pay for this program. (2)
2021	1.4% (FY2019)	0%	\$11,745 (2021) All Undergraduate	0%
2020	1.4% (FY2019)	0%	\$10,332 (2020) All Undergraduate	0%

- (1) The percentage of students who defaulted on their federal student loans is called the Cohort Default Rate (CDR). It shows the percentage of this school's students who were more than 270 days (9 months) behind on their federal student loans within three years of when the first payment was due. This is the most recent CDR reported by the U.S. Department of Education.
- (2) Calculation and data are derived from NCES-IPEDS as reported in the Student Financial Aid Component in the Fall 2020 and Fall 2021 collections, Group 1 (All Undergraduates).

to read and understand the information

This fact sheet is filed with the Bureau for Private Postsecondary Education. Regardless of any information you may have relating to completion rates, placement rates, starting salaries, or license exam passage rates, this fact sheet contains the information as calculated pursuant to state law.

Revision Date: May 1, 2019 MA - LACT Any questions a student may have regarding this fact sheet that have not been satisfactorily answered by the institution may be directed to the Bureau for Private Postsecondary Education at 1747 N. Market Blvd, Suite 225, Sacramento, CA 95834, <u>www.bppe.ca.gov</u>., toll-free telephone number 888-370-7589 or by fax (916) 263-1897.

STUDENT NAME - PRINT

STUDENT e-SIGNATURE

DATE

SCHOOL OFFICIAL e-SIGNATURE

DATE

Definitions

- "Number of Students Who Began the Program" means the number of students who began a program who were scheduled to complete the program within 100% of the published program length within the reporting calendar year and excludes all students who cancelled during the cancellation period.
- "Students Available for Graduation" is the number of students who began the program minus the number of students who have died, been incarcerated, or been called to active military duty.
- "Number of On-time Graduates" is the number of students who completed the program within 100% of the published program length within the reporting calendar year.
- "On-time Completion Rate" is the number of on-time graduates divided by the number of students available for graduation.
- "150% Graduates" is the number of students who completed the program within 150% of the program length (includes on-time graduates).
- "150% Completion Rate" is the number of students who completed the program in the reported calendar year within 150% of the published program length, including on-time graduates, divided by the number of students available for graduation.
- "Graduates Available for Employment" means the number of graduates minus the number of graduates unavailable for employment.
- "Graduates Unavailable for Employment" means the graduates who, after graduation, die, become incarcerated, are called to active military duty, are international students that leave the United States or do not have a visa allowing employment in the United States, or are continuing their education in an accredited or bureau-approved postsecondary institution.
- "Graduates Employed in the Field" means graduates who beginning within six months after a student completes the applicable educational program are gainfully employed, whose employment has been reported, and for whom the institution has documented verification of employment. For occupations for which the state requires passing an examination, the six months period begins after the announcement of the examination results for the first examination available after a student completes an applicable educational program.
- "Placement Rate Employed in the Field" is calculated by dividing the number of graduates gainfully employed in the field by the number of graduates available for employment.

- "Number of Graduates Taking Exam" is the number of graduates who took the first available exam in the reported calendar year.
- "First Available Exam Date" is the date for the first available exam after a student completed a program.
- "Passage Rate" is calculated by dividing the number of graduates who passed the exam by the number of graduates who took the reported licensing exam.
- "Number Who Passed First Available Exam" is the number of graduates who took and passed the first available licensing exam after completing the program.
- "Salary" is as reported by graduate or graduate's employer.
- "No Salary Information Reported" is the number of graduates for whom, after making reasonable attempts, the school was not able to obtain salary information.

SEPARATE STATEMENT: STUDENT'S RIGHT TO WITHDRAW/CANCEL

Withdrawal and Tuition Refund Policy - A withdrawal is considered to be a complete withdrawal from the university. The date of withdrawal is the earlier of:

- The date the student notifies the university; or
- The ending date of the previous term if the student fails to register for a new term/session; or

• The date the student specifies as the date of withdrawal if this date is after the date of notification. The withdrawal can be written or verbal and sent directly to either the student's program office or communicated directly to the Registrar's Office. When a student withdraws from the university prior to the end of a term/session all incomplete courses for which the student is currently registered at the time of withdrawal will be recorded as W (withdrawn) on the student's transcript. If the withdrawal is effective at the end of the term/session, the grade as supplied by the evaluating faculty for each course will be posted to the student's transcript. A student who fails to notify Union Institute & University of withdrawal from the program is financially responsible for all tuition and fees charged for the complete term/session. Tuition is not prorated for coursework with earned academic credit. Refunds are determined by the effective date of a withdrawal. Tuition is adjusted when students withdraw completely from the program. The amount of the refund, if applicable, will be determined by the effective date of the withdrawal per the Schedule of Refunds. To view the appropriate refund and registration policies see this web page: <u>https://myunion.edu/current-</u> students/financial-resources/

Student Signature

Employee Signature:

Date

Date



School Performance Fact Sheet CALENDAR YEARS 2020 and 2021

Credential/Program Level:	Master of Arts with a major in Education
Degree:	MA
Major:	Education
CIP Code:	13.0101
Credits Required:	36
Program Length:	64 Weeks

NEW PROGRAM: This program is new. Therefore, the number of students who graduate, the number of students who are placed, or the starting salary you can earn after finishing the educational program are unknown at this time. Information regarding general salary and placement statistics may be available from government sources or from the institution, but is not equivalent to actual performance data. CEC 94910(e), 5 CCR 74112(b)

The date the program began:	The estimated date of availability for
The date the program began.	two full years of data:
8/31/2020	11/22/2023

Student's Initial's: _____ Date: _____

Initial only after you have had sufficient time to read and understand the information

1. On-Time Completion Rates (Graduation Rates): Includes data for the two calendar years prior to reporting.

Calendar Year	Number of Students Who Began Program	Students Available for Graduation	Number of On-Time Graduates	On-Time Completion Rate
2021	0	0	0	0%
2020	0	0	0	0%

(Student Initial/Date)_____/____

Initial only after you have had sufficient time

to read and understand the information.

2. Job Placement Rates (Includes data for the two calendar years prior to reporting)

Calendar Year	Number of Students Who Began Program	Number of Graduates	Graduates Available for Employment	Graduates Employed in the Field	Placement Rate % Employed in the Field
2021	0	0	0	0	0
2020	0	0	0	0	0

You may obtain from the institution a list of the employment positions determined to be in the field for which a Student received education and training. Please ask your enrollment representative for this information.

(Student Initial/Date)_____/____

Initial only after you have had sufficient time

to read and understand the information.

3. <u>Gainfully Employed Categories (Includes data for the two calendar years prior to reporting)</u> Part-Time vs. Full-Time Employment

Calendar Year	Graduates Employed in the Field 20-29 Hours Per Week	Graduates Employed in the Field at Least 30 Hours Per Week	Total Graduates Employed in the Field	
2021	0	0	0	
2020	0	0	0	

(Student Initial/Date)_____/_

Initial only after you have had sufficient time to read and understand the information.

to read and understand the information.

4. Single Position vs. Concurrent Aggregated Position

Calendar Year	Graduates Employed in the Field in a Single Position	Graduates Employed in the Field in Concurrent Aggregated Positions	Total Graduates Employed in the Field
2021	0	0	0
2020	0	0	0

(Student Initial/Date)____/

Initial only after you have had sufficient time to read and understand the information.

5. Self-Employed/Freelance Positions

Calendar Year	Graduates Employed who are Self- Employed or Working Freelance	Total Graduates Employed in the Field		
2021	0	0		
2020	0	0		

(Student Initial/Date)_____/____

Initial only after you have had sufficient time to read and understand the information.

6. Institutional Employment

Calendar Year	Graduates Employed in the field who are Employed by the Institution, an Employer Owned by the Institution, or an Employer who Shares Ownership with the Institution.	Total Graduates Employed in the Field		
2021	0	0		
2020	0	0		

(Student Initial/Date)____/____ Initial only after you have had sufficient time

to read and understand the information.

7. License Examination Passage Rates (includes data for the two calendar years prior to reporting)

** Not applicable. UI&U does not offer any programs that prepare for state registration or licensing exams. **

First Available Exam Date	Date Exam Results Announced	Total Graduates Employed in the Field	Number of Graduates in Calendar Year	Number of Graduates Taking Exam	Number Who Passed Exam	Number Who Failed Exam	Passage Rate
NA	NA	NA	NA	NA	NA	NA	NA

(Student Initial/Date)____/___ Initial only after you have had sufficie

Initial only after you have had sufficient time to read and understand the information.

8. <u>Salary and Wage Information (Includes data for the two calendar years prior to reporting)</u> Annual Salary and Wages Reported for Graduates Employed in the Field

Calendar Year	Graduates Available for Employment	Graduates Employed in the Field	\$15,000.00 - \$20,000.00	\$20,0001.0 0 - \$25,000.00	\$25,0001.0 0 - \$30,000.00	\$30,0001.0 0 - \$35,000.00	No Salary Information Reported
2021	0	0	0	0	0	0	0
2020	0	0	0	0	0	0	0

A list of sources used to substantiate salary disclosures is available from the School. Please ask your enrollment representative for this information.

(Student Initial/Date) / / / / Initial only after you have had sufficient time to read and understand the information.

9. <u>Cost of Educational Program</u>: Estimated Total charges for the program for students completing ontime in **2021 and 2020 = .** Additional charges may be incurred if the program is not completed on-time.

> (Student Initial/Date)____/____ Initial only after you have had sufficient time to read and understand the information.

10. Federal Student Loan Debt

Calendar Year	Most recent three year cohort default rate, as reported by the United States Department of Education. ⁽¹⁾	The percentage of enrolled students in Fall 2021 & Fall 2020 receiving federal student loans to pay for this program. ⁽²⁾	The average amount of federal student loan debt of 2021 & 2020 graduates who took out federal student loans at this institution. ⁽²⁾	The percentage of graduates in 2021 & 2020 who took out federal student loans to pay for this program. (2)	
2021	1.4% (FY2019)	0%	\$11,745 (2021) All Undergraduate	0%	
2020	1.4% (FY2019)	0%	\$10,332 (2020) All Undergraduate	0%	

- (1) The percentage of students who defaulted on their federal student loans is called the Cohort Default Rate (CDR). It shows the percentage of this school's students who were more than 270 days (9 months) behind on their federal student loans within three years of when the first payment was due. This is the most recent CDR reported by the U.S. Department of Education.
- (2) Calculation and data are derived from NCES-IPEDS as reported in the Student Financial Aid Component in the Fall 2020 and Fall 2021 collections, Group 1 (All Undergraduates).

This fact sheet is filed with the Bureau for Private Postsecondary Education. Regardless of any information you may have relating to completion rates, placement rates, starting salaries, or license exam passage rates, this fact sheet contains the information as calculated pursuant to state law.

Revision Date: May 1, 2019 MA - EDUC Any questions a student may have regarding this fact sheet that have not been satisfactorily answered by the institution may be directed to the Bureau for Private Postsecondary Education at 1747 N. Market Blvd, Suite 225, Sacramento, CA 95834, <u>www.bppe.ca.gov</u>., toll-free telephone number 888-370-7589 or by fax (916) 263-1897.

STUDENT NAME - PRINT

STUDENT e-SIGNATURE

DATE

SCHOOL OFFICIAL e-SIGNATURE

DATE

Definitions

- "Number of Students Who Began the Program" means the number of students who began a program who were scheduled to complete the program within 100% of the published program length within the reporting calendar year and excludes all students who cancelled during the cancellation period.
- "Students Available for Graduation" is the number of students who began the program minus the number of students who have died, been incarcerated, or been called to active military duty.
- "Number of On-time Graduates" is the number of students who completed the program within 100% of the published program length within the reporting calendar year.
- "On-time Completion Rate" is the number of on-time graduates divided by the number of students available for graduation.
- "150% Graduates" is the number of students who completed the program within 150% of the program length (includes on-time graduates).
- "150% Completion Rate" is the number of students who completed the program in the reported calendar year within 150% of the published program length, including on-time graduates, divided by the number of students available for graduation.
- "Graduates Available for Employment" means the number of graduates minus the number of graduates unavailable for employment.
- "Graduates Unavailable for Employment" means the graduates who, after graduation, die, become incarcerated, are called to active military duty, are international students that leave the United States or do not have a visa allowing employment in the United States, or are continuing their education in an accredited or bureau-approved postsecondary institution.
- "Graduates Employed in the Field" means graduates who beginning within six months after a student completes the applicable educational program are gainfully employed, whose employment has been reported, and for whom the institution has documented verification of employment. For occupations for which the state requires passing an examination, the six months period begins after the announcement of the examination results for the first examination available after a student completes an applicable educational program.
- "Placement Rate Employed in the Field" is calculated by dividing the number of graduates gainfully employed in the field by the number of graduates available for employment.

- "Number of Graduates Taking Exam" is the number of graduates who took the first available exam in the reported calendar year.
- "First Available Exam Date" is the date for the first available exam after a student completed a program.
- "Passage Rate" is calculated by dividing the number of graduates who passed the exam by the number of graduates who took the reported licensing exam.
- "Number Who Passed First Available Exam" is the number of graduates who took and passed the first available licensing exam after completing the program.
- "Salary" is as reported by graduate or graduate's employer.
- "No Salary Information Reported" is the number of graduates for whom, after making reasonable attempts, the school was not able to obtain salary information.

SEPARATE STATEMENT: STUDENT'S RIGHT TO WITHDRAW/CANCEL

Withdrawal and Tuition Refund Policy - A withdrawal is considered to be a complete withdrawal from the university. The date of withdrawal is the earlier of:

- The date the student notifies the university; or
- The ending date of the previous term if the student fails to register for a new term/session; or

• The date the student specifies as the date of withdrawal if this date is after the date of notification. The withdrawal can be written or verbal and sent directly to either the student's program office or communicated directly to the Registrar's Office. When a student withdraws from the university prior to the end of a term/session all incomplete courses for which the student is currently registered at the time of withdrawal will be recorded as W (withdrawn) on the student's transcript. If the withdrawal is effective at the end of the term/session, the grade as supplied by the evaluating faculty for each course will be posted to the student's transcript. A student who fails to notify Union Institute & University of withdrawal from the program is financially responsible for all tuition and fees charged for the complete term/session. Tuition is not prorated for coursework with earned academic credit. Refunds are determined by the effective date of a withdrawal. Tuition is adjusted when students withdraw completely from the program. The amount of the refund, if applicable, will be determined by the effective date of the withdrawal per the Schedule of Refunds. To view the appropriate refund and registration policies see this web page: <u>https://myunion.edu/current-</u> students/financial-resources/

Student Signature

Employee Signature:

Date

Date



School Performance Fact Sheet CALENDAR YEARS 2020 and 2021

Credential/Program Level:	Master of Business Administration
Degree:	MBA
Major:	Business Administration
CIP Code:	52.0201
Credits Required:	36
Program Length:	48 Weeks

NEW PROGRAM: This program is new. Therefore, the number of students who graduate, the number of students who are placed, or the starting salary you can earn after finishing the educational program are unknown at this time. Information regarding general salary and placement statistics may be available from government sources or from the institution, but is not equivalent to actual performance data. CEC 94910(e), 5 CCR 74112(b)

The date the program began:	The estimated date of availability for two full years of data:
8/31/2020	8/2/2023

Student's Initial's: _____ Date: _____

Initial only after you have had sufficient time to read and understand the information

1. On-Time Completion Rates (Graduation Rates): Includes data for the two calendar years prior to reporting.

Calendar Year	Number of Students Who Began Program	Students Available for Graduation	Number of On-Time Graduates	On-Time Completion Rate	
2021	0	0	0	0%	
2020	0	0	0	0%	

(Student Initial/Date)_____/____

Initial only after you have had sufficient time

to read and understand the information.

2. Job Placement Rates (Includes data for the two calendar years prior to reporting)

Calendar Year	Number of Students Who Began Program	Number of Graduates	Graduates Available for Employment	Graduates Employed in the Field	Placement Rate % Employed in the Field
2021	0	0	0	0	0
2020	0	0	0	0	0

You may obtain from the institution a list of the employment positions determined to be in the field for which a Student received education and training. Please ask your enrollment representative for this information.

(Student Initial/Date)_____/____

Initial only after you have had sufficient time

to read and understand the information.

3. <u>Gainfully Employed Categories (Includes data for the two calendar years prior to reporting)</u> Part-Time vs. Full-Time Employment

Calendar Year	Graduates Employed in the Field 20-29 Hours Per Week	Graduates Employed in the Field at Least 30 Hours Per Week	Total Graduates Employed in the Field	
2021	0	0	0	
2020	0	0	0	

(Student Initial/Date)_____/_

Initial only after you have had sufficient time to read and understand the information.

Revision Date: May 1, 2019 MBA - MBA

Page 2 of 144

4. Single Position vs. Concurrent Aggregated Position

Calendar Year	Graduates Employed in the Field in a Single Position	Graduates Employed in the Field in Concurrent Aggregated Positions	Total Graduates Employed in the Field
2021	0	0	0
2020	0	0	0

(Student Initial/Date)

Initial only after you have had sufficient time to read and understand the information.

5. Self-Employed/Freelance Positions

Calendar Year	Graduates Employed who are Self- Employed or Working Freelance	Total Graduates Employed in the Field
2021	0	0
2020	0	0

(Student Initial/Date)_____/____

Initial only after you have had sufficient time to read and understand the information.

6. Institutional Employment

Calendar Year	Graduates Employed in the field who are Employed by the Institution, an Employer Owned by the Institution, or an Employer who Shares Ownership with the Institution.	Total Graduates Employed in the Field
2021	0	0
2020	0	0

(Student Initial/Date)_____ / Initial only after you have had sufficient time

to read and understand the information.

7. License Examination Passage Rates (includes data for the two calendar years prior to reporting)

** Not applicable. UI&U does not offer any programs that prepare for state registration or licensing exams. **

First Available Exam Date	Date Exam Results Announced	Total Graduates Employed in the Field	Number of Graduates in Calendar Year	Number of Graduates Taking Exam	Number Who Passed Exam	Number Who Failed Exam	Passage Rate
NA	NA	NA	NA	NA	NA	NA	NA

(Student Initial/Date)_____/__

Initial only after you have had sufficient time to read and understand the information.

8. <u>Salary and Wage Information (Includes data for the two calendar years prior to reporting)</u> Annual Salary and Wages Reported for Graduates Employed in the Field

Calendar Year	Graduates Available for Employment	Graduates Employed in the Field	\$15,000.00 - \$20,000.00	\$20,0001.0 0 - \$25,000.00	\$25,0001.0 0 - \$30,000.00	\$30,0001.0 0 - \$35,000.00	No Salary Information Reported
2021	0	0	0	0	0	0	0
2020	0	0	0	0	0	0	0

A list of sources used to substantiate salary disclosures is available from the School. Please ask your enrollment representative for this information.

(Student Initial/Date) / / / / Initial only after you have had sufficient time to read and understand the information.

9. <u>Cost of Educational Program</u>: Estimated Total charges for the program for students completing ontime in **2021 and 2020 = .** Additional charges may be incurred if the program is not completed on-time.

> (Student Initial/Date)____/____ Initial only after you have had sufficient time to read and understand the information.

10. Federal Student Loan Debt

Calendar Year	Most recent three year cohort default rate, as reported by the United States Department of Education. ⁽¹⁾	The percentage of enrolled students in Fall 2021 & Fall 2020 receiving federal student loans to pay for this program. ⁽²⁾	The average amount of federal student loan debt of 2021 & 2020 graduates who took out federal student loans at this institution. ⁽²⁾	The percentage of graduates in 2021 & 2020 who took out federal student loans to pay for this program. (2)
2021	1.4% (FY2019)	0%	\$11,745 (2021) All Undergraduate	0%
2020	1.4% (FY2019)	0%	\$10,332 (2020) All Undergraduate	0%

- (1) The percentage of students who defaulted on their federal student loans is called the Cohort Default Rate (CDR). It shows the percentage of this school's students who were more than 270 days (9 months) behind on their federal student loans within three years of when the first payment was due. This is the most recent CDR reported by the U.S. Department of Education.
- (2) Calculation and data are derived from NCES-IPEDS as reported in the Student Financial Aid Component in the Fall 2020 and Fall 2021 collections, Group 1 (All Undergraduates).

This fact sheet is filed with the Bureau for Private Postsecondary Education. Regardless of any information you may have relating to completion rates, placement rates, starting salaries, or license exam passage rates, this fact sheet contains the information as calculated pursuant to state law.

Revision Date: May 1, 2019 MBA - MBA Any questions a student may have regarding this fact sheet that have not been satisfactorily answered by the institution may be directed to the Bureau for Private Postsecondary Education at 1747 N. Market Blvd, Suite 225, Sacramento, CA 95834, <u>www.bppe.ca.gov</u>., toll-free telephone number 888-370-7589 or by fax (916) 263-1897.

STUDENT NAME - PRINT

STUDENT e-SIGNATURE

DATE

SCHOOL OFFICIAL e-SIGNATURE

DATE

Definitions

- "Number of Students Who Began the Program" means the number of students who began a program who were scheduled to complete the program within 100% of the published program length within the reporting calendar year and excludes all students who cancelled during the cancellation period.
- "Students Available for Graduation" is the number of students who began the program minus the number of students who have died, been incarcerated, or been called to active military duty.
- "Number of On-time Graduates" is the number of students who completed the program within 100% of the published program length within the reporting calendar year.
- "On-time Completion Rate" is the number of on-time graduates divided by the number of students available for graduation.
- "150% Graduates" is the number of students who completed the program within 150% of the program length (includes on-time graduates).
- "150% Completion Rate" is the number of students who completed the program in the reported calendar year within 150% of the published program length, including on-time graduates, divided by the number of students available for graduation.
- "Graduates Available for Employment" means the number of graduates minus the number of graduates unavailable for employment.
- "Graduates Unavailable for Employment" means the graduates who, after graduation, die, become incarcerated, are called to active military duty, are international students that leave the United States or do not have a visa allowing employment in the United States, or are continuing their education in an accredited or bureau-approved postsecondary institution.
- "Graduates Employed in the Field" means graduates who beginning within six months after a student completes the applicable educational program are gainfully employed, whose employment has been reported, and for whom the institution has documented verification of employment. For occupations for which the state requires passing an examination, the six months period begins after the announcement of the examination results for the first examination available after a student completes an applicable educational program.
- "Placement Rate Employed in the Field" is calculated by dividing the number of graduates gainfully employed in the field by the number of graduates available for employment.

- "Number of Graduates Taking Exam" is the number of graduates who took the first available exam in the reported calendar year.
- "First Available Exam Date" is the date for the first available exam after a student completed a program.
- "Passage Rate" is calculated by dividing the number of graduates who passed the exam by the number of graduates who took the reported licensing exam.
- "Number Who Passed First Available Exam" is the number of graduates who took and passed the first available licensing exam after completing the program.
- "Salary" is as reported by graduate or graduate's employer.
- "No Salary Information Reported" is the number of graduates for whom, after making reasonable attempts, the school was not able to obtain salary information.

SEPARATE STATEMENT: STUDENT'S RIGHT TO WITHDRAW/CANCEL

Withdrawal and Tuition Refund Policy - A withdrawal is considered to be a complete withdrawal from the university. The date of withdrawal is the earlier of:

- The date the student notifies the university; or
- The ending date of the previous term if the student fails to register for a new term/session; or

• The date the student specifies as the date of withdrawal if this date is after the date of notification. The withdrawal can be written or verbal and sent directly to either the student's program office or communicated directly to the Registrar's Office. When a student withdraws from the university prior to the end of a term/session all incomplete courses for which the student is currently registered at the time of withdrawal will be recorded as W (withdrawn) on the student's transcript. If the withdrawal is effective at the end of the term/session, the grade as supplied by the evaluating faculty for each course will be posted to the student's transcript. A student who fails to notify Union Institute & University of withdrawal from the program is financially responsible for all tuition and fees charged for the complete term/session. Tuition is not prorated for coursework with earned academic credit. Refunds are determined by the effective date of a withdrawal. Tuition is adjusted when students withdraw completely from the program. The amount of the refund, if applicable, will be determined by the effective date of the withdrawal per the Schedule of Refunds. To view the appropriate refund and registration policies see this web page: <u>https://myunion.edu/current-</u> students/financial-resources/

Student Signature

Employee Signature:

Page 8 of 144

Date

Date



Sacramento, CA 95834

800.861.6400 www.myunion.edu

School Performance Fact Sheet

CALENDAR YEARS 2021 and 2020

Credential/Program Level:	Bachelor of Science with a major in Maternal Child Health:		
Credential/Program Level.	Human Lactation		
Degree:	Bachelor of Science		
Major:	Maternal Child Health: Human Lactation		
CIP Code:	51.2209		
Credits Required:	120		
Program Length:	160 Weeks		

1. <u>On-Time Completion Rates (Graduation Rates)</u>: Includes data for the two calendar years prior to reporting.

Calendar Year	Number of Students Who Began Program	Students Available for Graduation	Number of On-Time Graduates	On-Time Completion Rate
2021	1	1	0	0%
2020	1	1	1	100%

(Student Initial/Date)_____

Initial only after you have had sufficient time

to read and understand the information.

2. Job Placement Rates (Includes data for the two calendar years prior to reporting)

Calendar Year	Number of Students Who Began Program	Number of Graduates	Graduates Available for Employment	Graduates Employed in the Field	Placement Rate % Employed in the Field
2021	1	0	0	0	0
2020	1	1	1	0	0

You may obtain from the institution a list of the employment positions determined to be in the field for which a Student received education and training. Please ask your enrollment representative for this information.

(Student Initial/Date)_____

Initial only after you have had sufficient time to read and understand the information.

3. <u>Gainfully Employed Categories (Includes data for the two calendar years prior to reporting)</u> Part-Time vs. Full-Time Employment

Calendar Year	Graduates Employed in the Field 20-29 Hours Per Week	Graduates Employed in the Field at Least 30 Hours Per Week	Total Graduates Employed in the Field	
2021	0	0	0	
2020	0	0	0	



CALENDAR YEARS 2021 and 2020

to read and understand the information.

4. Single Position vs. Concurrent Aggregated Position

Calendar Year	Graduates Employed in the Field in a Single Position	Graduates Employed in the Field in Concurrent Aggregated Positions	Total Graduates Employed in the Field
2021	0	0	0
2020	0	0	0

(Student Initial/Date)____/____

Initial only after you have had sufficient time

to read and understand the information.

5. <u>Self-Employed/Freelance Positions</u>

Calendar Year	Graduates Employed who are Self- Employed or Working Freelance	Total Graduates Employed in the Field
2021	0	0
2020	0	0

(Student Initial/Date)_____/____

Initial only after you have had sufficient time to read and understand the information.

6. Institutional Employment

Calendar Year	Graduates Employed in the field who are Employed by the Institution, an Employer Owned by the Institution, or an Employer who Shares Ownership with the Institution.	Total Graduates Employed in the Field
2021	0	0
2020	0	0

(Student Initial/Date)____/____ Initial only after you have had sufficient time to read and understand the information.



School Performance Fact Sheet

CALENDAR YEARS 2021 and 2020

7. License Examination Passage Rates (includes data for the two calendar years prior to reporting)

** Not applicable. UI&U does not offer any programs that prepare for state registration or licensing exams. **

First Available Exam Date	Date Exam Results Announced	Total Graduates Employed in the Field	Number of Graduates in Calendar Year	Number of Graduates Taking Exam	Number Who Passed Exam	Number Who Failed Exam	Passage Rate
NA	NA	NA	NA	NA	NA	NA	NA

(Student Initial/Date)____/___ Initial only after you have had sufficient time to read and understand the information.

8. <u>Salary and Wage Information (Includes data for the two calendar years prior to reporting)</u> Annual Salary and Wages Reported for Graduates Employed in the Field

Calendar Year	Graduates Available for Employment	Graduates Employed in the Field	\$15,000.0 0 - \$20,000.0 0	0 -	\$25,0001.0 0 - \$30,000.00	0 -	No Salary Information Reported
2021	0	0	0	0	0	0	0
2020	1	0	0	0	0	0	0

A list of sources used to substantiate salary disclosures is available from the School. Please ask your enrollment representative for this information.

(Student Initial/Date) / Initial only after you have had sufficient time to read and understand the information.

9. <u>Cost of Educational Program</u>: Estimated Total charges for the program for students completing ontime in **2021 and 2020 = \$72,200.00**. Additional charges may be incurred if the program is not completed on-time.

> (Student Initial/Date)____/___ Initial only after you have had sufficient time to read and understand the information.



CALENDAR YEARS 2021 and 2020

10. Federal Student Loan Debt

Calendar Year	Most recent three year cohort default rate, as reported by the United States Department of Education. ⁽¹⁾	The percentage of enrolled students in Fall 2021 & Fall 2020 receiving federal student loans to pay for this program. ⁽²⁾	The average amount of federal student loan debt of 2021 & 2020 graduates who took out federal student loans at this institution. ⁽²⁾	The percentage of graduates in 2021 & 2020 who took out federal student loans to pay for this program. (2)
2021	1.4% (FY2019)	100%	\$11,745 (2021) All Undergraduate	0%
2020	1.4% (FY2019)	100%	\$10,332 (2020) All Undergraduate	100%

- (1) The percentage of students who defaulted on their federal student loans is called the Cohort Default Rate (CDR). It shows the percentage of this school's students who were more than 270 days (9 months) behind on their federal student loans within three years of when the first payment was due. This is the most recent CDR reported by the U.S. Department of Education.
- (2) Calculation and data are derived from NCES-IPEDS as reported in the Student Financial Aid Component in the Fall 2020 and Fall 2021 collections, Group 1 (All Undergraduates).

(Student Initial/Date) / / Initial only after you have had sufficient time

to read and understand the information.

This fact sheet is filed with the Bureau for Private Postsecondary Education. Regardless of any information you may have relating to completion rates, placement rates, starting salaries, or license exam passage rates, this fact sheet contains the information as calculated pursuant to state law.

Any questions a student may have regarding this fact sheet that have not been satisfactorily answered by the institution may be directed to the Bureau for Private Postsecondary Education at 1747 N. Market Blvd, Suite 225, Sacramento, CA 95834, <u>www.bppe.ca.gov</u>., toll-free telephone number 888-370-7589 or by fax (916) 263-1897.


STUDENT NAME - PRINT

STUDENT e-SIGNATURE

DATE

DATE

SCHOOL OFFICIAL e-SIGNATURE



Definitions

- "Number of Students Who Began the Program" means the number of students who began a program who were scheduled to complete the program within 100% of the published program length within the reporting calendar year and excludes all students who cancelled during the cancellation period.
- "Students Available for Graduation" is the number of students who began the program minus the number of students who have died, been incarcerated, or been called to active military duty.
- "Number of On-time Graduates" is the number of students who completed the program within 100% of the published program length within the reporting calendar year.
- "On-time Completion Rate" is the number of on-time graduates divided by the number of students available for graduation.
- "150% Graduates" is the number of students who completed the program within 150% of the program length (includes on-time graduates).
- "150% Completion Rate" is the number of students who completed the program in the reported calendar year within 150% of the published program length, including on-time graduates, divided by the number of students available for graduation.
- "Graduates Available for Employment" means the number of graduates minus the number of graduates unavailable for employment.
- "Graduates Unavailable for Employment" means the graduates who, after graduation, die, become incarcerated, are called to active military duty, are international students that leave the United States or do not have a visa allowing employment in the United States, or are continuing their education in an accredited or bureau-approved postsecondary institution.
- "Graduates Employed in the Field" means graduates who beginning within six months after a student completes the applicable educational program are gainfully employed, whose employment has been reported, and for whom the institution has documented verification of employment. For occupations for which the state requires passing an examination, the six months period begins after the



announcement of the examination results for the first examination available after a student completes an applicable educational program.

- "Placement Rate Employed in the Field" is calculated by dividing the number of graduates gainfully employed in the field by the number of graduates available for employment.
- "Number of Graduates Taking Exam" is the number of graduates who took the first available exam in the reported calendar year.
- "First Available Exam Date" is the date for the first available exam after a student completed a program.
- "Passage Rate" is calculated by dividing the number of graduates who passed the exam by the number of graduates who took the reported licensing exam.
- "Number Who Passed First Available Exam" is the number of graduates who took and passed the first available licensing exam after completing the program.
- "Salary" is as reported by graduate or graduate's employer.
- "No Salary Information Reported" is the number of graduates for whom, after making reasonable attempts, the school was not able to obtain salary information.



SEPARATE STATEMENT: STUDENT'S RIGHT TO WITHDRAW/CANCEL

Withdrawal and Tuition Refund Policy - A withdrawal is considered to be a complete withdrawal from the university. The date of withdrawal is the earlier of:

- The date the student notifies the university; or
- The ending date of the previous term if the student fails to register for a new term/session; or
- The date the student specifies as the date of withdrawal if this date is after the date of notification.

The withdrawal can be written or verbal and sent directly to either the student's program office or communicated directly to the Registrar's Office. When a student withdraws from the university prior to the end of a term/session all incomplete courses for which the student is currently registered at the time of withdrawal will be recorded as W (withdrawn) on the student's transcript. If the withdrawal is effective at the end of the term/session, the grade as supplied by the evaluating faculty for each course will be posted to the student's transcript. A student who fails to notify Union Institute & University of withdrawal from the program is financially responsible for all tuition and fees charged for the complete term/session. Tuition is not prorated for coursework with earned academic credit. Refunds are determined by the effective date of a withdrawal. Tuition is adjusted when students withdraw completely from the program. The amount of the refund, if applicable, will be determined by the effective date of the withdrawal per the Schedule of Refunds. To view the appropriate refund and registration policies see this web page: https://myunion.edu/current-students/financial-resources/



Sacramento, CA 95834

800.861.6400 www.myunion.edu

School Performance Fact Sheet

CALENDAR YEARS 2021 and 2020

Credential/Program Level:	Master of Science in Organizational Leadership		
Degree:	Master of Science in Organizational Leadership		
Major:	Organizational Leadership		
CIP Code:	52.0213		
Credits Required:	36		
Program Length:	48 Weeks		

1. On-Time Completion Rates (Graduation Rates): Includes data for the two calendar years prior to reporting.

Calendar Year	Number of Students Who Began Program	Students Available for Graduation	Number of On-Time Graduates	On-Time Completion Rate
2021	6	6	3	50%
2020	9	9	6	67%

(Student Initial/Date)_____/____

Initial only after you have had sufficient time

to read and understand the information.

2. Job Placement Rates (Includes data for the two calendar years prior to reporting)

Calendar Year	Number of Students Who Began Program	Number of Graduates	Graduates Available for Employment	Graduates Employed in the Field	Placement Rate % Employed in the Field
2021	6	3	3	0	0
2020	9	6	6	0	0

You may obtain from the institution a list of the employment positions determined to be in the field for which a Student received education and training. Please ask your enrollment representative for this information.

(Student Initial/Date)_____/

Initial only after you have had sufficient time

to read and understand the information.

3. <u>Gainfully Employed Categories (Includes data for the two calendar years prior to reporting)</u> Part-Time vs. Full-Time Employment

Calendar Year	Graduates Employed in the Field 20-29 Hours Per Week	Graduates Employed in the Field at Least 30 Hours Per Week	Total Graduates Employed in the Field
2021	0	0	0
2020	0	0	0

(Student Initial/Date)____

Initial only after you have had sufficient time to read and understand the information.



4. Single Position vs. Concurrent Aggregated Position

Calendar Year	Graduates Employed in the Field in a Single Position	Graduates Employed in the Field in Concurrent Aggregated Positions	Total Graduates Employed in the Field
2021	0	0	0
2020	0	0	0

(Student Initial/Date)

Initial only after you have had sufficient time to read and understand the information.

5. Self-Employed/Freelance Positions

Calendar Year	Graduates Employed who are Self- Employed or Working Freelance	Total Graduates Employed in the Field
2021	0	0
2020	0	0

(Student Initial/Date)_____/__

Initial only after you have had sufficient time to read and understand the information.

6. Institutional Employment

Calendar Year	Graduates Employed in the field who are Employed by the Institution, an Employer Owned by the Institution, or an Employer who Shares Ownership with the Institution.	Total Graduates Employed in the Field
2021	0	0
2020	0	0

(Student Initial/Date)_____

Initial only after you have had sufficient time

to read and understand the information.

7. License Examination Passage Rates (includes data for the two calendar years prior to reporting)



800.861.6400 www.myunion.edu

School Performance Fact Sheet

CALENDAR YEARS 2021 and 2020

** Not applicable. UI&U does not offer any programs that prepare for state registration or licensing exams. **

First Available Exam Date	Date Exam Results Announced	Total Graduates Employed in the Field	Number of Graduates in Calendar Year	Number of Graduates Taking Exam	Number Who Passed Exam	Number Who Failed Exam	Passage Rate
NA	NA	NA	NA	NA	NA	NA	NA

(Student Initial/Date)____/___ Initial only after you have had sufficient time to read and understand the information.

8. <u>Salary and Wage Information (Includes data for the two calendar years prior to reporting)</u> Annual Salary and Wages Reported for Graduates Employed in the Field

Calendar Year	Graduates Available for Employment	Graduates Employed in the Field	\$15,000.0 0 - \$20,000.0 0	0 -	\$25,0001.0 0 - \$30,000.00	0 -	No Salary Information Reported
2021	3	0	0	0	0	0	0
2020	6	0	0	0	0	0	0

A list of sources used to substantiate salary disclosures is available from the School. Please ask your enrollment representative for this information.

(Student Initial/Date)/	
Initial only after you have had suff	icient time
to read and understand the in	formation.

9. <u>Cost of Educational Program</u>: Estimated Total charges for the program for students completing ontime in **2021 and 2020 = \$23,664.00.** Additional charges may be incurred if the program is not completed on-time.

> (Student Initial/Date)____/ Initial only after you have had sufficient time to read and understand the information.

10. Federal Student Loan Debt



School Performance Fact Sheet CALENDAR YEARS 2021 and 2020

Calendar Year	Most recent three year cohort default rate, as reported by the United States Department of Education. ⁽¹⁾	The percentage of enrolled students in Fall 2021 & Fall 2020 receiving federal student loans to pay for this program. ⁽²⁾	The average amount of federal student loan debt of 2021 & 2020 graduates who took out federal student loans at this institution. ⁽²⁾	The percentage of graduates in 2021 & 2020 who took out federal student loans to pay for this program. (2)
2021	1.4% (FY2019)	67%	\$11,745 (2021) All Undergraduate	80%
2020	1.4% (FY2019)	56%	\$10,332 (2020) All Undergraduate	50%

- (1) The percentage of students who defaulted on their federal student loans is called the Cohort Default Rate (CDR). It shows the percentage of this school's students who were more than 270 days (9 months) behind on their federal student loans within three years of when the first payment was due. This is the most recent CDR reported by the U.S. Department of Education.
- (2) Calculation and data are derived from NCES-IPEDS as reported in the Student Financial Aid Component in the Fall 2020 and Fall 2021 collections, Group 1 (All Undergraduates).

(Student Initial/Date)____/____ Initial only after you have had sufficient time

to read and understand the information.

This fact sheet is filed with the Bureau for Private Postsecondary Education. Regardless of any information you may have relating to completion rates, placement rates, starting salaries, or license exam passage rates, this fact sheet contains the information as calculated pursuant to state law.

Any questions a student may have regarding this fact sheet that have not been satisfactorily answered by the institution may be directed to the Bureau for Private Postsecondary Education at 1747 N. Market Blvd, Suite 225, Sacramento, CA 95834, <u>www.bppe.ca.gov</u>., toll-free telephone number 888-370-7589 or by fax (916) 263-1897.


STUDENT NAME - PRINT

STUDENT e-SIGNATURE

DATE

SCHOOL OFFICIAL e-SIGNATURE

DATE



Definitions

- "Number of Students Who Began the Program" means the number of students who began a program who were scheduled to complete the program within 100% of the published program length within the reporting calendar year and excludes all students who cancelled during the cancellation period.
- "Students Available for Graduation" is the number of students who began the program minus the number of students who have died, been incarcerated, or been called to active military duty.
- "Number of On-time Graduates" is the number of students who completed the program within 100% of the published program length within the reporting calendar year.
- "On-time Completion Rate" is the number of on-time graduates divided by the number of students available for graduation.
- "150% Graduates" is the number of students who completed the program within 150% of the program length (includes on-time graduates).
- "150% Completion Rate" is the number of students who completed the program in the reported calendar year within 150% of the published program length, including on-time graduates, divided by the number of students available for graduation.
- "Graduates Available for Employment" means the number of graduates minus the number of graduates unavailable for employment.
- "Graduates Unavailable for Employment" means the graduates who, after graduation, die, become incarcerated, are called to active military duty, are international students that leave the United States or do not have a visa allowing employment in the United States, or are continuing their education in an accredited or bureau-approved postsecondary institution.
- "Graduates Employed in the Field" means graduates who beginning within six months after a student completes the applicable educational program are gainfully employed, whose employment has been reported, and for whom the institution has documented verification of employment. For occupations for which the state requires passing an examination, the six months period begins after the



announcement of the examination results for the first examination available after a student completes an applicable educational program.

- "Placement Rate Employed in the Field" is calculated by dividing the number of graduates gainfully employed in the field by the number of graduates available for employment.
- "Number of Graduates Taking Exam" is the number of graduates who took the first available exam in the reported calendar year.
- "First Available Exam Date" is the date for the first available exam after a student completed a program.
- "Passage Rate" is calculated by dividing the number of graduates who passed the exam by the number of graduates who took the reported licensing exam.
- "Number Who Passed First Available Exam" is the number of graduates who took and passed the first available licensing exam after completing the program.
- "Salary" is as reported by graduate or graduate's employer.
- "No Salary Information Reported" is the number of graduates for whom, after making reasonable attempts, the school was not able to obtain salary information.



SEPARATE STATEMENT: STUDENT'S RIGHT TO WITHDRAW/CANCEL

Withdrawal and Tuition Refund Policy - A withdrawal is considered to be a complete withdrawal from the university. The date of withdrawal is the earlier of:

- The date the student notifies the university; or
- The ending date of the previous term if the student fails to register for a new term/session; or
- The date the student specifies as the date of withdrawal if this date is after the date of notification.

The withdrawal can be written or verbal and sent directly to either the student's program office or communicated directly to the Registrar's Office. When a student withdraws from the university prior to the end of a term/session all incomplete courses for which the student is currently registered at the time of withdrawal will be recorded as W (withdrawn) on the student's transcript. If the withdrawal is effective at the end of the term/session, the grade as supplied by the evaluating faculty for each course will be posted to the student's transcript. A student who fails to notify Union Institute & University of withdrawal from the program is financially responsible for all tuition and fees charged for the complete term/session. Tuition is not prorated for coursework with earned academic credit. Refunds are determined by the effective date of a withdrawal. Tuition is adjusted when students withdraw completely from the program. The amount of the refund, if applicable, will be determined by the effective date of the withdrawal per the Schedule of Refunds. To view the appropriate refund and registration policies see this web page: https://myunion.edu/current-students/financial-resources/



School Performance Fact Sheet CALENDAR YEARS 2020 and 2021

Credential/Program Level:	Graduate Certificate in Online Teaching and Learning
Degree:	Certificate
Major:	Online Teaching and Learning
CIP Code:	13.1211
Credits Required:	12
Program Length:	32 Weeks

NEW PROGRAM: This program is new. Therefore, the number of students who graduate, the number of students who are placed, or the starting salary you can earn after finishing the educational program are unknown at this time. Information regarding general salary and placement statistics may be available from government sources or from the institution, but is not equivalent to actual performance data. CEC 94910(e), 5 CCR 74112(b)

The date the program began:	The estimated date of availability for two full years of data:
8/29/2022	4/9/2025

Student's Initial's: _____ Date: _____

Initial only after you have had sufficient time to read and understand the information

1. On-Time Completion Rates (Graduation Rates): Includes data for the two calendar years prior to reporting.

Calendar Year	Number of Students Who Began Program	Students Available for Graduation	Number of On-Time Graduates	On-Time Completion Rate
2021	0	0	0	0%
2020	0	0	0	0%

(Student Initial/Date)_____/____

Initial only after you have had sufficient time

to read and understand the information.

2. Job Placement Rates (Includes data for the two calendar years prior to reporting)

Calendar Year	Number of Students Who Began Program	Number of Graduates	Graduates Available for Employment	Graduates Employed in the Field	Placement Rate % Employed in the Field
2021	0	0	0	0	0
2020	0	0	0	0	0

You may obtain from the institution a list of the employment positions determined to be in the field for which a Student received education and training. Please ask your enrollment representative for this information.

(Student Initial/Date)_____/_____

Initial only after you have had sufficient time

to read and understand the information.

3. <u>Gainfully Employed Categories (Includes data for the two calendar years prior to reporting)</u> Part-Time vs. Full-Time Employment

Calendar Year	Graduates Employed in the Field 20-29 Hours Per Week	Graduates Employed in the Field at Least 30 Hours Per Week	Total Graduates Employed in the Field
2021	0	0	0
2020	0	0	0

(Student Initial/Date)_____/_

Initial only after you have had sufficient time to read and understand the information.

Revision Date: May 1, 2019 Certificate - OTL

4. Single Position vs. Concurrent Aggregated Position

Calendar Year	Graduates Employed in the Field in a Single Position	Graduates Employed in the Field in Concurrent Aggregated Positions	Total Graduates Employed in the Field
2021	0	0	0
2020	0	0	0

(Student Initial/Date)____/

Initial only after you have had sufficient time to read and understand the information.

5. Self-Employed/Freelance Positions

Calendar Year	Graduates Employed who are Self- Employed or Working Freelance	Total Graduates Employed in the Field
2021	0	0
2020	0	0

(Student Initial/Date)_____/____

Initial only after you have had sufficient time to read and understand the information.

6. Institutional Employment

Calendar Year	Graduates Employed in the field who are Employed by the Institution, an Employer Owned by the Institution, or an Employer who Shares Ownership with the Institution.	Total Graduates Employed in the Field
2021	0	0
2020	0	0

(Student Initial/Date)____/____ Initial only after you have had sufficient time

to read and understand the information.

7. License Examination Passage Rates (includes data for the two calendar years prior to reporting)

** Not applicable. UI&U does not offer any programs that prepare for state registration or licensing exams. **

First Available Exam Date	Date Exam Results Announced	Total Graduates Employed in the Field	Number of Graduates in Calendar Year	Number of Graduates Taking Exam	Number Who Passed Exam	Number Who Failed Exam	Passage Rate
NA	NA	NA	NA	NA	NA	NA	NA

(Student Initial/Date)____/___ Initial only after you have had sufficient

Initial only after you have had sufficient time to read and understand the information.

8. <u>Salary and Wage Information (Includes data for the two calendar years prior to reporting)</u> Annual Salary and Wages Reported for Graduates Employed in the Field

Calendar Year	Graduates Available for Employment	Graduates Employed in the Field	\$15,000.00 - \$20,000.00	\$20,0001.0 0 - \$25,000.00	\$25,0001.0 0 - \$30,000.00	\$30,0001.0 0 - \$35,000.00	No Salary Information Reported
2021	0	0	0	0	0	0	0
2020	0	0	0	0	0	0	0

A list of sources used to substantiate salary disclosures is available from the School. Please ask your enrollment representative for this information.

(Student Initial/Date) / / / / Initial only after you have had sufficient time to read and understand the information.

9. <u>Cost of Educational Program</u>: Estimated Total charges for the program for students completing ontime in **2021 and 2020 = .** Additional charges may be incurred if the program is not completed on-time.

> (Student Initial/Date)____/____ Initial only after you have had sufficient time to read and understand the information.

10. Federal Student Loan Debt

Calendar Year	Most recent three year cohort default rate, as reported by the United States Department of Education. ⁽¹⁾	The percentage of enrolled students in Fall 2021 & Fall 2020 receiving federal student loans to pay for this program. ⁽²⁾	The average amount of federal student loan debt of 2021 & 2020 graduates who took out federal student loans at this institution. ⁽²⁾	The percentage of graduates in 2021 & 2020 who took out federal student loans to pay for this program. (2)
2021	1.4% (FY2019)	0%	\$11,745 (2021) All Undergraduate	0%
2020	1.4% (FY2019)	0%	\$10,332 (2020) All Undergraduate	0%

- (1) The percentage of students who defaulted on their federal student loans is called the Cohort Default Rate (CDR). It shows the percentage of this school's students who were more than 270 days (9 months) behind on their federal student loans within three years of when the first payment was due. This is the most recent CDR reported by the U.S. Department of Education.
- (2) Calculation and data are derived from NCES-IPEDS as reported in the Student Financial Aid Component in the Fall 2020 and Fall 2021 collections, Group 1 (All Undergraduates).

This fact sheet is filed with the Bureau for Private Postsecondary Education. Regardless of any information you may have relating to completion rates, placement rates, starting salaries, or license exam passage rates, this fact sheet contains the information as calculated pursuant to state law.

Revision Date: May 1, 2019 *Certificate - OTL* Any questions a student may have regarding this fact sheet that have not been satisfactorily answered by the institution may be directed to the Bureau for Private Postsecondary Education at 1747 N. Market Blvd, Suite 225, Sacramento, CA 95834, <u>www.bppe.ca.gov</u>., toll-free telephone number 888-370-7589 or by fax (916) 263-1897.

STUDENT NAME - PRINT

STUDENT e-SIGNATURE

DATE

SCHOOL OFFICIAL e-SIGNATURE

DATE

Definitions

- "Number of Students Who Began the Program" means the number of students who began a program who were scheduled to complete the program within 100% of the published program length within the reporting calendar year and excludes all students who cancelled during the cancellation period.
- "Students Available for Graduation" is the number of students who began the program minus the number of students who have died, been incarcerated, or been called to active military duty.
- "Number of On-time Graduates" is the number of students who completed the program within 100% of the published program length within the reporting calendar year.
- "On-time Completion Rate" is the number of on-time graduates divided by the number of students available for graduation.
- "150% Graduates" is the number of students who completed the program within 150% of the program length (includes on-time graduates).
- "150% Completion Rate" is the number of students who completed the program in the reported calendar year within 150% of the published program length, including on-time graduates, divided by the number of students available for graduation.
- "Graduates Available for Employment" means the number of graduates minus the number of graduates unavailable for employment.
- "Graduates Unavailable for Employment" means the graduates who, after graduation, die, become incarcerated, are called to active military duty, are international students that leave the United States or do not have a visa allowing employment in the United States, or are continuing their education in an accredited or bureau-approved postsecondary institution.
- "Graduates Employed in the Field" means graduates who beginning within six months after a student completes the applicable educational program are gainfully employed, whose employment has been reported, and for whom the institution has documented verification of employment. For occupations for which the state requires passing an examination, the six months period begins after the announcement of the examination results for the first examination available after a student completes an applicable educational program.
- "Placement Rate Employed in the Field" is calculated by dividing the number of graduates gainfully employed in the field by the number of graduates available for employment.

- "Number of Graduates Taking Exam" is the number of graduates who took the first available exam in the reported calendar year.
- "First Available Exam Date" is the date for the first available exam after a student completed a program.
- "Passage Rate" is calculated by dividing the number of graduates who passed the exam by the number of graduates who took the reported licensing exam.
- "Number Who Passed First Available Exam" is the number of graduates who took and passed the first available licensing exam after completing the program.
- "Salary" is as reported by graduate or graduate's employer.
- "No Salary Information Reported" is the number of graduates for whom, after making reasonable attempts, the school was not able to obtain salary information.

SEPARATE STATEMENT: STUDENT'S RIGHT TO WITHDRAW/CANCEL

Withdrawal and Tuition Refund Policy - A withdrawal is considered to be a complete withdrawal from the university. The date of withdrawal is the earlier of:

- The date the student notifies the university; or
- The ending date of the previous term if the student fails to register for a new term/session; or

• The date the student specifies as the date of withdrawal if this date is after the date of notification. The withdrawal can be written or verbal and sent directly to either the student's program office or communicated directly to the Registrar's Office. When a student withdraws from the university prior to the end of a term/session all incomplete courses for which the student is currently registered at the time of withdrawal will be recorded as W (withdrawn) on the student's transcript. If the withdrawal is effective at the end of the term/session, the grade as supplied by the evaluating faculty for each course will be posted to the student's transcript. A student who fails to notify Union Institute & University of withdrawal from the program is financially responsible for all tuition and fees charged for the complete term/session. Tuition is not prorated for coursework with earned academic credit. Refunds are determined by the effective date of a withdrawal. Tuition is adjusted when students withdraw completely from the program. The amount of the refund, if applicable, will be determined by the effective date of the withdrawal per the Schedule of Refunds. To view the appropriate refund and registration policies see this web page: <u>https://myunion.edu/current-</u> students/financial-resources/

Student Signature

Employee Signature:

Date

Date



Sacramento, CA 95834

800.861.6400 www.myunion.edu

School Performance Fact Sheet

CALENDAR YEARS 2021 and 2020

Credential/Program Level:	Doctor of Philosophy with a major in Interdisciplinary Studies
Degree:	Doctor of Philosophy with a major in Interdisciplinary Studies
Major:	Ph.D. in Interdisciplinary Studies
CIP Code:	30.9999
Credits Required:	66
Program Length:	190 Weeks

1. On-Time Completion Rates (Graduation Rates): Includes data for the two calendar years prior to reporting.

Calendar Year	Number of Students Who Began Program	Students Available for GraduationNumber of On Graduate		On-Time Completion Rate
2021	3	3	1	33%
2020	2	2	2	100%

(Student Initial/Date)_____/____

Initial only after you have had sufficient time

to read and understand the information.

2. Job Placement Rates (Includes data for the two calendar years prior to reporting)

Calendar Year	Number of Students Who Began Program	Number of Graduates	Graduates Available for Employment	Graduates Employed in the Field	Placement Rate % Employed in the Field
2021	3	1	1	0	0
2020	2	2	2	0	0

You may obtain from the institution a list of the employment positions determined to be in the field for which a Student received education and training. Please ask your enrollment representative for this information.

(Student Initial/Date)_____/

Initial only after you have had sufficient time

to read and understand the information.

3. <u>Gainfully Employed Categories (Includes data for the two calendar years prior to reporting)</u> Part-Time vs. Full-Time Employment

Calendar Year	Graduates Employed in the Field 20-29 Hours Per Week	Graduates Employed in the Field at Least 30 Hours Per Week	Total Graduates Employed in the Field
2021	0	0	0
2020	0	0	0

(Student Initial/Date)____

Initial only after you have had sufficient time to read and understand the information.



4. Single Position vs. Concurrent Aggregated Position

Calendar Year	Graduates Employed in the Field in a Single Position	Graduates Employed in the Field in Concurrent Aggregated Positions	Total Graduates Employed in the Field	
2021	0	0	0	
2020	0	0	0	

(Student Initial/Date)

Initial only after you have had sufficient time to read and understand the information.

5. Self-Employed/Freelance Positions

Calendar Year Graduates Employed who are Self- Employed or Working Freelance		Total Graduates Employed in the Field	
2021	0	0	
2020	0	0	

(Student Initial/Date)_____/__

Initial only after you have had sufficient time to read and understand the information.

6. Institutional Employment

Calendar Year	Graduates Employed in the field who are Employed by the Institution, an Employer Owned by the Institution, or an Employer who Shares Ownership with the Institution.	Total Graduates Employed in the Field
2021	0	0
2020	0	0

(Student Initial/Date)_____

Initial only after you have had sufficient time

to read and understand the information.

7. License Examination Passage Rates (includes data for the two calendar years prior to reporting)



800.861.6400 www.myunion.edu

School Performance Fact Sheet

CALENDAR YEARS 2021 and 2020

** Not applicable. UI&U does not offer any programs that prepare for state registration or licensing exams. **

First Available Exam Date	Date Exam Results Announced	Total Graduates Employed in the Field	Number of Graduates in Calendar Year	Number of Graduates Taking Exam	Number Who Passed Exam	Number Who Failed Exam	Passage Rate
NA	NA	NA	NA	NA	NA	NA	NA

(Student Initial/Date)____/___ Initial only after you have had sufficient time to read and understand the information.

8. <u>Salary and Wage Information (Includes data for the two calendar years prior to reporting)</u> Annual Salary and Wages Reported for Graduates Employed in the Field

Calendar Year	Graduates Available for Employment	Graduates Employed in the Field	\$15,000.0 0 - \$20,000.0 0	0 -	\$25,0001.0 0 - \$30,000.00	0 -	No Salary Information Reported
2021	1	0	0	0	0	0	0
2020	2	0	0	0	0	0	0

A list of sources used to substantiate salary disclosures is available from the School. Please ask your enrollment representative for this information.

(Student Initial/Date)/
Initial only after you have had sufficient time
to read and understand the information.

9. <u>Cost of Educational Program</u>: Estimated Total charges for the program for students completing ontime in **2021 and 2020 = \$80,556.00.** Additional charges may be incurred if the program is not completed on-time.

> (Student Initial/Date)____/ Initial only after you have had sufficient time to read and understand the information.

10. Federal Student Loan Debt



School Performance Fact Sheet CALENDAR YEARS 2021 and 2020

Calendar Year	Most recent three year cohort default rate, as reported by the United States Department of Education. ⁽¹⁾	The percentage of enrolled students in Fall 2021 & Fall 2020 receiving federal student loans to pay for this program. ⁽²⁾	The average amount of federal student loan debt of 2021 & 2020 graduates who took out federal student loans at this institution. ⁽²⁾	The percentage of graduates in 2021 & 2020 who took out federal student loans to pay for this program. (2)
2021	1.4% (FY2019)	100%	\$11,745 (2021) All Undergraduate	100%
2020	1.4% (FY2019)	50%	\$10,332 (2020) All Undergraduate	50%

- (1) The percentage of students who defaulted on their federal student loans is called the Cohort Default Rate (CDR). It shows the percentage of this school's students who were more than 270 days (9 months) behind on their federal student loans within three years of when the first payment was due. This is the most recent CDR reported by the U.S. Department of Education.
- (2) Calculation and data are derived from NCES-IPEDS as reported in the Student Financial Aid Component in the Fall 2020 and Fall 2021 collections, Group 1 (All Undergraduates).

(Student Initial/Date)____/____/ Initial only after you have had sufficient time

to read and understand the information.

This fact sheet is filed with the Bureau for Private Postsecondary Education. Regardless of any information you may have relating to completion rates, placement rates, starting salaries, or license exam passage rates, this fact sheet contains the information as calculated pursuant to state law.

Any questions a student may have regarding this fact sheet that have not been satisfactorily answered by the institution may be directed to the Bureau for Private Postsecondary Education at 1747 N. Market Blvd, Suite 225, Sacramento, CA 95834, <u>www.bppe.ca.gov</u>., toll-free telephone number 888-370-7589 or by fax (916) 263-1897.


STUDENT NAME - PRINT

STUDENT e-SIGNATURE

DATE

SCHOOL OFFICIAL e-SIGNATURE

DATE



Definitions

- "Number of Students Who Began the Program" means the number of students who began a program who were scheduled to complete the program within 100% of the published program length within the reporting calendar year and excludes all students who cancelled during the cancellation period.
- "Students Available for Graduation" is the number of students who began the program minus the number of students who have died, been incarcerated, or been called to active military duty.
- "Number of On-time Graduates" is the number of students who completed the program within 100% of the published program length within the reporting calendar year.
- "On-time Completion Rate" is the number of on-time graduates divided by the number of students available for graduation.
- "150% Graduates" is the number of students who completed the program within 150% of the program length (includes on-time graduates).
- "150% Completion Rate" is the number of students who completed the program in the reported calendar year within 150% of the published program length, including on-time graduates, divided by the number of students available for graduation.
- "Graduates Available for Employment" means the number of graduates minus the number of graduates unavailable for employment.
- "Graduates Unavailable for Employment" means the graduates who, after graduation, die, become incarcerated, are called to active military duty, are international students that leave the United States or do not have a visa allowing employment in the United States, or are continuing their education in an accredited or bureau-approved postsecondary institution.
- "Graduates Employed in the Field" means graduates who beginning within six months after a student completes the applicable educational program are gainfully employed, whose employment has been reported, and for whom the institution has documented verification of employment. For occupations for which the state requires passing an examination, the six months period begins after the



announcement of the examination results for the first examination available after a student completes an applicable educational program.

- "Placement Rate Employed in the Field" is calculated by dividing the number of graduates gainfully employed in the field by the number of graduates available for employment.
- "Number of Graduates Taking Exam" is the number of graduates who took the first available exam in the reported calendar year.
- "First Available Exam Date" is the date for the first available exam after a student completed a program.
- "Passage Rate" is calculated by dividing the number of graduates who passed the exam by the number of graduates who took the reported licensing exam.
- "Number Who Passed First Available Exam" is the number of graduates who took and passed the first available licensing exam after completing the program.
- "Salary" is as reported by graduate or graduate's employer.
- "No Salary Information Reported" is the number of graduates for whom, after making reasonable attempts, the school was not able to obtain salary information.



SEPARATE STATEMENT: STUDENT'S RIGHT TO WITHDRAW/CANCEL

Withdrawal and Tuition Refund Policy - A withdrawal is considered to be a complete withdrawal from the university. The date of withdrawal is the earlier of:

- The date the student notifies the university; or
- The ending date of the previous term if the student fails to register for a new term/session; or
- The date the student specifies as the date of withdrawal if this date is after the date of notification.

The withdrawal can be written or verbal and sent directly to either the student's program office or communicated directly to the Registrar's Office. When a student withdraws from the university prior to the end of a term/session all incomplete courses for which the student is currently registered at the time of withdrawal will be recorded as W (withdrawn) on the student's transcript. If the withdrawal is effective at the end of the term/session, the grade as supplied by the evaluating faculty for each course will be posted to the student's transcript. A student who fails to notify Union Institute & University of withdrawal from the program is financially responsible for all tuition and fees charged for the complete term/session. Tuition is not prorated for coursework with earned academic credit. Refunds are determined by the effective date of a withdrawal. Tuition is adjusted when students withdraw completely from the program. The amount of the refund, if applicable, will be determined by the effective date of the withdrawal per the Schedule of Refunds. To view the appropriate refund and registration policies see this web page: https://myunion.edu/current-students/financial-resources/



School Performance Fact Sheet CALENDAR YEARS 2020 and 2021

Credential/Program Level:	Doctor of Philosophy- All But Dissertation
Degree:	PHD-ABD
Major:	All But Dissertation - IDS
CIP Code:	30.9999
Credits Required:	12
Program Length:	9 Weeks

NEW PROGRAM: This program is new. Therefore, the number of students who graduate, the number of students who are placed, or the starting salary you can earn after finishing the educational program are unknown at this time. Information regarding general salary and placement statistics may be available from government sources or from the institution, but is not equivalent to actual performance data. CEC 94910(e), 5 CCR 74112(b)

The date the program began:	The estimated date of availability for two full years of data:
9/27/2021	11/29/2023

Student's Initial's: _____ Date: _____

Initial only after you have had sufficient time to read and understand the information

1. On-Time Completion Rates (Graduation Rates): Includes data for the two calendar years prior to reporting.

Calendar Year	Number of Students Who Began Program	Students Available for Graduation	Number of On-Time Graduates	On-Time Completion Rate
2021	0	0	0	0%
2020	0		0	0%

(Student Initial/Date)_____/___

Initial only after you have had sufficient time

to read and understand the information.

2. Job Placement Rates (Includes data for the two calendar years prior to reporting)

Calendar Year	Number of Students Who Began Program	Number of Graduates	Graduates Available for Employment	Graduates Employed in the Field	Placement Rate % Employed in the Field
2021	0	0	0	0	0
2020	0	0	0	0	0

You may obtain from the institution a list of the employment positions determined to be in the field for which a Student received education and training. Please ask your enrollment representative for this information.

(Student Initial/Date)_____/_____

Initial only after you have had sufficient time

to read and understand the information.

3. <u>Gainfully Employed Categories (Includes data for the two calendar years prior to reporting)</u> Part-Time vs. Full-Time Employment

Calendar Year	Graduates Employed in the Field 20-29 Hours Per Week	Graduates Employed in the Field at Least 30 Hours Per Week	Total Graduates Employed in the Field
2021	0	0	0
2020	0	0	0

(Student Initial/Date)_____/_

Initial only after you have had sufficient time to read and understand the information.

4. Single Position vs. Concurrent Aggregated Position

Calendar Year	Graduates Employed in the Field in a Single Position	Graduates Employed in the Field in Concurrent Aggregated Positions	Total Graduates Employed in the Field
2021	0	0	0
2020	0	0	0

(Student Initial/Date)____/___

Initial only after you have had sufficient time to read and understand the information.

5. Self-Employed/Freelance Positions

Calendar Year	Graduates Employed who are Self- Employed or Working Freelance	Total Graduates Employed in the Field
2021	0	0
2020	0	0

(Student Initial/Date)_____/____

Initial only after you have had sufficient time to read and understand the information.

6. Institutional Employment

Calendar Year	Graduates Employed in the field who are Employed by the Institution, an Employer Owned by the Institution, or an Employer who Shares Ownership with the Institution.	Total Graduates Employed in the Field
2021	0	0
2020	0	0

(Student Initial/Date)____/___ Initial only after you have had sufficient time

to read and understand the information.

7. License Examination Passage Rates (includes data for the two calendar years prior to reporting)

** Not applicable. UI&U does not offer any programs that prepare for state registration or licensing exams. **

First Available Exam Date	Date Exam Results Announced	Total Graduates Employed in the Field	Number of Graduates in Calendar Year	Number of Graduates Taking Exam	Number Who Passed Exam	Number Who Failed Exam	Passage Rate
NA	NA	NA	NA	NA	NA	NA	NA

Initial only after you have had sufficient time to read and understand the information.

8. <u>Salary and Wage Information (Includes data for the two calendar years prior to reporting)</u> Annual Salary and Wages Reported for Graduates Employed in the Field

Calendar Year	Graduates Available for Employment	Graduates Employed in the Field	\$15,000.00 - \$20,000.00	\$20,0001.0 0 - \$25,000.00	\$25,0001.0 0 - \$30,000.00	\$30,0001.0 0 - \$35,000.00	No Salary Information Reported
2021	0	0	0	0	0	0	0
2020	0	0	0	0	0	0	0

A list of sources used to substantiate salary disclosures is available from the School. Please ask your enrollment representative for this information.

(Student Initial/Date)____/____ Initial only after you have had sufficient time to read and understand the information.

9. <u>Cost of Educational Program</u>: Estimated Total charges for the program for students completing ontime in **2021 and 2020 = .** Additional charges may be incurred if the program is not completed on-time.

> (Student Initial/Date)____/____ Initial only after you have had sufficient time to read and understand the information.

10. Federal Student Loan Debt

Calendar Year	Most recent three year cohort default rate, as reported by the United States Department of Education. ⁽¹⁾	The percentage of enrolled students in Fall 2021 & Fall 2020 receiving federal student loans to pay for this program. ⁽²⁾	The average amount of federal student loan debt of 2021 & 2020 graduates who took out federal student loans at this institution. ⁽²⁾	The percentage of graduates in 2021 & 2020 who took out federal student loans to pay for this program. (2)
2021	1.4% (FY2019)	0%	\$11,745 (2021) All Undergraduate	0%
2020	1.4% (FY2019)	0%	\$10,332 (2020) All Undergraduate	0%

- (1) The percentage of students who defaulted on their federal student loans is called the Cohort Default Rate (CDR). It shows the percentage of this school's students who were more than 270 days (9 months) behind on their federal student loans within three years of when the first payment was due. This is the most recent CDR reported by the U.S. Department of Education.
- (2) Calculation and data are derived from NCES-IPEDS as reported in the Student Financial Aid Component in the Fall 2020 and Fall 2021 collections, Group 1 (All Undergraduates).

to read and understand the information

This fact sheet is filed with the Bureau for Private Postsecondary Education. Regardless of any information you may have relating to completion rates, placement rates, starting salaries, or license exam passage rates, this fact sheet contains the information as calculated pursuant to state law.

Revision Date: May 1, 2019 PHD-ABD - IDS Any questions a student may have regarding this fact sheet that have not been satisfactorily answered by the institution may be directed to the Bureau for Private Postsecondary Education at 1747 N. Market Blvd, Suite 225, Sacramento, CA 95834, <u>www.bppe.ca.gov</u>., toll-free telephone number 888-370-7589 or by fax (916) 263-1897.

STUDENT NAME - PRINT

STUDENT e-SIGNATURE

DATE

SCHOOL OFFICIAL e-SIGNATURE

DATE

Definitions

- "Number of Students Who Began the Program" means the number of students who began a program who were scheduled to complete the program within 100% of the published program length within the reporting calendar year and excludes all students who cancelled during the cancellation period.
- "Students Available for Graduation" is the number of students who began the program minus the number of students who have died, been incarcerated, or been called to active military duty.
- "Number of On-time Graduates" is the number of students who completed the program within 100% of the published program length within the reporting calendar year.
- "On-time Completion Rate" is the number of on-time graduates divided by the number of students available for graduation.
- "150% Graduates" is the number of students who completed the program within 150% of the program length (includes on-time graduates).
- "150% Completion Rate" is the number of students who completed the program in the reported calendar year within 150% of the published program length, including on-time graduates, divided by the number of students available for graduation.
- "Graduates Available for Employment" means the number of graduates minus the number of graduates unavailable for employment.
- "Graduates Unavailable for Employment" means the graduates who, after graduation, die, become incarcerated, are called to active military duty, are international students that leave the United States or do not have a visa allowing employment in the United States, or are continuing their education in an accredited or bureau-approved postsecondary institution.
- "Graduates Employed in the Field" means graduates who beginning within six months after a student completes the applicable educational program are gainfully employed, whose employment has been reported, and for whom the institution has documented verification of employment. For occupations for which the state requires passing an examination, the six months period begins after the announcement of the examination results for the first examination available after a student completes an applicable educational program.
- "Placement Rate Employed in the Field" is calculated by dividing the number of graduates gainfully employed in the field by the number of graduates available for employment.

- "Number of Graduates Taking Exam" is the number of graduates who took the first available exam in the reported calendar year.
- "First Available Exam Date" is the date for the first available exam after a student completed a program.
- "Passage Rate" is calculated by dividing the number of graduates who passed the exam by the number of graduates who took the reported licensing exam.
- "Number Who Passed First Available Exam" is the number of graduates who took and passed the first available licensing exam after completing the program.
- "Salary" is as reported by graduate or graduate's employer.
- "No Salary Information Reported" is the number of graduates for whom, after making reasonable attempts, the school was not able to obtain salary information.

SEPARATE STATEMENT: STUDENT'S RIGHT TO WITHDRAW/CANCEL

Withdrawal and Tuition Refund Policy - A withdrawal is considered to be a complete withdrawal from the university. The date of withdrawal is the earlier of:

- The date the student notifies the university; or
- The ending date of the previous term if the student fails to register for a new term/session; or

• The date the student specifies as the date of withdrawal if this date is after the date of notification. The withdrawal can be written or verbal and sent directly to either the student's program office or communicated directly to the Registrar's Office. When a student withdraws from the university prior to the end of a term/session all incomplete courses for which the student is currently registered at the time of withdrawal will be recorded as W (withdrawn) on the student's transcript. If the withdrawal is effective at the end of the term/session, the grade as supplied by the evaluating faculty for each course will be posted to the student's transcript. A student who fails to notify Union Institute & University of withdrawal from the program is financially responsible for all tuition and fees charged for the complete term/session. Tuition is not prorated for coursework with earned academic credit. Refunds are determined by the effective date of a withdrawal. Tuition is adjusted when students withdraw completely from the program. The amount of the refund, if applicable, will be determined by the effective date of the withdrawal per the Schedule of Refunds. To view the appropriate refund and registration policies see this web page: <u>https://myunion.edu/current-</u> students/financial-resources/

Student Signature

Employee Signature:

Date

Date



Sacramento, CA 95834

800.861.6400 www.myunion.edu

School Performance Fact Sheet

CALENDAR YEARS 2021 and 2020

Credential/Program Level:	Bachelor of Arts with a major in Psychology	
Degree:	Bachelor of Arts	
Major:	Psychology	
CIP Code:	42.0101	
Credits Required:	120	
Program Length:	160 Weeks	

1. On-Time Completion Rates (Graduation Rates): Includes data for the two calendar years prior to reporting.

Calendar Year	Number of Students Who Began Program	Students Available for Graduation	Number of On-Time Graduates	On-Time Completion Rate
2021	2	2	0	0%
2020	0	0	0	0%

(Student Initial/Date)_____/____

Initial only after you have had sufficient time

to read and understand the information.

2. Job Placement Rates (Includes data for the two calendar years prior to reporting)

Calendar Year	Number of Students Who Began Program	Number of Graduates	Graduates Available for Employment	Graduates Employed in the Field	Placement Rate % Employed in the Field
2021	2	0	0	0	0
2020	0	0	0	0	0

You may obtain from the institution a list of the employment positions determined to be in the field for which a Student received education and training. Please ask your enrollment representative for this information.

(Student Initial/Date)_____/_

Initial only after you have had sufficient time

to read and understand the information.

3. <u>Gainfully Employed Categories (Includes data for the two calendar years prior to reporting)</u> Part-Time vs. Full-Time Employment

Calendar Year	Graduates Employed in the Field 20-29 Hours Per Week	Graduates Employed in the Field at Least 30 Hours Per Week	Total Graduates Employed in the Field	
2021	0	0	0	
2020	0	0	0	

(Student Initial/Date)____

Initial only after you have had sufficient time to read and understand the information.



4. Single Position vs. Concurrent Aggregated Position

Calendar Year	Graduates Employed in the Field in a Single Position	Graduates Employed in the Field in Concurrent Aggregated Positions	Total Graduates Employed in the Field
2021	0	0	0
2020	0	0	0

(Student Initial/Date)

Initial only after you have had sufficient time to read and understand the information.

5. Self-Employed/Freelance Positions

Calendar Year	Graduates Employed who are Self- Employed or Working Freelance	Total Graduates Employed in the Field
2021	0	0
2020	0	0

(Student Initial/Date)_____/__

Initial only after you have had sufficient time to read and understand the information.

6. Institutional Employment

Calendar Year	Graduates Employed in the field who are Employed by the Institution, an Employer Owned by the Institution, or an Employer who Shares Ownership with the Institution.	Total Graduates Employed in the Field
2021	0	0
2020	0	0

(Student Initial/Date)_____

Initial only after you have had sufficient time

to read and understand the information.

7. License Examination Passage Rates (includes data for the two calendar years prior to reporting)



800.861.6400 www.myunion.edu

School Performance Fact Sheet

CALENDAR YEARS 2021 and 2020

** Not applicable. UI&U does not offer any programs that prepare for state registration or licensing exams. **

First Available Exam Date	Date Exam Results Announced	Total Graduates Employed in the Field	Number of Graduates in Calendar Year	Number of Graduates Taking Exam	Number Who Passed Exam	Number Who Failed Exam	Passage Rate
NA	NA	NA	NA	NA	NA	NA	NA

(Student Initial/Date)____/___ Initial only after you have had sufficient time to read and understand the information.

8. <u>Salary and Wage Information (Includes data for the two calendar years prior to reporting)</u> Annual Salary and Wages Reported for Graduates Employed in the Field

Calendar Year	Graduates Available for Employment	Graduates Employed in the Field	\$15,000.0 0 - \$20,000.0 0	0 -	\$25,0001.0 0 - \$30,000.00	0 -	No Salary Information Reported
2021	0	0	0	0	0	0	0
2020	0	0	0	0	0	0	0

A list of sources used to substantiate salary disclosures is available from the School. Please ask your enrollment representative for this information.

(Student Initial/Date)/
Initial only after you have had sufficient time
to read and understand the information.

9. <u>Cost of Educational Program</u>: Estimated Total charges for the program for students completing ontime in **2021 and 2020 = \$72,200.00.** Additional charges may be incurred if the program is not completed on-time.

> (Student Initial/Date)____/ Initial only after you have had sufficient time to read and understand the information.

10. Federal Student Loan Debt



School Performance Fact Sheet CALENDAR YEARS 2021 and 2020

Calendar Year	Most recent three year cohort default rate, as reported by the United States Department of Education. ⁽¹⁾	The percentage of enrolled students in Fall 2021 & Fall 2020 receiving federal student loans to pay for this program. ⁽²⁾	The average amount of federal student loan debt of 2021 & 2020 graduates who took out federal student loans at this institution. ⁽²⁾	The percentage of graduates in 2021 & 2020 who took out federal student loans to pay for this program. (2)
2021	1.4% (FY2019)	100%	\$11,745 (2021) All Undergraduate	0%
2020	1.4% (FY2019)	0%	\$10,332 (2020) All Undergraduate	0%

- (1) The percentage of students who defaulted on their federal student loans is called the Cohort Default Rate (CDR). It shows the percentage of this school's students who were more than 270 days (9 months) behind on their federal student loans within three years of when the first payment was due. This is the most recent CDR reported by the U.S. Department of Education.
- (2) Calculation and data are derived from NCES-IPEDS as reported in the Student Financial Aid Component in the Fall 2020 and Fall 2021 collections, Group 1 (All Undergraduates).

(Student Initial/Date)____/____/ Initial only after you have had sufficient time

to read and understand the information.

This fact sheet is filed with the Bureau for Private Postsecondary Education. Regardless of any information you may have relating to completion rates, placement rates, starting salaries, or license exam passage rates, this fact sheet contains the information as calculated pursuant to state law.

Any questions a student may have regarding this fact sheet that have not been satisfactorily answered by the institution may be directed to the Bureau for Private Postsecondary Education at 1747 N. Market Blvd, Suite 225, Sacramento, CA 95834, <u>www.bppe.ca.gov</u>., toll-free telephone number 888-370-7589 or by fax (916) 263-1897.


STUDENT NAME - PRINT

STUDENT e-SIGNATURE

DATE

SCHOOL OFFICIAL e-SIGNATURE

DATE



Definitions

- "Number of Students Who Began the Program" means the number of students who began a program who were scheduled to complete the program within 100% of the published program length within the reporting calendar year and excludes all students who cancelled during the cancellation period.
- "Students Available for Graduation" is the number of students who began the program minus the number of students who have died, been incarcerated, or been called to active military duty.
- "Number of On-time Graduates" is the number of students who completed the program within 100% of the published program length within the reporting calendar year.
- "On-time Completion Rate" is the number of on-time graduates divided by the number of students available for graduation.
- "150% Graduates" is the number of students who completed the program within 150% of the program length (includes on-time graduates).
- "150% Completion Rate" is the number of students who completed the program in the reported calendar year within 150% of the published program length, including on-time graduates, divided by the number of students available for graduation.
- "Graduates Available for Employment" means the number of graduates minus the number of graduates unavailable for employment.
- "Graduates Unavailable for Employment" means the graduates who, after graduation, die, become incarcerated, are called to active military duty, are international students that leave the United States or do not have a visa allowing employment in the United States, or are continuing their education in an accredited or bureau-approved postsecondary institution.
- "Graduates Employed in the Field" means graduates who beginning within six months after a student completes the applicable educational program are gainfully employed, whose employment has been reported, and for whom the institution has documented verification of employment. For occupations for which the state requires passing an examination, the six months period begins after the



announcement of the examination results for the first examination available after a student completes an applicable educational program.

- "Placement Rate Employed in the Field" is calculated by dividing the number of graduates gainfully employed in the field by the number of graduates available for employment.
- "Number of Graduates Taking Exam" is the number of graduates who took the first available exam in the reported calendar year.
- "First Available Exam Date" is the date for the first available exam after a student completed a program.
- "Passage Rate" is calculated by dividing the number of graduates who passed the exam by the number of graduates who took the reported licensing exam.
- "Number Who Passed First Available Exam" is the number of graduates who took and passed the first available licensing exam after completing the program.
- "Salary" is as reported by graduate or graduate's employer.
- "No Salary Information Reported" is the number of graduates for whom, after making reasonable attempts, the school was not able to obtain salary information.



SEPARATE STATEMENT: STUDENT'S RIGHT TO WITHDRAW/CANCEL

Withdrawal and Tuition Refund Policy - A withdrawal is considered to be a complete withdrawal from the university. The date of withdrawal is the earlier of:

- The date the student notifies the university; or
- The ending date of the previous term if the student fails to register for a new term/session; or
- The date the student specifies as the date of withdrawal if this date is after the date of notification.

The withdrawal can be written or verbal and sent directly to either the student's program office or communicated directly to the Registrar's Office. When a student withdraws from the university prior to the end of a term/session all incomplete courses for which the student is currently registered at the time of withdrawal will be recorded as W (withdrawn) on the student's transcript. If the withdrawal is effective at the end of the term/session, the grade as supplied by the evaluating faculty for each course will be posted to the student's transcript. A student who fails to notify Union Institute & University of withdrawal from the program is financially responsible for all tuition and fees charged for the complete term/session. Tuition is not prorated for coursework with earned academic credit. Refunds are determined by the effective date of a withdrawal. Tuition is adjusted when students withdraw completely from the program. The amount of the refund, if applicable, will be determined by the effective date of the withdrawal per the Schedule of Refunds. To view the appropriate refund and registration policies see this web page: https://myunion.edu/current-students/financial-resources/



Sacramento, CA 95834

800.861.6400 www.myunion.edu

School Performance Fact Sheet

CALENDAR YEARS 2021 and 2020

Credential/Program Level:	Bachelor of Science with a major in Social Work
Degree:	Bachelor of Science
Major:	Social Work
CIP Code:	44.0701
Credits Required:	120
Program Length:	160 Weeks

1. On-Time Completion Rates (Graduation Rates): Includes data for the two calendar years prior to reporting.

Calendar Year	Number of Students Who Began Program	Students Available for Graduation	Number of On-Time Graduates	On-Time Completion Rate
2021	1	1	1	100%
2020	1	1	1	100%

(Student Initial/Date)_____/____

Initial only after you have had sufficient time

to read and understand the information.

2. Job Placement Rates (Includes data for the two calendar years prior to reporting)

Calendar Year	Number of Students Who Began Program	Number of Graduates	Graduates Available for Employment	Graduates Employed in the Field	Placement Rate % Employed in the Field
2021	1	1	1	0	0
2020	1	1	1	0	0

You may obtain from the institution a list of the employment positions determined to be in the field for which a Student received education and training. Please ask your enrollment representative for this information.

(Student Initial/Date)_____/

Initial only after you have had sufficient time

to read and understand the information.

3. <u>Gainfully Employed Categories (Includes data for the two calendar years prior to reporting)</u> Part-Time vs. Full-Time Employment

Calendar Year	Graduates Employed in the Field 20-29 Hours Per Week	Graduates Employed in the Field at Least 30 Hours Per Week	Total Graduates Employed in the Field	
2021	0	0	0	
2020	0	0	0	

(Student Initial/Date)____

Initial only after you have had sufficient time to read and understand the information.



4. Single Position vs. Concurrent Aggregated Position

Calendar Year	Graduates Employed in the Field in a Single Position	Graduates Employed in the Field in Concurrent Aggregated Positions	Total Graduates Employed in the Field
2021	0	0	0
2020	0	0	0

(Student Initial/Date)

Initial only after you have had sufficient time to read and understand the information.

5. Self-Employed/Freelance Positions

Calendar Year	Graduates Employed who are Self- Employed or Working Freelance	Total Graduates Employed in the Field
2021	0	0
2020	0	0

(Student Initial/Date)_____/__

Initial only after you have had sufficient time to read and understand the information.

6. Institutional Employment

Calendar Year	Graduates Employed in the field who are Employed by the Institution, an Employer Owned by the Institution, or an Employer who Shares Ownership with the Institution.	Total Graduates Employed in the Field
2021	0	0
2020	0	0

(Student Initial/Date)_____

Initial only after you have had sufficient time

to read and understand the information.

7. License Examination Passage Rates (includes data for the two calendar years prior to reporting)



800.861.6400 www.myunion.edu

School Performance Fact Sheet

CALENDAR YEARS 2021 and 2020

** Not applicable. UI&U does not offer any programs that prepare for state registration or licensing exams. **

First Available Exam Date	Date Exam Results Announced	Total Graduates Employed in the Field	Number of Graduates in Calendar Year	Number of Graduates Taking Exam	Number Who Passed Exam	Number Who Failed Exam	Passage Rate
NA	NA	NA	NA	NA	NA	NA	NA

(Student Initial/Date)____/___ Initial only after you have had sufficient time to read and understand the information.

8. <u>Salary and Wage Information (Includes data for the two calendar years prior to reporting)</u> Annual Salary and Wages Reported for Graduates Employed in the Field

Calendar Year	Graduates Available for Employment	Graduates Employed in the Field	\$15,000.0 0 - \$20,000.0 0	0 -	\$25,0001.0 0 - \$30,000.00	0 -	No Salary Information Reported
2021	1	0	0	0	0	0	0
2020	1	0	0	0	0	0	0

A list of sources used to substantiate salary disclosures is available from the School. Please ask your enrollment representative for this information.

(Student Initial/Date)/
Initial only after you have had sufficient time
to read and understand the information.

9. <u>Cost of Educational Program</u>: Estimated Total charges for the program for students completing ontime in **2021 and 2020 = \$72,200.00.** Additional charges may be incurred if the program is not completed on-time.

> (Student Initial/Date)____/ Initial only after you have had sufficient time to read and understand the information.

10. Federal Student Loan Debt



School Performance Fact Sheet

CALENDAR YEARS 2021 and 2020

Calendar Year	Most recent three year cohort default rate, as reported by the United States Department of Education. ⁽¹⁾	The percentage of enrolled students in Fall 2021 & Fall 2020 receiving federal student loans to pay for this program. ⁽²⁾	The average amount of federal student loan debt of 2021 & 2020 graduates who took out federal student loans at this institution. ⁽²⁾	The percentage of graduates in 2021 & 2020 who took out federal student loans to pay for this program. (2)
2021	1.4% (FY2019)	100%	\$11,745 (2021) All Undergraduate	100%
2020	1.4% (FY2019)	0%	\$10,332 (2020) All Undergraduate	0%

- (1) The percentage of students who defaulted on their federal student loans is called the Cohort Default Rate (CDR). It shows the percentage of this school's students who were more than 270 days (9 months) behind on their federal student loans within three years of when the first payment was due. This is the most recent CDR reported by the U.S. Department of Education.
- (2) Calculation and data are derived from NCES-IPEDS as reported in the Student Financial Aid Component in the Fall 2020 and Fall 2021 collections, Group 1 (All Undergraduates).

(Student Initial/Date)____/___ Initial only after you have had sufficient time

to read and understand the information.

This fact sheet is filed with the Bureau for Private Postsecondary Education. Regardless of any information you may have relating to completion rates, placement rates, starting salaries, or license exam passage rates, this fact sheet contains the information as calculated pursuant to state law.

Any questions a student may have regarding this fact sheet that have not been satisfactorily answered by the institution may be directed to the Bureau for Private Postsecondary Education at 1747 N. Market Blvd, Suite 225, Sacramento, CA 95834, <u>www.bppe.ca.gov</u>., toll-free telephone number 888-370-7589 or by fax (916) 263-1897.


STUDENT NAME - PRINT

STUDENT e-SIGNATURE

DATE

SCHOOL OFFICIAL e-SIGNATURE

DATE



Definitions

- "Number of Students Who Began the Program" means the number of students who began a program who were scheduled to complete the program within 100% of the published program length within the reporting calendar year and excludes all students who cancelled during the cancellation period.
- "Students Available for Graduation" is the number of students who began the program minus the number of students who have died, been incarcerated, or been called to active military duty.
- "Number of On-time Graduates" is the number of students who completed the program within 100% of the published program length within the reporting calendar year.
- "On-time Completion Rate" is the number of on-time graduates divided by the number of students available for graduation.
- "150% Graduates" is the number of students who completed the program within 150% of the program length (includes on-time graduates).
- "150% Completion Rate" is the number of students who completed the program in the reported calendar year within 150% of the published program length, including on-time graduates, divided by the number of students available for graduation.
- "Graduates Available for Employment" means the number of graduates minus the number of graduates unavailable for employment.
- "Graduates Unavailable for Employment" means the graduates who, after graduation, die, become incarcerated, are called to active military duty, are international students that leave the United States or do not have a visa allowing employment in the United States, or are continuing their education in an accredited or bureau-approved postsecondary institution.
- "Graduates Employed in the Field" means graduates who beginning within six months after a student completes the applicable educational program are gainfully employed, whose employment has been reported, and for whom the institution has documented verification of employment. For occupations for which the state requires passing an examination, the six months period begins after the



announcement of the examination results for the first examination available after a student completes an applicable educational program.

- "Placement Rate Employed in the Field" is calculated by dividing the number of graduates gainfully employed in the field by the number of graduates available for employment.
- "Number of Graduates Taking Exam" is the number of graduates who took the first available exam in the reported calendar year.
- "First Available Exam Date" is the date for the first available exam after a student completed a program.
- "Passage Rate" is calculated by dividing the number of graduates who passed the exam by the number of graduates who took the reported licensing exam.
- "Number Who Passed First Available Exam" is the number of graduates who took and passed the first available licensing exam after completing the program.
- "Salary" is as reported by graduate or graduate's employer.
- "No Salary Information Reported" is the number of graduates for whom, after making reasonable attempts, the school was not able to obtain salary information.



SEPARATE STATEMENT: STUDENT'S RIGHT TO WITHDRAW/CANCEL

Withdrawal and Tuition Refund Policy - A withdrawal is considered to be a complete withdrawal from the university. The date of withdrawal is the earlier of:

- The date the student notifies the university; or
- The ending date of the previous term if the student fails to register for a new term/session; or
- The date the student specifies as the date of withdrawal if this date is after the date of notification.

The withdrawal can be written or verbal and sent directly to either the student's program office or communicated directly to the Registrar's Office. When a student withdraws from the university prior to the end of a term/session all incomplete courses for which the student is currently registered at the time of withdrawal will be recorded as W (withdrawn) on the student's transcript. If the withdrawal is effective at the end of the term/session, the grade as supplied by the evaluating faculty for each course will be posted to the student's transcript. A student who fails to notify Union Institute & University of withdrawal from the program is financially responsible for all tuition and fees charged for the complete term/session. Tuition is not prorated for coursework with earned academic credit. Refunds are determined by the effective date of a withdrawal. Tuition is adjusted when students withdraw completely from the program. The amount of the refund, if applicable, will be determined by the effective date of the withdrawal per the Schedule of Refunds. To view the appropriate refund and registration policies see this web page: https://myunion.edu/current-students/financial-resources/



School Performance Fact Sheet CALENDAR YEARS 2020 and 2021

Credential/Program Level:	Master of Education with major in Integrative Learning or Montessori Integrative Learning (TIES)
Degree:	MED
Major:	Education
CIP Code:	13.0101
Credits Required:	36
Program Length:	64 Weeks

NEW PROGRAM: This program is new. Therefore, the number of students who graduate, the number of students who are placed, or the starting salary you can earn after finishing the educational program are unknown at this time. Information regarding general salary and placement statistics may be available from government sources or from the institution, but is not equivalent to actual performance data. CEC 94910(e), 5 CCR 74112(b)

The date the program began:	The estimated date of availability for two full years of data:
1/1/2022	3/24/2025

Student's Initial's: _____ Date: _____

Initial only after you have had sufficient time to read and understand the information

1. On-Time Completion Rates (Graduation Rates): Includes data for the two calendar years prior to reporting.

Calendar Year	Number of Students Who Began Program	Students Available for Graduation	Number of On-Time Graduates	On-Time Completion Rate
2021	0	0	0	0%
2020	0		0	0%

(Student Initial/Date)_____/___

Initial only after you have had sufficient time to read and understand the information.

2. Job Placement Rates (Includes data for the two calendar years prior to reporting)

Calendar Year	Number of Students Who Began Program	Number of Graduates	Graduates Available for Employment	Graduates Employed in the Field	Placement Rate % Employed in the Field
2021	0	0	0	0	0
2020	0	0	0	0	0

You may obtain from the institution a list of the employment positions determined to be in the field for which a Student received education and training. Please ask your enrollment representative for this information.

(Student Initial/Date)_____/_____

Initial only after you have had sufficient time

to read and understand the information.

3. <u>Gainfully Employed Categories (Includes data for the two calendar years prior to reporting)</u> Part-Time vs. Full-Time Employment

Calendar Year	Graduates Employed in the Field 20-29 Hours Per Week	Graduates Employed in the Field at Least 30 Hours Per Week	Total Graduates Employed in the Field
2021	0	0	0
2020	0	0	0

(Student Initial/Date)_____/_

Initial only after you have had sufficient time to read and understand the information.

to read and understand the information.

4. Single Position vs. Concurrent Aggregated Position

Calendar Year	Graduates Employed in the Field in a Single Position	Graduates Employed in the Field in Concurrent Aggregated Positions	Total Graduates Employed in the Field
2021	0	0	0
2020	0	0	0

(Student Initial/Date)____/

Initial only after you have had sufficient time to read and understand the information.

5. Self-Employed/Freelance Positions

Calendar Year	Graduates Employed who are Self- Employed or Working Freelance	Total Graduates Employed in the Field
2021	0	0
2020	0	0

(Student Initial/Date)_____/____

Initial only after you have had sufficient time to read and understand the information.

6. Institutional Employment

Calendar Year	Graduates Employed in the field who are Employed by the Institution, an Employer Owned by the Institution, or an Employer who Shares Ownership with the Institution.	Total Graduates Employed in the Field
2021	0	0
2020	0	0

(Student Initial/Date)____/____ Initial only after you have had sufficient time

to read and understand the information.

7. License Examination Passage Rates (includes data for the two calendar years prior to reporting)

** Not applicable. UI&U does not offer any programs that prepare for state registration or licensing exams. **

First Available Exam Date	Date Exam Results Announced	Total Graduates Employed in the Field	Number of Graduates in Calendar Year	Number of Graduates Taking Exam	Number Who Passed Exam	Number Who Failed Exam	Passage Rate
NA	NA	NA	NA	NA	NA	NA	NA

(Student Initial/Date)____/____ Initial only after you have had sufficient time

to read and understand the information.

8. <u>Salary and Wage Information (Includes data for the two calendar years prior to reporting)</u> Annual Salary and Wages Reported for Graduates Employed in the Field

Calendar Year	Graduates Available for Employment	Graduates Employed in the Field	\$15,000.00 - \$20,000.00	\$20,0001.0 0 - \$25,000.00	\$25,0001.0 0 - \$30,000.00	\$30,0001.0 0 - \$35,000.00	No Salary Information Reported
2021	0	0	0	0	0	0	0
2020	0	0	0	0	0	0	0

A list of sources used to substantiate salary disclosures is available from the School. Please ask your enrollment representative for this information.

(Student Initial/Date)____/____ Initial only after you have had sufficient time to read and understand the information.

9. <u>Cost of Educational Program</u>: Estimated Total charges for the program for students completing ontime in **2021 and 2020 = .** Additional charges may be incurred if the program is not completed on-time.

> (Student Initial/Date)____/____ Initial only after you have had sufficient time to read and understand the information.

10. Federal Student Loan Debt

Calendar Year	Most recent three year cohort default rate, as reported by the United States Department of Education. ⁽¹⁾	The percentage of enrolled students in Fall 2021 & Fall 2020 receiving federal student loans to pay for this program. ⁽²⁾	The average amount of federal student loan debt of 2021 & 2020 graduates who took out federal student loans at this institution. ⁽²⁾	The percentage of graduates in 2021 & 2020 who took out federal student loans to pay for this program. (2)
2021	1.4% (FY2019)	0%	\$11,745 (2021) All Undergraduate	0%
2020	1.4% (FY2019)	0%	\$10,332 (2020) All Undergraduate	0%

- (1) The percentage of students who defaulted on their federal student loans is called the Cohort Default Rate (CDR). It shows the percentage of this school's students who were more than 270 days (9 months) behind on their federal student loans within three years of when the first payment was due. This is the most recent CDR reported by the U.S. Department of Education.
- (2) Calculation and data are derived from NCES-IPEDS as reported in the Student Financial Aid Component in the Fall 2020 and Fall 2021 collections, Group 1 (All Undergraduates).

This fact sheet is filed with the Bureau for Private Postsecondary Education. Regardless of any information you may have relating to completion rates, placement rates, starting salaries, or license exam passage rates, this fact sheet contains the information as calculated pursuant to state law.

Any questions a student may have regarding this fact sheet that have not been satisfactorily answered by the institution may be directed to the Bureau for Private Postsecondary Education at 1747 N. Market Blvd, Suite 225, Sacramento, CA 95834, <u>www.bppe.ca.gov</u>., toll-free telephone number 888-370-7589 or by fax (916) 263-1897.

STUDENT NAME - PRINT

STUDENT e-SIGNATURE

DATE

SCHOOL OFFICIAL e-SIGNATURE

DATE

Definitions

- "Number of Students Who Began the Program" means the number of students who began a program who were scheduled to complete the program within 100% of the published program length within the reporting calendar year and excludes all students who cancelled during the cancellation period.
- "Students Available for Graduation" is the number of students who began the program minus the number of students who have died, been incarcerated, or been called to active military duty.
- "Number of On-time Graduates" is the number of students who completed the program within 100% of the published program length within the reporting calendar year.
- "On-time Completion Rate" is the number of on-time graduates divided by the number of students available for graduation.
- "150% Graduates" is the number of students who completed the program within 150% of the program length (includes on-time graduates).
- "150% Completion Rate" is the number of students who completed the program in the reported calendar year within 150% of the published program length, including on-time graduates, divided by the number of students available for graduation.
- "Graduates Available for Employment" means the number of graduates minus the number of graduates unavailable for employment.
- "Graduates Unavailable for Employment" means the graduates who, after graduation, die, become incarcerated, are called to active military duty, are international students that leave the United States or do not have a visa allowing employment in the United States, or are continuing their education in an accredited or bureau-approved postsecondary institution.
- "Graduates Employed in the Field" means graduates who beginning within six months after a student completes the applicable educational program are gainfully employed, whose employment has been reported, and for whom the institution has documented verification of employment. For occupations for which the state requires passing an examination, the six months period begins after the announcement of the examination results for the first examination available after a student completes an applicable educational program.
- "Placement Rate Employed in the Field" is calculated by dividing the number of graduates gainfully employed in the field by the number of graduates available for employment.

- "Number of Graduates Taking Exam" is the number of graduates who took the first available exam in the reported calendar year.
- "First Available Exam Date" is the date for the first available exam after a student completed a program.
- "Passage Rate" is calculated by dividing the number of graduates who passed the exam by the number of graduates who took the reported licensing exam.
- "Number Who Passed First Available Exam" is the number of graduates who took and passed the first available licensing exam after completing the program.
- "Salary" is as reported by graduate or graduate's employer.
- "No Salary Information Reported" is the number of graduates for whom, after making reasonable attempts, the school was not able to obtain salary information.

SEPARATE STATEMENT: STUDENT'S RIGHT TO WITHDRAW/CANCEL

Withdrawal and Tuition Refund Policy - A withdrawal is considered to be a complete withdrawal from the university. The date of withdrawal is the earlier of:

- The date the student notifies the university; or
- The ending date of the previous term if the student fails to register for a new term/session; or

• The date the student specifies as the date of withdrawal if this date is after the date of notification. The withdrawal can be written or verbal and sent directly to either the student's program office or communicated directly to the Registrar's Office. When a student withdraws from the university prior to the end of a term/session all incomplete courses for which the student is currently registered at the time of withdrawal will be recorded as W (withdrawn) on the student's transcript. If the withdrawal is effective at the end of the term/session, the grade as supplied by the evaluating faculty for each course will be posted to the student's transcript. A student who fails to notify Union Institute & University of withdrawal from the program is financially responsible for all tuition and fees charged for the complete term/session. Tuition is not prorated for coursework with earned academic credit. Refunds are determined by the effective date of a withdrawal. Tuition is adjusted when students withdraw completely from the program. The amount of the refund, if applicable, will be determined by the effective date of the withdrawal per the Schedule of Refunds. To view the appropriate refund and registration policies see this web page: <u>https://myunion.edu/current-</u> students/financial-resources/

Student Signature

Employee Signature:

Date

Date